The Disaster Center is dedicated to the idea that disaster mitigation is cost effective and individuals pursuing their own interest are the greatest potential force for disaster reduction.

Please consider making a small donation to the Disaster Center



When disaster mitigation is cost effective, we are on the road to bringing disasters to an end.



# **FEMA**

# **Daily Operations Briefing**

Thursday, February 25, 2016

8:30 a.m. EST

# Significant Activity: February 24-25



**Significant Events:** Severe Weather – Southeast to Mid-Atlantic

#### **Significant Weather:**

- Snow Great Lakes & Ohio Valley
- Heavy snow Central Appalachians & Lower Great Lakes
- Rain/snow Tennessee/Ohio valleys to Mid-Atlantic & Northeast
- Rain/thunderstorms New England
- Red Flag Warnings: None
- Critical/Elevated Fire Weather Areas: None
- Space Weather: None observed past 24 hours; none expected next 24 hours

Tropical Activity: No activity affecting U.S. territories

Earthquake Activity: No significant activity

**Declaration Activity:** No activity

### Severe Weather Outbreak: Feb 23-24, 2016



#### Summary:

 The threat of severe thunderstorms ended early this morning. Damage assessments are ongoing

#### Impacts:

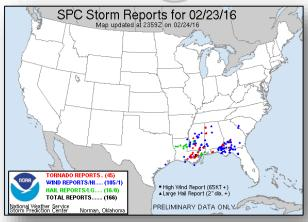
- 64 preliminary tornadoes reported: LA (17); MS (10); AL (8), FL (10), GA (3), NC (7), VA (9)
- Downed trees and power lines reported across the affected areas
- Fatalities/Injuries: 9 MS (1), LA (3), SC (1) and VA (4) unconfirmed / unknown injuries

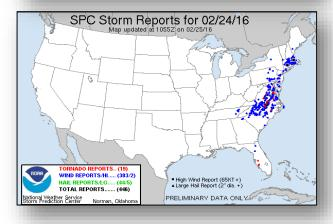
#### Louisiana:

- Damage: Assumption & St. James Parish reported greatest amount of damage Mississippi:
- NWS confirms preliminary EF-2 tornado occurred on Tuesday (Feb 23) in Lamar County Florida:
- Escambia County: three apartment buildings damaged (additional evacuations due to gas leak) and an industrial building collapsed in Pensacola (pop 53,068)

#### Virginia:

- State EOC at Partial Activation; Governor declared State of Emergency
- Preliminary tornado report for Waverly (pop. 2K) in Sussex County indicates buildings sustained heavy damage
- · Unconfirmed tornadoes in Appomattox, Fluvanna, Sussex, and Mecklenburg Counties
- 100 homes damaged statewide; 25-50 homes destroyed/not safe
- · Rail: Damage to Norfolk Southern track; Amtrak canceled and track out of service





### Severe Weather Outbreak: Feb 23-24, 2016



#### **State and Federal Response:**

#### Region VI

- RRCC is not activated; RWC Enhanced Watch (Daytime Only)
- LA: State of Emergency Declared for 7 Parishes; GOHSEP is monitoring
- 1 shelter open with 22 occupants (ARC as of 7:00 am)

#### **Region IV**

- RRCC is not activated: RWC is at Enhanced Watch (24/7)
- LNO is deployed MS
- States of Emergency Declared: AL & MS
- FL is at normal operations with Enhanced Staffing; State of Emergency is in effect for 2 counties
- MS EOC at Partially Activated
- AL, NC & GA returned to normal operations
- 1 shelter open with no occupants (ARC as of 7:00 am)

#### **FEMA Region III**

- · RRCC is not activated: RWC is at Watch Steady State
- LNO deployed to VA
- VA State EOC at Partial Activation; Governor declared State of Emergency
  - National Guard on alert for assistance
- PA: media reports possible tornadoes in Bradford, Lancaster & Perry counties
- 2 shelters open with 2 occupants (ARC as of 7:00 am)

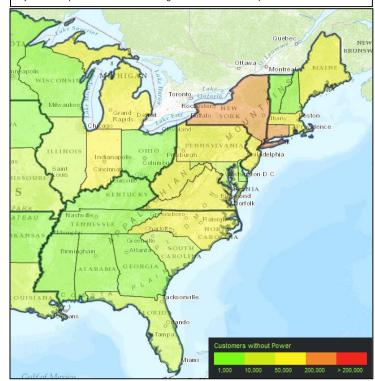
#### **FEMA HQ**

- NRCC is not activated; NWC is at Watch/Steady State
- No requests for FEMA assistance

#### **Customer Power Outages\***

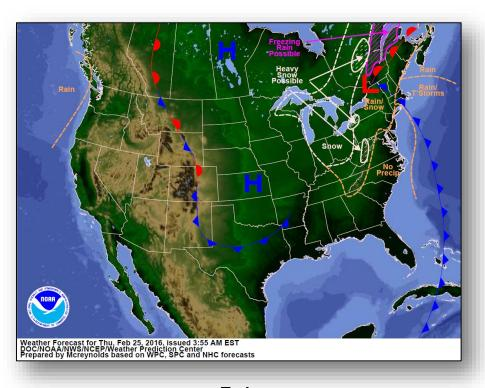
166,000 across affected regions; restoration is ongoing

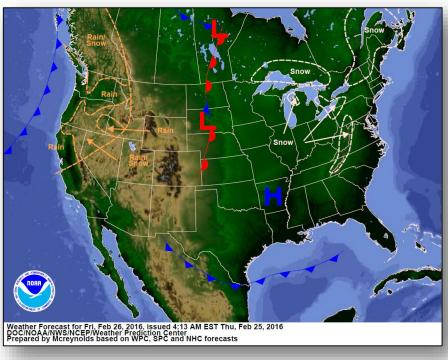
\*Note: Customer outage data is provided by the Department of Energy's EAGLE-I system. Comprehensive National coverage of all electrical service providers is not available



### National Weather Forecast



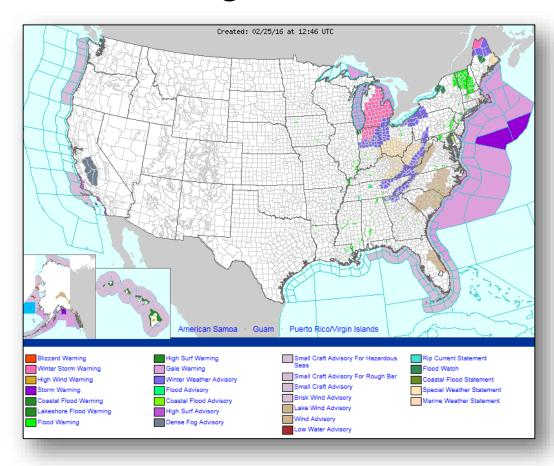




*Today Tomorrow* 

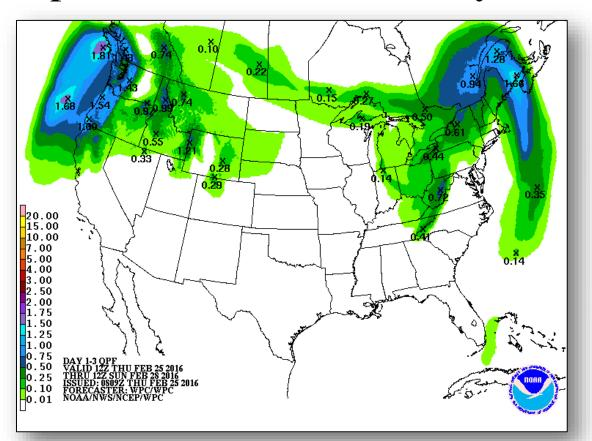
### Active Watches/Warnings

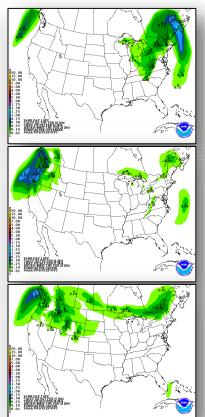




## Precipitation Forecast, 1-3 Day







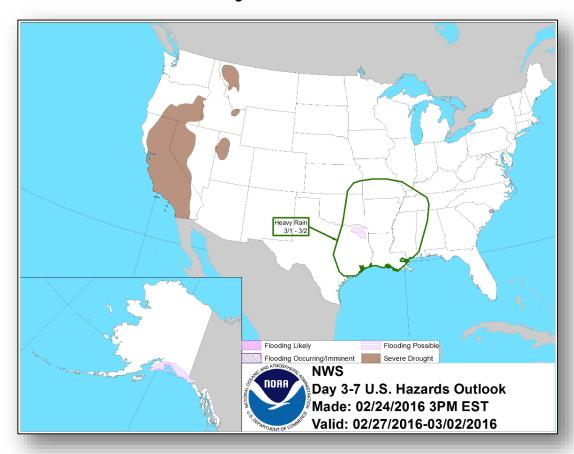
Day 1

Day 2

Day 3

## Hazard Outlook February 27 - March 2




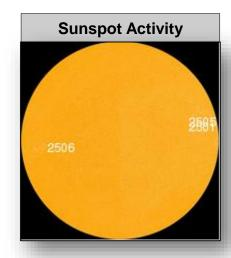


## Space Weather



	Past 24 Hours	Current	Next 24 Hours
Space Weather Activity	None	None	None
Geomagnetic Storms	None	None	None
Solar Radiation Storms	None	None	None
Radio Blackouts	None	None	None





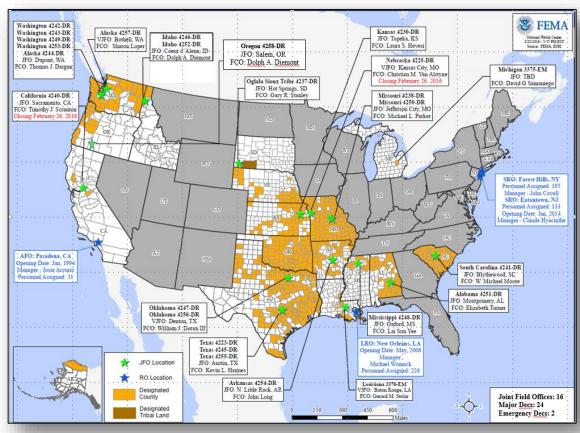
## Disaster Requests & Declarations



Declaration Requests in Process	Requests APPROVED (since last report)	Requests DENIED (since last report)	
8	Date Requested	0	0
DC – DR Snowstorm	January 29, 2016		
NJ – DR Severe Winter Storms, Snowstorm	February 11, 2016		
GA – DR Severe Thunderstorms, Flash Flooding, Flooding	February 10, 2016		
NM – DR Severe Winter Storm and Snowstorm	February 16, 2016		
DE – DR Severe Winter Storm and Flooding	February 18, 2016		
PA – DR Severe Winter Storm and Snowstorm	February 19, 2016		
MD – DR Severe Winter Storm and Snowstorm	February 19, 2016		
VA – DR Severe Winter Storm and Snowstorm	February 19, 2016		

### Open Field Offices as of February 25





### Joint Preliminary Damage Assessments



Region	State / Location	Event	IA/PA	Number of Counties  Requested Complete		Start – End
	WV	Severe Winter Storm/Snowstorm January 22-23, 2016	PA	33	0	2/17 – TBD
III	PA	Severe Winter Storm/Snowstorm January 22-23, 2016	PA	31	0	2/23 – TBD
IV	FL	Severe Storms & Tornadoes February 23-24, 2016	IA	2	0	2/26 – TBD

### FEMA Readiness – Deployable Teams /Assets



Deployable Teams/Assets													
Resource	Status	Total	FMC Available		•				Partially Available	Not Available	Detailed, Deployed, Activated	Comments	Rating Criterion
FCO		33	16	48%	0	1	16	Only 2 Type 1 FCOs available	OFDC Readiness: <u>FCO Green Yellow Red</u> Type 1 3+ 2 1 Type 2 4+ 3 2				
FDRC		8	3	38%	0	0	5		Type 3 4 3 2  FDRC 3 2 1				
US&R		27	27	100%	0	0	0		Green = Available/FMC Yellow = Available/PMC Red = Out-of-Service Blue = Assigned/Deployed				
National IMAT		3	3	100%	0	0	0		Green: 3 avail     Yellow: 1-2 avail     Red: 0 avail (Individual N-IMAT red if 50% of Section Chiefs and/or Team Leader is unavailable for deployment.)				
Regional IMAT		13	7	50%	0	0	7*	Deployed: RIV (Team 1) Deployed to AL RV (Team 1) Deployed to MI RVI (Team 1) Deployed to MR; (Team 2) Deployed to TX RVII Deployed to MO RIX (Team 2) Deployed to OR RX Deployed to WA  *Deployed but Available to re-deploy: RII (Deployed in place for Regional Relocation Taskforce)	Green: 7 or more avail Yellow: 4 - 6 teams available Red: > 8 teams deployed/unavailable R-IMAT also red if TL Ops/Log Chief is unavailable & has no qualified replacement				
MERS Teams		18	17	94%	0	0	1	Deployed: Bothell (deployed to OR)	Green = >66% available     Yellow = 33% to 66% available     Red = <33% available				

### FEMA Readiness – National/Regional Teams



National/Regional Teams											
Resource	Status	Total	FMC Available				Status	Comments	Rating Criterion		
NWC		5	5	100%	0	0	Not Activated		• Green = FMC		
NRCC		2	344	89%	0	44	Not Activated		• Yellow = PMC • Red = NMC		
HLT		1	N/A	N/A	0	0	Not Activated				
DEST							Not Activated				
RRCCs		10	10	100%	0	0	Not Activated				
RWCs/MOCs		10	10	100%	0	0	Not Activated	Severe Weather: Region III – LNO deployed to VA Region IV RWC Enhanced Watch – LNO deployed to MS Region VI RWC Enhanced Watch (dayshift only)			



FEMA's mission is to support our citizens and first responders to ensure that as a nation we work together to build, sustain, and improve our capability to prepare for, protect against, respond to, recover from, and mitigate all hazards.