The Disaster Center is dedicated to the idea that disaster mitigation is cost effective and individuals pursuing their own interest are the greatest potential force for disaster reduction.

Please consider making a small donation to the Disaster Center



When disaster mitigation is cost effective, we are on the road to bringing disasters to an end.



FEMA

Daily Operations Briefing

Monday, January 18, 2016

8:30 a.m. EST

Significant Activity: Jan 17-18



Significant Events: None

Significant Weather:


- Below normal temperatures Northern Plains to Great Lakes and Eastern U.S.
- Lake-effect snow Great Lakes, PA and NY
- Heavy precipitation Pacific Northwest & Northern California
- Red Flag Warnings / Elevated Fire Weather conditions: None
- Space Weather Storms: Past 24: no space storms observed; Next 24 hours: no storms predicted

Declaration Activity:

- Major Disaster Declaration FEMA-4249-DR approved for Washington
- Emergency Declaration FEMA-3375-EM approved for Michigan
- Expedited Major Disaster Declaration for Michigan denied
- Missouri Request for Major Disaster Declaration
- Amendment No. 1 to FEMA-4248-DR-MS

2 Day Tropical Outlook – South Pacific (Final)



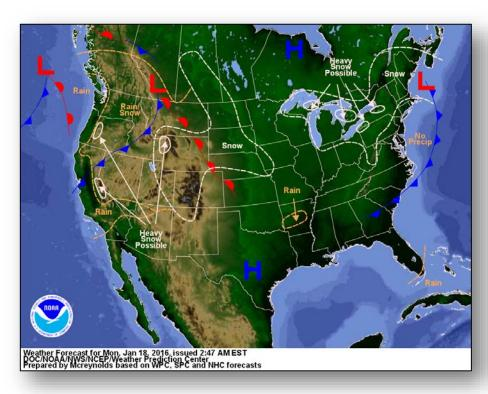


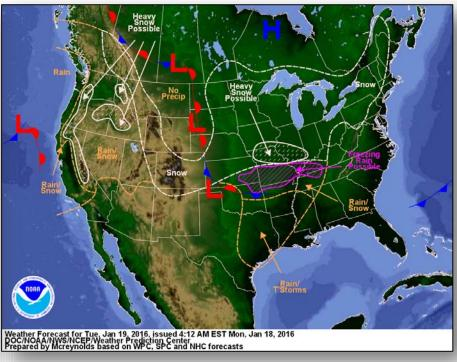
Tropical Cyclone 07P (Victor) Warning #8 (As of 4:00 a.m. EST)

- Located 450 miles SE of Pago Pago, American Samoa
- Moving S at 10 MPH
- Maximum sustained winds of 85 MPH Category 1
- No request for FEMA assistance

National Weather Forecast



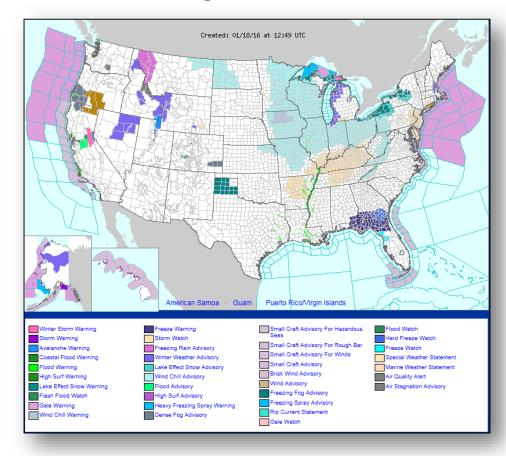




Today Tomorrow

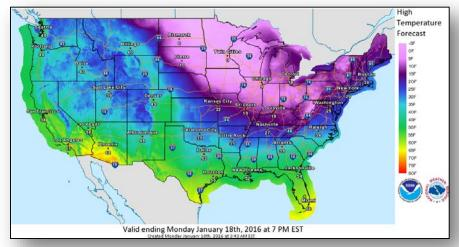
Active Watches/Warnings

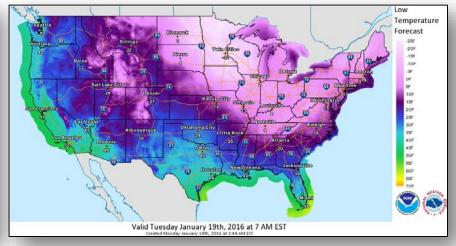




National Temperature





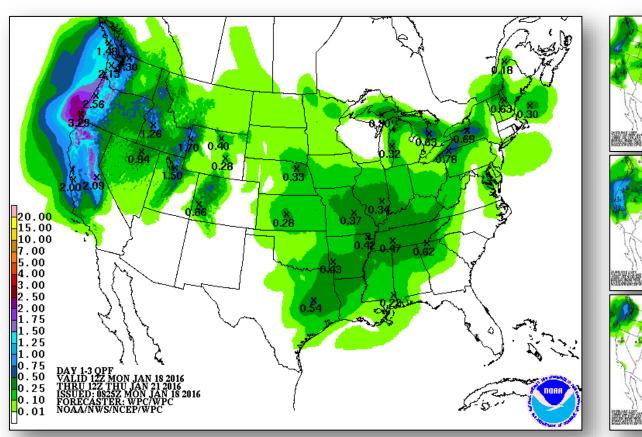


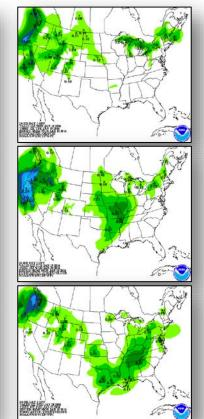
High Temperatures

Low Temperatures

Precipitation Forecast, 1-3 Day







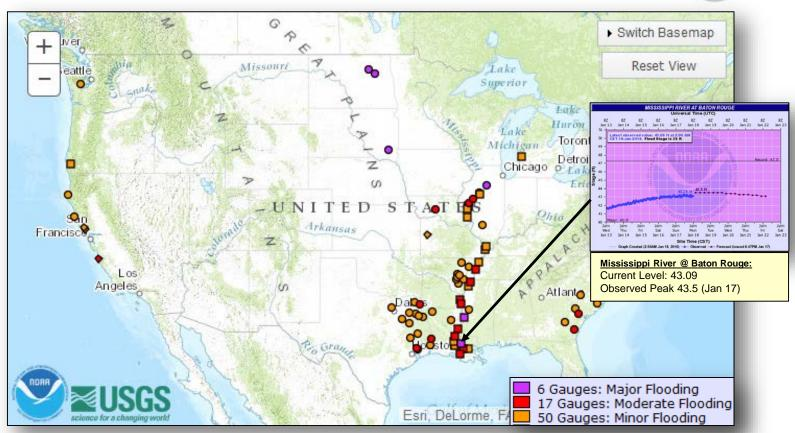
Day 1

Day 2

Day 3

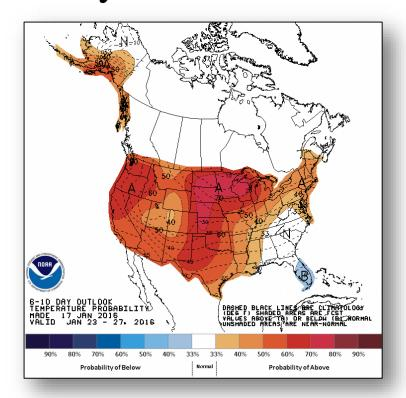
River Flooding

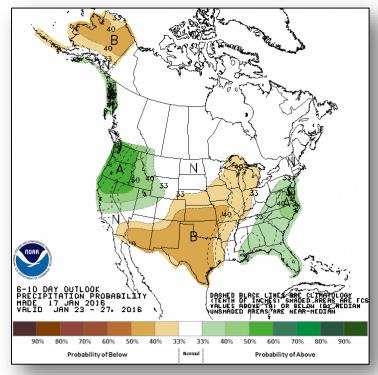




6-10 Day Outlooks








Temperature Probability

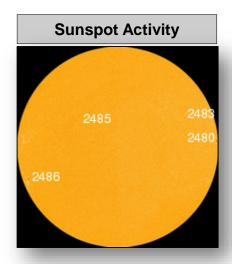
Precipitation Probability

Space Weather



	Past 24 Hours	Current	Next 24 Hours
Space Weather Activity	None	None	None
Geomagnetic Storms	None	None	None
Solar Radiation Storms	None	None	None
Radio Blackouts	None	None	None





Disaster Requests & Declarations



Declaration Requests in Process	Requests APPROVED (since last report)	Requests DENIED (since last report)	
3	Date Requested	2	1
LA – EM Severe Storms and Flooding	January 8, 2016		
AL – DR Severe Storms, Tornadoes, Straight-line Winds, and Flooding	January 13, 2016		
WA – DR Severe Winter Storms, Straight-line Winds, Landslides, Mudslides, and Flooding	January 8, 2016	Approved January 15, 2016	
MO – DR Severe Storms, Tornadoes, Straight-line Winds and Flooding	January 15, 2016		
MI – EM Contamination and damage to public water system	January 14, 2016	Approved January 16, 2016	
MI – DR (Expedited) Contamination and damage to public water system	January 14, 2016		Denied January 16, 2016

Major Disaster Declaration – WA



January 15, 2016

- President approved Major Disaster Declaration, FEMA-4249-DR, for the State of Washington
- For Severe Winter Storms, Straight-line Winds, Landslides, Mudslides, and Flooding
- During the period of November 12-21, 2015
- Provides Public Assistance for 16 counties and Hazard Mitigation statewide
- FCO is Thomas J. Dargan



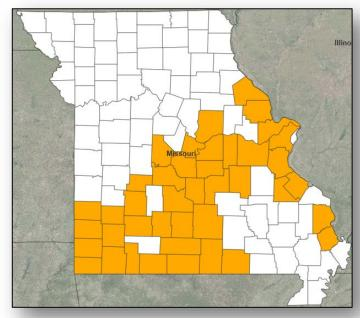
PA Requested Counties

Major Disaster Declaration Request – MO



January 15, 2016

- Governor requested a Major Disaster Declaration for the State of Missouri
- For Severe Storms, Tornadoes, Straight-line Winds and Flooding
- During the period of December 23, 2015 to January 9, 2016
- Requesting:
 - Individual Assistance for 41 counties and Hazard Mitigation statewide
 - Direct Federal Assistance for emergency protective measures and debris removal, which were authorized under Emergency Declaration FEMA-3374-EM-MO



IA Requested Counties

Emergency Declaration – MI

January 16, 2016

- President approved Emergency Declaration FEMA-3375-EM for the State of Michigan
- For contaminated water from April 25, 2014 and continuing
- Specifically Provides:
 - Provides emergency protective measures (Category B) limited to direct federal assistance under the Public Assistance program at 75% federal funding
 - Water, water filters, water filter cartridges, water test kits and other necessary related items for a period of no more than 90 days for Genesee County
- FCO is David G. Samaniego





PA Requested Counties

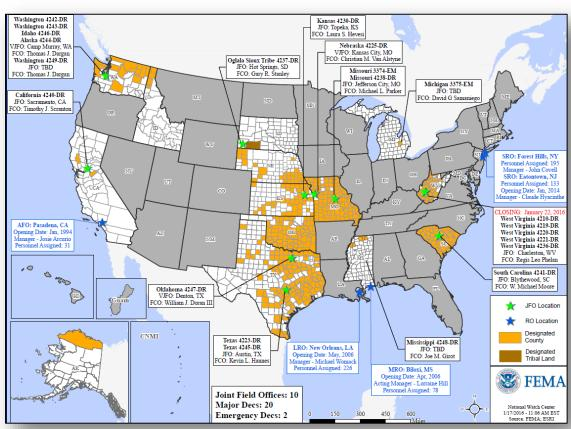
Disaster Amendments



Amendment	Effective Date	Action
Amendment No. 1 FEMA-4248-DR-MS	January 15, 2016	Adds 3 counties for Public Assistance

Open Field Offices as of January 18





Joint Preliminary Damage Assessments



Region	State / Location	Event	IA/PA	Number of	Start – End	
				Requested	Complete	
IV	AL	Severe Weather & Flooding December 23, 2015 – continuing	PA	47	42	1/7 – TBD
IV	GA	Severe Weather & Flooding December 23, 2015 – continuing	PA	11	0	1/20 - TBD
	TX	Severe Storms December 26, 2015 – continuing	PA	22	7	12/30 – TBD
	AR	Severe Storms & Flooding	IA	20	8	1/11 – TBD
VI		December 26, 2015 – continuing	PA	42	22	1/6 – TBD
	ОК	Severe Winter Storms		9	0	1/19 – TBD
	UK	December 26, 2015 – continuing	PA	41	26	1/5 –TBD
VII	МО	Flooding & Flash Flooding December 22, 2015 - continuing		38	16 (+16)	1/13 – TBD
	ID	Winter Storms December 16 – 27	PA	3	3 (+3)	1/14 – 1/15
X	OR	Storm and Flooding December 7-23, 2015	PA	13	0	1/11 – TBD
	WA	Wind Storms, Landslides, Mudslide, Flooding December 1-14, 2015	PA	23	23 (+23)	1/11 – 1/15

FEMA Readiness – Deployable Teams /Assets



Deployable Teams/Assets											
Resource	Status	Total	FMC Available		Partially Available	, I Deniova		Comments	Rating Criterion		
FCO		39	21	54%	0	3	15	Only 2 Type1 FCOs are available	OFDC Readiness: FCO Green Yellow Red Type 1 3+ 2 1 Type 2 4+ 3 2		
FDRC		8	3	38%	0	0	5		Type 3 4 3 2 FDRC 3 2 1		
US&R		28	27	96%	0	1	0	NM-TF1 (Red) - Personnel shortages	Green = Available/FMC Yellow = Available/PMC Red = Out-of-Service Blue = Assigned/Deployed		
National IMAT		3	3	100%	0	0	0		Green: 3 avail Yellow: 1-2 avail Red: 0 avail (Individual N-IMAT red if 50% of Section Chiefs and/or Team Leader is unavailable for deployment.)		
Regional IMAT		13	4	31%	0	0	9	Deployed: RIV (Team 2) Deployed to MS RV (Team 1) Deployed to MI RVI (Team 1) Deployed to LA RVI (Team 2) Deployed to TX RVII Deployed to MO RIX (Team 2) Deployed to CA RX Deployed to WA Available to re-deploy, as needed: RVIII Deployed to OST, SD RIX (Team 1) Deployed to CA	Green: 7 or more avail Yellow: 4 - 6 teams available Red: > 8 teams deployed/unavailable R-IMAT also red if TL Ops/Log Chief is unavailable & has no qualified replacement		
MERS Teams		18	13	72%	0	0	5	1 Team deployed to ID (FEMA-4246-DR) 2 Teams deployed to MS (FEMA-4248-DR) 2 Teams deployed to MS (FEMA-4248-DR)	Green = >66% available Yellow = 33% to 66% available Red = <33% available		

FEMA Readiness – National/Regional Teams



National/Regional Teams											
Resource	Status	Total	FMC Available				Status	Comments	Rating Criterion		
NWC		5	5	100%	0	0	Not Activated		• Green = FMC		
NRCC		2	344	89%	0	44	Not Activated		• Yellow = PMC • Red = NMC		
HLT		1	N/A	N/A	0	0	Not Activated				
DEST							Not Activated				
RRCCs		10	10	100%	0	0	Activated	Region VII at Level III (Day shift)			
RWCs/MOCs		10	10	100%	0	0	Not Activated				



FEMA's mission is to support our citizens and first responders to ensure that as a nation we work together to build, sustain, and improve our capability to prepare for, protect against, respond to, recover from, and mitigate all hazards.