The Disaster Center is dedicated to the idea that disaster mitigation is cost effective and individuals pursuing their own interest are the greatest potential force for disaster reduction.

Please consider making a small donation to the Disaster Center



When disaster mitigation is cost effective, we are on the road to bringing disasters to an end.



# **FEMA**

# Daily Operations Briefing

Tuesday, July 23, 2019

8:30 a.m. EDT

# National Current Operations & Monitoring



### **Significant Incidents or Threats:**

- Heavy rain and flash flooding Lower Mississippi Valley to the Mid-Atlantic
- Severe thunderstorms possible Across the central and eastern Carolinas
- Wildfire Museum Fire, AZ

## **Tropical Activity:**

- Atlantic: Tropical Depression 3; Disturbance 1: Formation chance through 5 days: Low (20%)
- Eastern Pacific: Tropical Storm Dalila; Disturbance 1: Low (20%); Disturbance 2: Low (30%)

**Declaration Activity:** FMAG: 5284-FM-AZ Museum Fire (Coconino County)

# Tropical Outlook – Atlantic



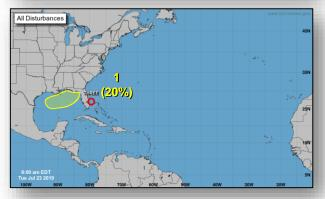
### **Tropical Depression Three** (as of 5:00 a.m. EDT)

- 40 miles ENE of West Palm Beach, Florida
- Moving N at 12 mph; maximum sustained winds 35 mph
- Should remain just offshore of the east coast of Florida
- Forecast to dissipated on Wednesday

## Disturbance 1 (as of 8:00 a.m. EDT)

- A non-tropical low-pressure area could form over the northern Gulf of Mexico by late Wednesday or Thursday
- Conditions marginally conducive for some subtropical or tropical development
- Moving slowly east to NE
- Formation chance through 48 hours: Low (near 0%)
- Formation chance through 5 days: Low (20%)





l Warnings:

Trop Stm Hurricane Trop Stm Hurricane

Current wind extent:

Watches:

## Tropical Outlook – Eastern Pacific



## Tropical Storm Dalila (as of 5:00 a.m. EDT)

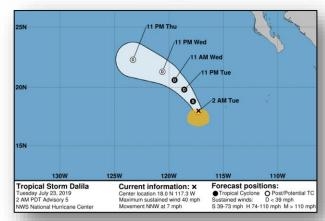
- 585 miles SW of southern tip of Baja California, Mexico
- Moving NNW at 7 mph
- Max sustained winds 40 mph
- No threat to U.S. interests

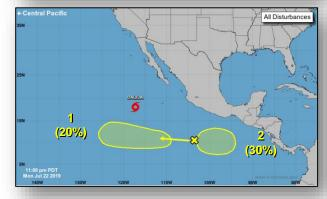
### **Disturbance 1** (as of 8:00 a.m. EDT)

- Few hundred miles south of the coast of southern Mexico
- Moving W at 15 mph
- Formation chance through 48 hours: Low (near 0%)
- Formation chance through 5 days: Low (20%)

#### Disturbance 2 (as of 5:00 a.m. EDT)

- Few hundred miles south of the coast of southern Mexico
- Moving W at 15-20 mph
- Formation chance through 48 hours: Low (near 0%)
- Formation chance through 5 days: Low (30%)





|Warnings:

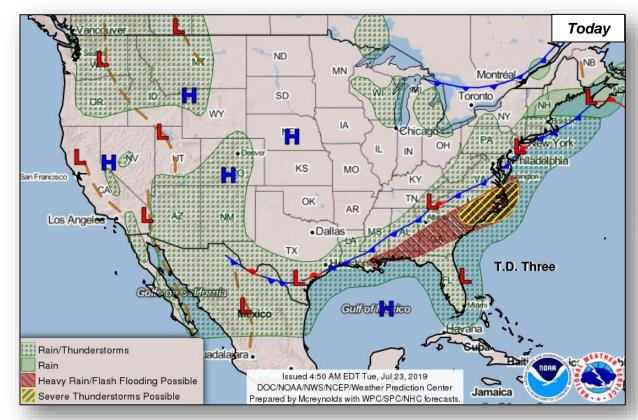
Trop Stm Hurricane Trop Stm Hurricane Trop Stm

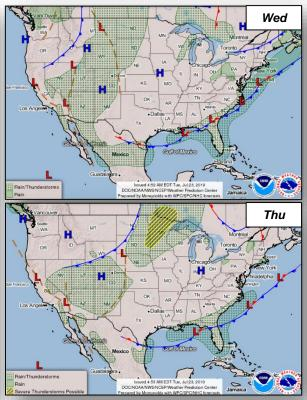
Current wind extent:

Watches:

## National Weather Forecast

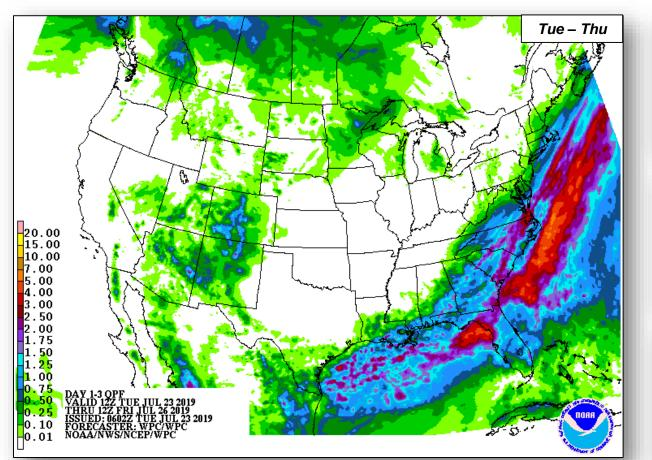






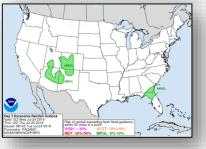
# **Precipitation Forecast**



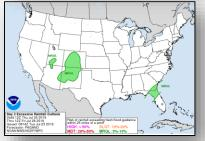




Tue



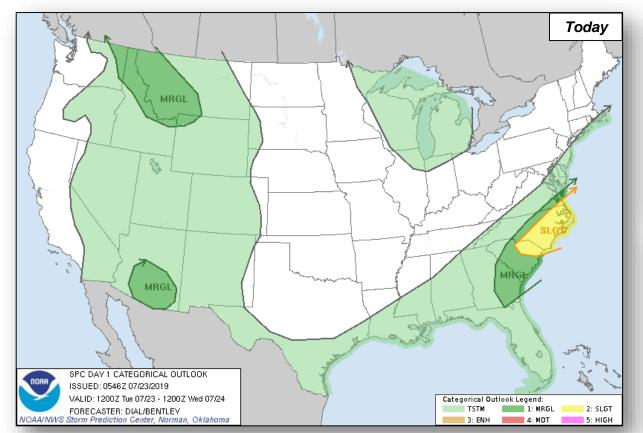
Wed

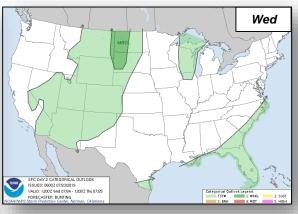


Thu

## Severe Weather Outlook



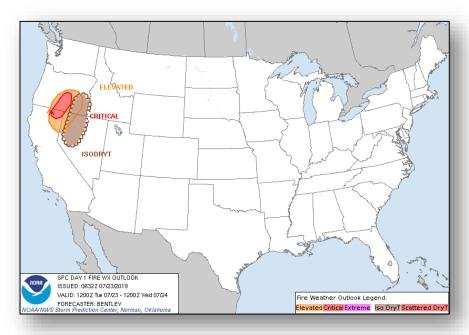


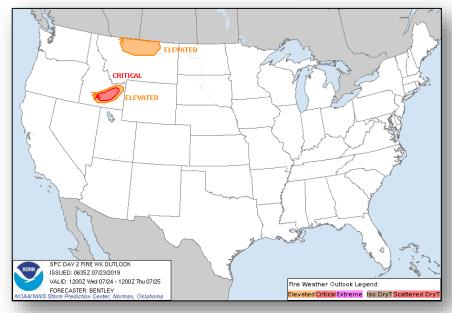




## Fire Weather Outlook





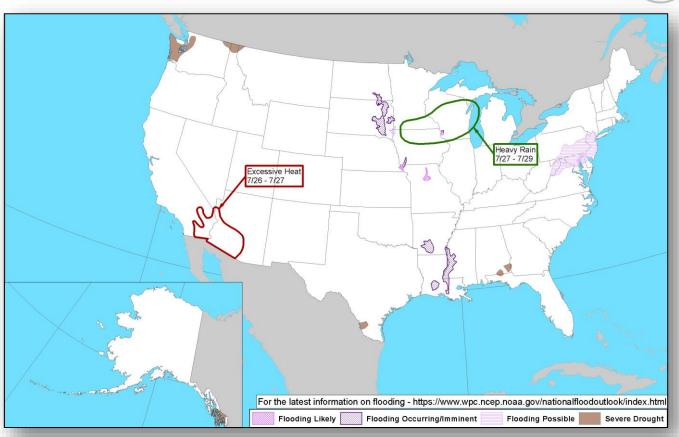


Tuesday

Wednesday

# Hazards Outlook – July 25-29





## Museum Fire -AZ



Fire Name FMAG #		Acres	Percent	Evacuations		Fatalities		
(County, ST)	FINIAG #	Burned	Contained	(Residents)	Threatened	Damaged	Destroyed	Injuries
Museum (Coconino, AZ)	5284-FM-AZ	1,500 (+1,100)	0%	м: 1,700 v: None	H: 3,600 O: 180	H: 0 O: 0	H: 0 O: 0	F: 0 I: 0

Evacuations: M = Mandatory / V = Voluntary

#### **Situation:**

- Began Jul 21; burning in Coconino National Forest and on private land
- Two miles north of Flagstaff, AZ (pop. 40k)
- Threatening 180 businesses, water plant, high-voltage power lines, and multiple fire stations/municipal buildings
- Red Flag Warnings in effect for the area; winds of 5-9 mph blowing in the direction of Flagstaff

#### **Impacts:**

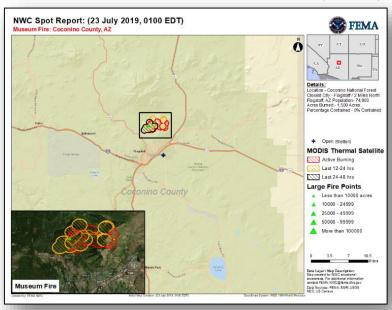
One shelter established in Flagstaff with 10 occupants

#### **State / Local Response:**

AZ EOC is at Normal Operations

#### **FEMA / Federal Response:**

- FMAG approved on Jul 22
- FEMA Region IX continues to monitor
- FEMA NWC continues to monitor



# Joint Preliminary Damage Assessments



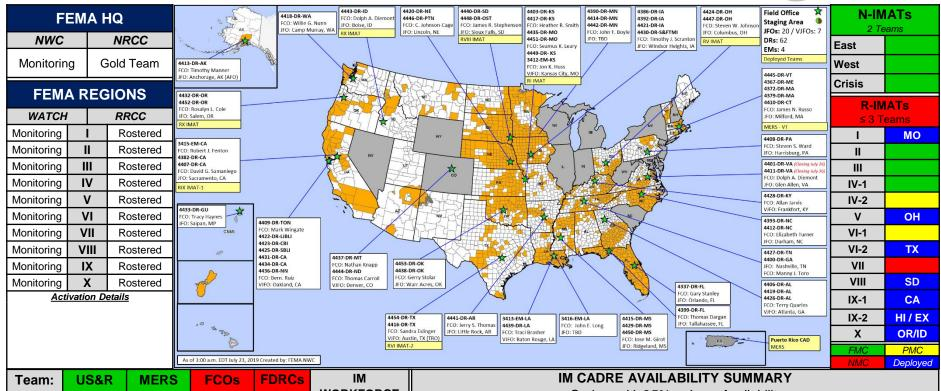
Region	State /	Event		Number of	Start – End	
Region	Location	Event	IA/PA	Requested	Completed	Start - Liiu
	NH	Severe Storm and Flooding	IA	0	0	N/A
'	INFI	Jul 7	PA	1	0	7/23 – TBD
	N. I	Severe Rain Storm	IA	3	3	7/16 – 7/18
l II	NJ	Jun 19-20	PA	3	0	7/16 – TBD
V	11	Severe Storms & Flooding		19	0	7/29 – TBD
V	IL	Feb 24 – Jul 3	PA	29	0	7/29 – TBD

# Declaration Requests in Process – 1

State / Tribe / Territory – Incident Description	Туре	IA	PA	НМ	Requested
MI – Severe Storms and Flooding	DR	Х		Х	Jun 10

# FEMA Common Operating Picture





WORKFORCE (>66% Status (>66% (≤ 1 Type I) 36 12 Assigned: 13,620 0 0 4 (+2) 4.016 Unavailable 10 0 23 (-2) 6,393 Deployed: 28 35 3.211 / 24% **Available** 

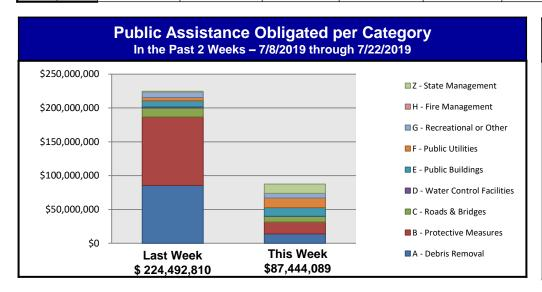
## Cadres with 25% or Less Availability

DFTO 23% (53/231); EA 19% (96/504); EHP 7% (38/533); ER 9% (6/69); FL 12% (19/154); FM 18% (52/285); HM 13% (155/1183); HR 15% (34/228); IT 15% (99/680); LOG 18% (238/1324); OPS 22% (62/279); PA 9% (236/2591); PLAN 15% (62/403); SAF 2% (1/56); SEC 7% (9/120)

## Public Assistance Grant Program



		PA Project Worksheets Obligated in past week, as of 07/22/19 at 1500 EDT									
	Emergency Work Permanent Work										
PA Category	A - Debris Removal	B - Protective Measures	C - Roads & Bridges	D - Water Control Facilities	E - Public Buildings	F - Public Utilities	G - Recreational or Other	H - Fire Management	Z - State Management	Total	
Number Of PWs Obligated	49	95	92	6	64	25	50	0	43	424	
Federal Share Obligated	\$13,916,471	\$17,561,188	\$8,341,947	\$186,634	\$12,835,596	\$14,094,223	\$6,895,585	\$0	\$13,612,445	\$87,444,089	

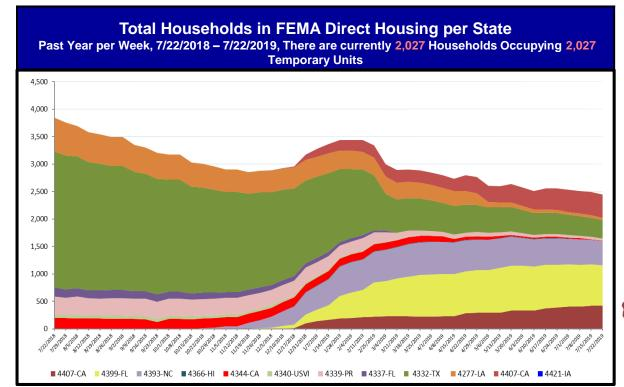


#### This weeks PA Highlights

- In 4332 TX
  - \$12 Million obligated for Category Z State Management
- In 4085 NY
  - \$11 Million obligated for Category F Public Utilities
- In 4277 LA
  - \$9 Million obligated for Category E Public Buildings

## **Direct Housing**





DR	IA Declaration Date	Program End Date	Current # of Households in Direct Housing			
			(Weekly Change)			
4421-IA	3/23/2019	9/23/2020	6 (+3)			
4407-CA	11/12/2018	5/12/2020	421 (-1)			
4399-FL	10/11/2018	4/11/2020	737 (-12)			
4393-NC	9/14/2018	3/14/2020	438 (-11)			
4366-HI	5/11/2018	11/11/2019	6 (0)			
4344-CA	10/10/2017	7/10/2019	6 (-2)			
4340-USVI	9/20/2017	9/7/2019	2 (0)			
4339-PR	9/20/2017	9/20/2019	36 (-4)			
4332-TX	8/25/2017	8/25/2019	333 (-14)			
4277-LA	8/14/2016	4/30/2019	42 (-4)			



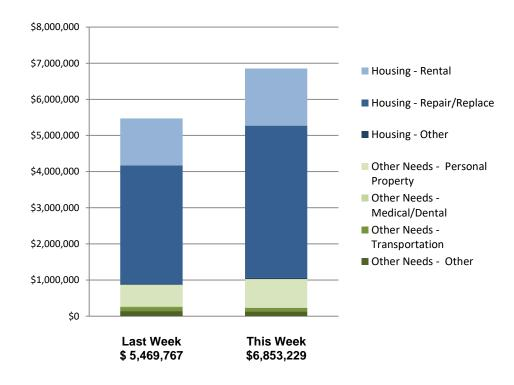
**States with Currently Occupied Units** 

# Individual Assistance Activity



	Individuals and Ho	useholds Program Activity As O		Of: 7/22	Of: 7/22/19		
		In Pas	st 7 Days	Cui	nulative		
		Applicants Approved	Amount Approved	Applicants Approved	Amount Approved		
	4421-IA Decla	ared 03-23-2019	End Of Reg Period				
	Housing Assistance	32	\$112,743.89	1,260	\$12,830,190.68		
	Other Needs Assistance	13	\$19,768.22	773	\$1,706,851.83		
Open Registration	Total IHP	\$132	2,512.11	\$14,537,042.51			
Period	Average IHP			\$8,501			
				HA	ONA		
	Total Max Grants			144	0		
		lared 06-01-2019	End Of Reg Period				
	Housing Assistance	83	\$297,912.15	1,594	\$11,812,299.21		
	Other Needs Assistance	41	\$101,332.81	841	\$1,945,749.75		
Open Registration Period	Total IHP	\$399	9,244.96		58,048.96		
Perioa	Average IHP				6,858		
				HA	ONA		
	Total Max Grants		Fred Of Deer Deeled	37	1		
		ared 06-07-2019 84	End Of Reg Period	326	£4 000 000 40		
	Housing Assistance Other Needs Assistance	84 89	\$200,200.66 \$71,121.19	326 394	\$1,098,602.13 \$251,584.54		
Open Registration	Other Needs Assistance Total IHP		\$/1,121.19 1.321.85		\$251,584.54 50,186.67		
Period	Average IHP	\$271	1,321.85		2.033		
renou	Average inc			HA	ONA		
	Total Max Grants			0	0		
		lared 06-08-2019	End Of Reg Period				
	Housing Assistance	51	\$278,379.37	862	\$7,793,659.85		
	Other Needs Assistance	13	\$31,437,14	186	\$477,132,19		
Open Registration	Total IHP		9,816.51		70,792.04		
Period	Average IHP	<b>\$000</b>	,,,,,,,,,,,,,,,,,,,,,,,,,,,,,,,,,,,,,,,		9.420		
	Areage III			HA	ONA		
	Total Max Grants			14	0		
		lared 06-18-2019	End Of Reg Period	08-19-2019			
	Housing Assistance	147	\$237,134.58	1.241	\$2,485,705.48		
	Other Needs Assistance	70	\$98,851,61	442	\$905,320.48		
Open Registration	Total IHP	\$335	5,986.19	\$3,3	91,025.96		
Period	Average IHP			5	2,555		
				HA	ONA		
	Total Max Grants			6	0		
		lared 07-09-2019	End Of Reg Period	09-09-2019			
	Housing Assistance	483	\$1,954,923.39	695	\$2,866,560.62		
	Other Needs Assistance	82	\$203,086.27	116	\$323,000.52		
Open Registration	Total IHP	\$2,15	8,009.66	\$3,189,561.14			
Period	Average IHP				4,461		
				HA	ONA		
	Total Max Grants			5	0		
		ared 07-17-2019	End Of Reg Period		64 400 007 10		
	Housing Assistance	155	\$1,182,635.18		\$1,182,635.18		
Open Registration	Other Needs Assistance Total IHP	66	\$83,518.02 66,153.20	66	\$83,518.02 <b>66,153.20</b>		
Open Registration   Period		\$1,26	0,153.20		56,153.20 7.582		
renou	Average IHP			HA	0NA		
	Total Max Grants			0	ONA		
	21 Declarations IHP Programmatica	Ily Open - Closed	Registration *				
	Housing Assistance		\$1,562,754.07	1			
Other IHP Active	Other Needs Assistance	248	\$417,429.98	İ			
	Total IHP		0,184.05	i			
			-, 7.00				
				l			
	Total IHP Approved in Past Week	te or	3,228.53				

## IHP Approved per Category in the Past 2 Weeks – 7/8/2019 through 7/22/2019





# FEMA's mission is helping people before, during, and after disasters.