The Disaster Center is dedicated to the idea that disaster mitigation is cost effective and individuals pursuing their own interest are the greatest potential force for disaster reduction.

Please consider making a small donation to the Disaster Center



When disaster mitigation is cost effective, we are on the road to bringing disasters to an end.



FEMA

Daily Operations Briefing

Sunday, July 21, 2019

8:30 a.m. EDT

National Current Operations & Monitoring



Significant Incidents or Threats:

- Severe thunderstorms possible Central Plains and Middle Mississippi Valley
- Heavy rain and flash flooding possible Southern/Central Plains, Great Lakes to Middle Mississippi Valley; Lower Mississippi Valley to Great Lakes and Southern/Central Appalachians
- Extreme heat Central/Southern Plains to Southeast and Northeast

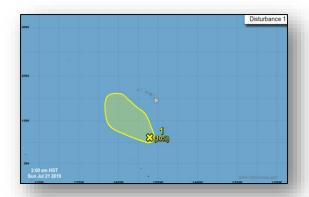
Tropical Activity:

- Atlantic No threat to U.S. interests
 - Disturbance 1: Low (20%)
- Eastern Pacific No threat to U.S. interests
 - Disturbance 1: High (90%)
- Central Pacific No activity affecting U.S. interests
 - o Disturbance 1: Low (10%)
- Western Pacific No activity affecting U.S. interests

Declaration Activity: None

Tropical Outlook – Five Day

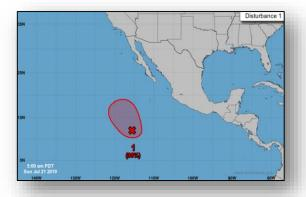




Central Pacific

Disturbance 1 (as of 2:00 a.m. EDT)

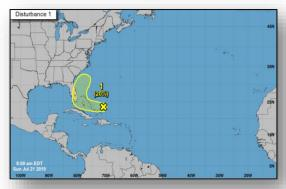
- Several hundred miles S of the Big Island of Hawaii
- Moving NW at 10-15 mph
- Formation chance through 48 hours: Low (10%)
- Formation chance through 5 days: Low (10%)



Eastern Pacific

Disturbance 1 (as of 8:00 a.m. EDT)

- Several hundred miles SSW of southern tip of Baja California, Mexico
- Forecast to move NW at 10 mph
- Tropical depression or storm is expected to form during the next day or so
- Formation chance through 48 hours: High (90%)
- Formation chance through 5 days: High (90%)




Atlantic

Disturbance 1 (as of 8:00 a.m. EDT)

- Couple hundred miles E of the Central Bahamas
- Moving W at 10-15 mph
- Formation chance through 48 hours: Low (10%)
- Formation chance through 5 days: Low (20%)

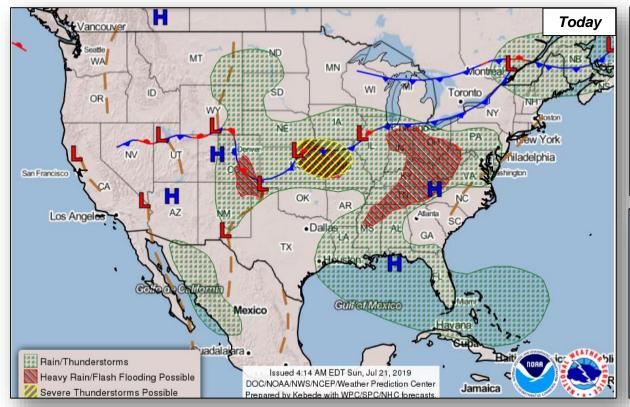


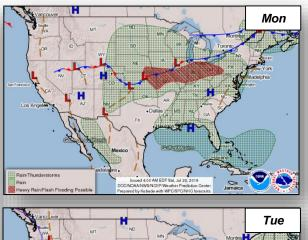


Trop Stm Hurricane Trop Stm Hurricane Trop Stm

National Weather Forecast



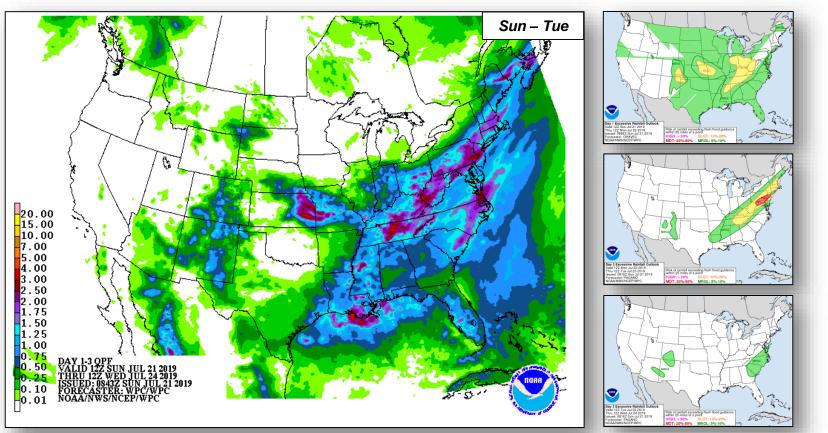






Precipitation Forecast





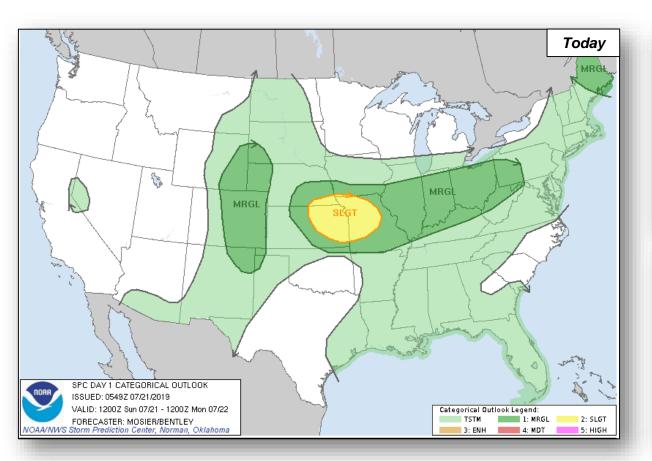
Sun

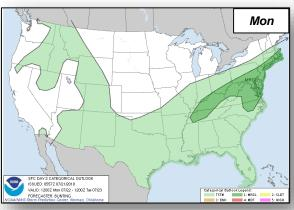
Mon

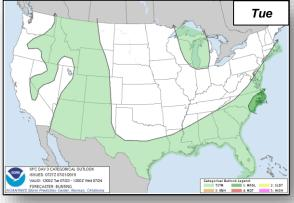
Tue

Severe Weather Outlook



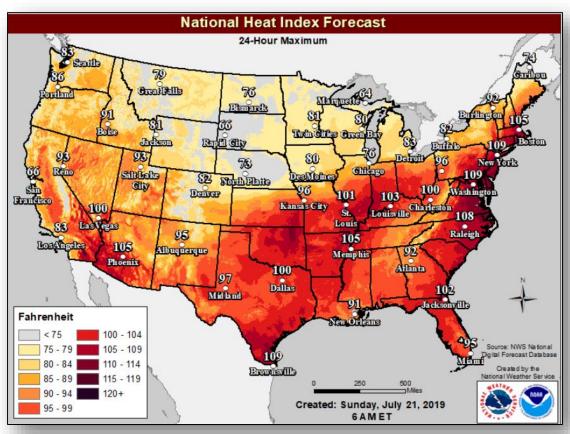






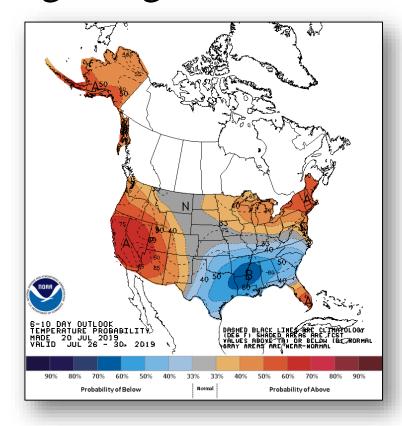
Forecast Heat Index





Long Range Outlooks – Jul 26-30





6-10 DAY DUTLOOK PRECIPITATION PROBABILITY MADE 20 JUL 2019 VALID JUL 26 - 30, 2019 Probability of Below Normal Probability of Above

6-10 Day Temperature Probability


6-10 Day Precipitation Probability


Space Weather



	Space Weather Activity	Geomagnetic Storms	Solar Radiation	Radio Blackouts	
Past 24 Hours	None	None	None	None	
Next 24 Hours	None	None	None	None	

For further information on NOAA Space Weather Scales refer to: http://www.swpc.noaa.gov/noaa-scales-explanation





Joint Preliminary Damage Assessments



Region State / Location		Event	IA/PA	Number of Counties		Start – End
				Requested	Completed	Start – End
I NH	Severe Storm and Flooding July 7, 2019	IA	0	0	N/A	
		PA	1	0	7/23-TBD	
п	II NII	Severe Rain Storm June 19-20, 2019	IA	3	3	7/16 – 7/18
II NJ	INJ		PA	3	0	7/16 – TBD
V IL		Severe Storms & Flooding February 24 – July 03, 2019	IA	19	0	7/29-TBD
	IL		PA	29	0	7/29-TBD

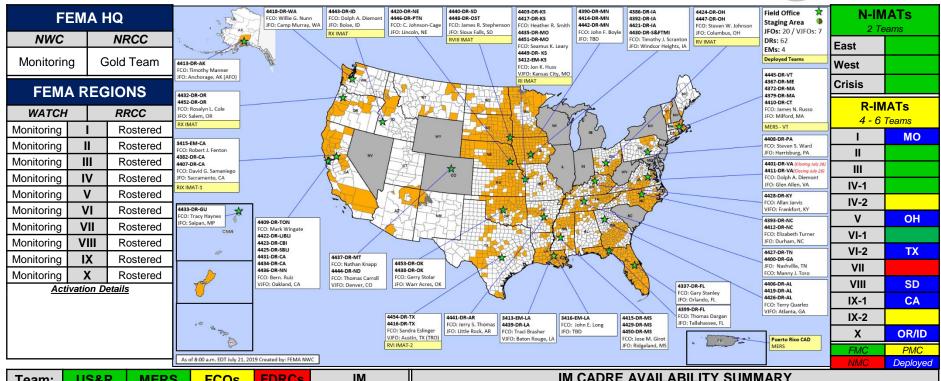
Declaration Requests in Process – 1



State / Tribe / Territory – Incident Description	Туре	IA	PA	НМ	Requested
MI – Severe Storms and Flooding		Х		Х	Jun 10

FEMA Common Operating Picture





Team:	US&R	MERS	FCOs	FDRCs	IM
Status	(>66%)	(>66%)	(= 2 Type I)	(≤1)	WORKFORCE
Assigned:	28	36	29	12	13,682 [©]
Unavailable	0	0	2	1	3,991
Deployed:	0	1	25	10	6,421 ▼
Available:	28	35	2	1	3,270 / 24%

IM CADRE AVAILABILITY SUMMARY Cadres with 25% or Less Availability

DFTO 24% (55/234); EA 19% (97/510); EHP 8% (45/535); ER 9% (6/69); FL 10% (45/453); EM 20% (58/286); HM 14% (47/4/188); HP 16% (37/233); IT 17% (413)

(15/153); FM 20% (58/286); HM 14% (171/1,188); HR 16% (37/233); IT 17% (113/682); LOG 19% (259/1,335); NDRS 25% (70/280); OPS 22% (62/279); PA 9% (223/2,588);

PLAN 17% (70/408); SAF 5% (3/58); SEC 8% (9/120)



FEMA's mission is helping people before, during, and after disasters.