The Disaster Center is dedicated to the idea that disaster mitigation is cost effective and individuals pursuing their own interest are the greatest potential force for disaster reduction.

Please consider making a small donation to the Disaster Center



When disaster mitigation is cost effective, we are on the road to bringing disasters to an end.



# **FEMA**

# Daily Operations Briefing Tuesday, February 5, 2019 8:30 a.m. EST

Significant Activity – Feb 4-5



#### Significant Events: SOTUA

#### Significant Weather:

- Freezing rain and ice accumulations up to ½ inch Middle Mississippi Valley to the lower Great Lakes and Northeast
- Heavy snow and high winds Sierras into the NV and CA Mountains, Northern/Central Rockies, and Upper Midwest
- Heavy rain, flash flooding and burn-scar debris flows possible southern CA coast
- Wintry mix of rain, freezing rain, and snow Midwest, Great Lakes, Ohio Valley, and New England

Tropical Activity: Western Pacific – No activity affecting U.S. interests

Declaration Activity: None

#### 2019 State of the Union Address



#### Situation

The President will deliver the 2019 State of the Union Address to a Joint Session of Congress today at the U.S. Capitol at 9:00 p.m. EST. This is a National Special Security Event.

#### State/Local Response

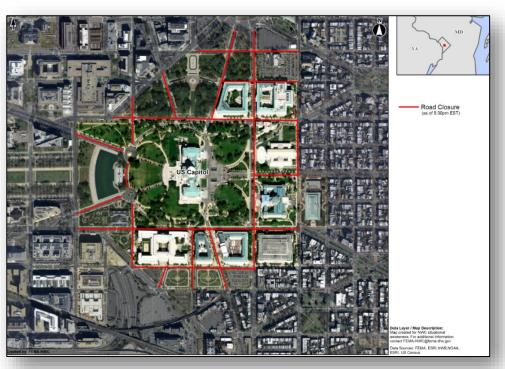
- The DC HSEMA EOC Full Activation today
- Street closures begin at 5:30 p.m. EST until after the event

#### FEMA Region III Response

• FEMA Region III RRCC Enhanced Watch (Alpha Team) from 1:00 p.m. EST through conclusion of the event

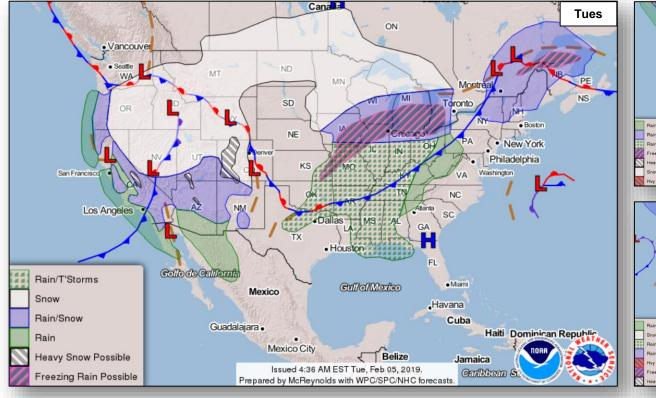
#### FEMA HQ Response

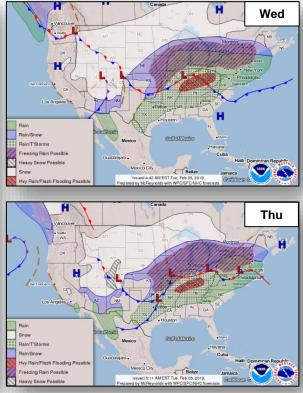
- FEMA NWC Enhanced Watch from 3:00 p.m. through conclusion of the event
- FEMA MERS providing support to FEMA Region III and other Federal agencies
- NRCS Blue Team, ESFs, National IMAT East, CMCU and DEST are on Alert
- National Urban Search and Rescue Branch issued an ESF 9 Advisory
- · LNOs will deploy to Mt. Weather and FBI SIOC



### National Weather Forecast

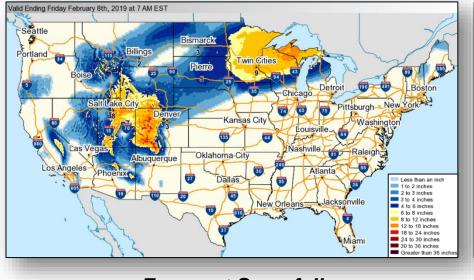




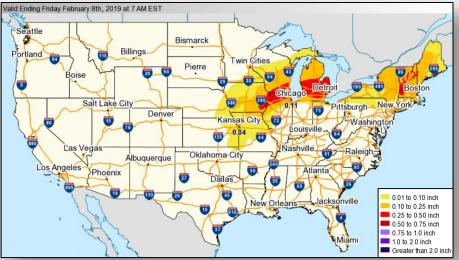


## Winter Precipitation Outlook





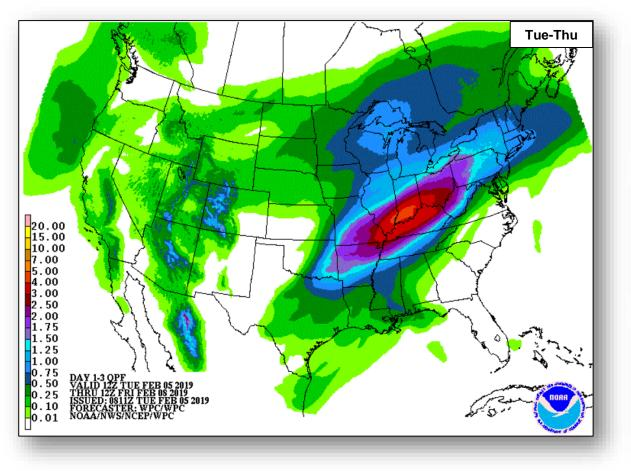
Forecast Snowfall

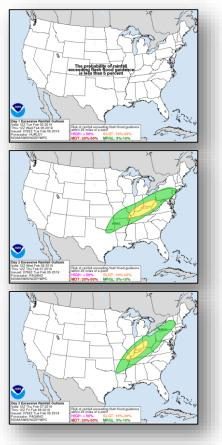


#### Forecast Ice Accumulation

### **Precipitation Forecast**







Tue

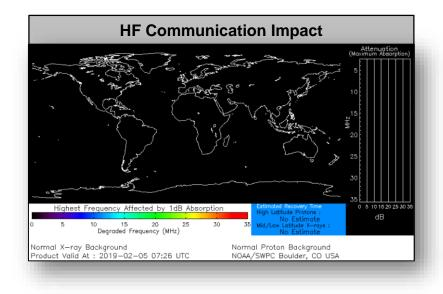
Wed


Thu

### Space Weather



	Space Weather Activity	Geomagnetic Storms	Solar Radiation	Radio Blackouts	
Past 24 Hours	None	None	None	None	
Next 24 Hours	None	None	None	None	
For further information on NOAA Space Weather Scales refer to: <u>http://www.swpc.noaa.gov/noaa-scales-explanation</u>					





## Joint Preliminary Damage Assessments



Pagion	State /	Event	IA / PA	Number o	f Counties	Start – End	
Region	Location	Event		Requested	Completed		
X		Winter storms, high winds, flooding, mudslides, landslides, and tornado December 10 - 25, 2018	IA	0	0	N/A	
X	WA		PA	14	0	1/30 – TBD	

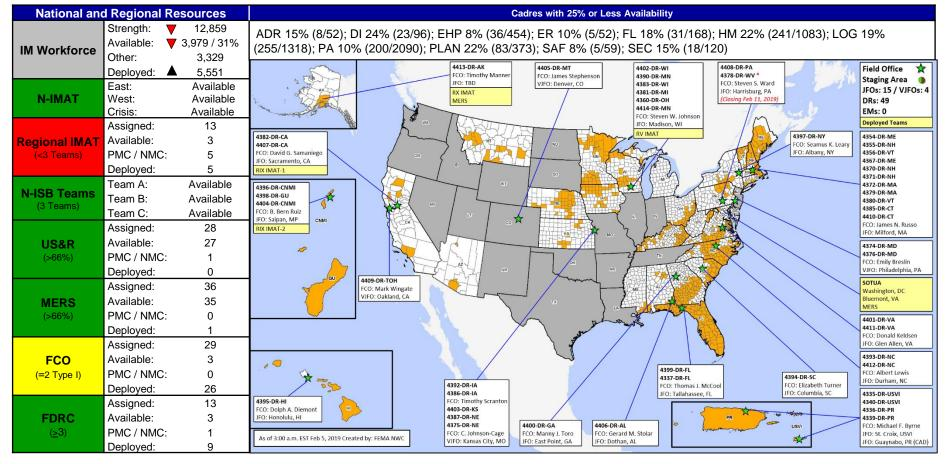
### Disaster Requests & Declarations



Declaration Requests in Pr	Requests APPROVED (since last report)	Requests DENIED (since last report)				
4	IA	РА	нм	Date Requested	0	0
LA – (Appeal) DR Flooding		х	Х	October 26, 2018		
TX – DR Severe Storms and Flooding	x	х	Х	October 30, 2018		
KS – DR Severe Storms, Straight-line Winds, and Flooding		х	Х	November 14, 2018		
VT – DR Severe Winter Storm		х	х	January 4, 2019		

### Readiness – Deployable Teams and Assets





### FEMA Readiness – Activation Teams



Status		Activated Team	Activation Level	Activation Times	Reason / Comments
<b>NWC</b> (5 Teams)	Steady State	NWC	Enhanced Watch	3:00 p.m. until conclusion	(SOTUA)
<b>NRCC</b> (2 Teams)	Available				Blue Team on standby
HLT	Available				
RWC / MOCs (10 Regions)	Steady State				
<b>RRCCs</b> (10 Regions)	Available	Region III	Enhanced Watch	1:00 p.m. until conclusion	(SOTUA)

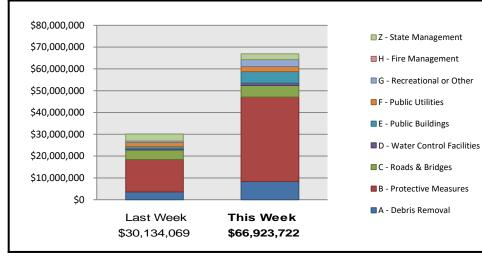
#### Backup Regions: VI, VIII and I

## Public Assistance Grant Program



	PA Project Worksheets Obligated									
		in past week, as of 02/4/19 at 1500 EDT								
	Emerge	ncy Work			Permanent W	ork			-	
PA Category	A - Debris Removal	B - Protective Measures	C - Roads & Bridges	D - Water Control Facilities					Z - State Management	Total
Number Of PWs Obligated	65	84	61	12	92	22	36	0	39	411
Federal Share Obligated	\$8,384,322	\$38,737,432	\$5,309,970	\$1,072,286	\$5,303,415	\$2,232,097	\$3,249,340	\$0	\$2,634,860	\$66,923,722

#### Public Assistance Obligated per Category In the Past 2 Weeks – 1/21/2019 through 2/4/2019



#### This weeks PA Highlights

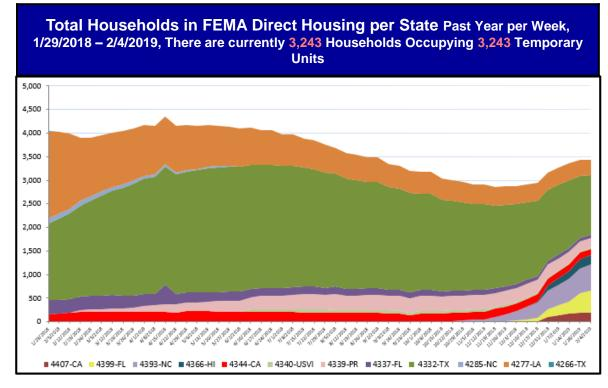
- In 4339-PR
  - \$28.8 Million obligated for Category B Protective Measures

#### In 4379-MA

• \$4 Million obligated for Category B – Protective Measures

### **Direct Housing**





DR	IA Declaration Date	Program End Date	Current # of Households in Direct Housing (Weekly Change)
4407-CA	11/12/2018	5/12/2020	197 (+5)
4399-FL	10/11/2018	4/11/2020	464 (+57)
4393-NC	9/14/2018	3/14/2020	555 (+20)
4366-HI	5/11/2018	11/11/2019	6 (0)
4344-CA	10/10/2017	4/10/2019	136 (-1)
4340-USVI	9/20/2017	3/20/2019	25 (-1)
4339-PR	9/20/2017	3/20/2019	210 (-7)
4337-FL	9/10/2017	3/10/2019	59 (-7)
4332-TX	8/25/2017	2/25/2019	1,259 (-64)
4277-LA	8/14/2016	1/15/2019	332 (-7)



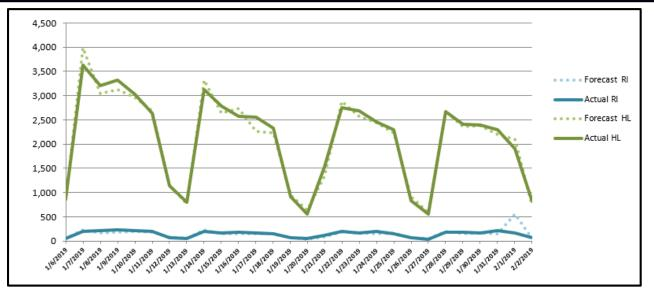
States with Currently Occupied Units

### NPSC Call Activity



NPSC Call Activity in the Past Week 1/27/2019 through 2/02/2019						
Call Type Projected Calls Actual Calls						
Registration Intake:	1,339	988				
Helpline:	13,020	13,045				
Combined:	14,359	14,033				

#### NPSC Call Forecasting and Actual Calls Over the Past 4 Weeks 1/6/2019 through 2/2/2019

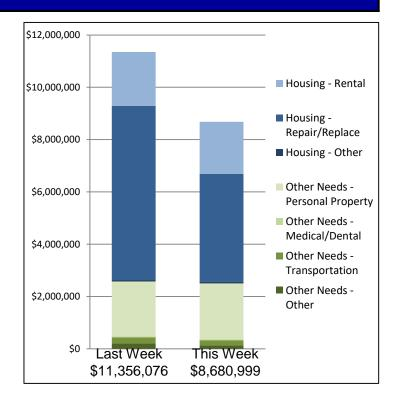


### Individual Assistance Activity



### IHP Approved per Category in the Past 2 Weeks – 1/14/2019 through 1/28/2019

	Individuals and Hous	As Of: 2	/4/19			
		In Pas	t 7 Days	Cumulative		
		Applicants Approved	Amount Approved	Applicants Approved	Amount Approved	
	4407-CA Declare	ed 11-12-2018	End Of Reg Per	iod 02-15-2019		
	Housing Assistance	230	\$1,215,753.68	7,267	\$47,326,701.67	
Open	Other Needs Assistance	146	\$733,833.94	3,911	\$24,806,697.43	
Registration	Total IHP	\$1,94	9,587.62	\$72,133,399.10		
Period	Average IHP			\$9,468		
	Total Max Grants			819		
	17 Declarations IHP Programmatica	lly Open - Clos	ed Registration *			
Other IHP Active	Housing Assistance	1,837	\$4,961,623.15			
	Other Needs Assistance	885	\$1,769,787.73			
	Total IHP	\$6,73 <sup>-</sup>	1,410.88			
	Total IHP Approved in Past Week		0,998.50			





# FEMA's mission is helping people before, during, and after disasters.

Click <u>here</u> to subscribe to this briefing.