#### **FEMA National Watch Center**

# Daily Operations Briefing

Tuesday, December 21, 2021 8:30 a.m. ET



### National Current Ops / Monitoring

#### New Significant Incidents / Ongoing Ops

No significant incidents / operations

#### **Hazard Monitoring**

Severe Thunderstorms – Florida Peninsula

#### **Disaster Declaration Activity**

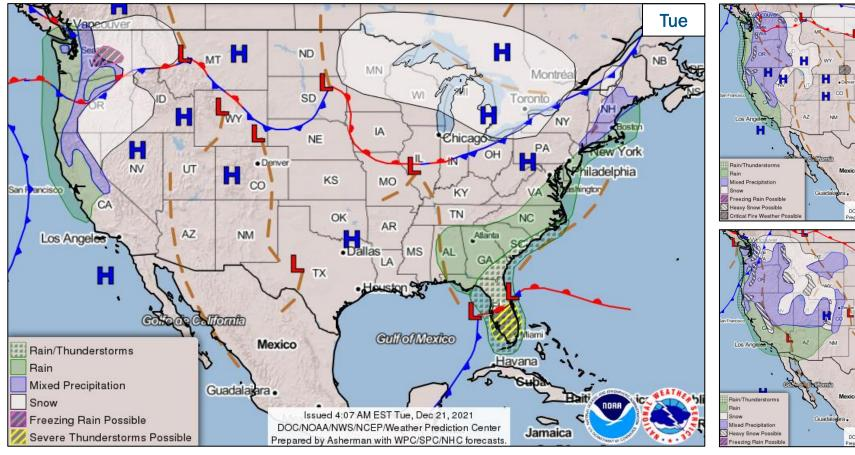
- Request: Major Disaster Declaration WA
- Request: Major Disaster Declaration AR

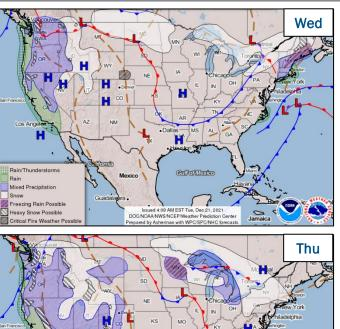
#### **Event Monitoring**

- 2021 New Year's Eve Celebrations Nationwide
- 2022 Tournament of Roses / Rose Bowl Game California
- 2022 State of the Union Address District of Columbia



#### **National Weather Forecast**

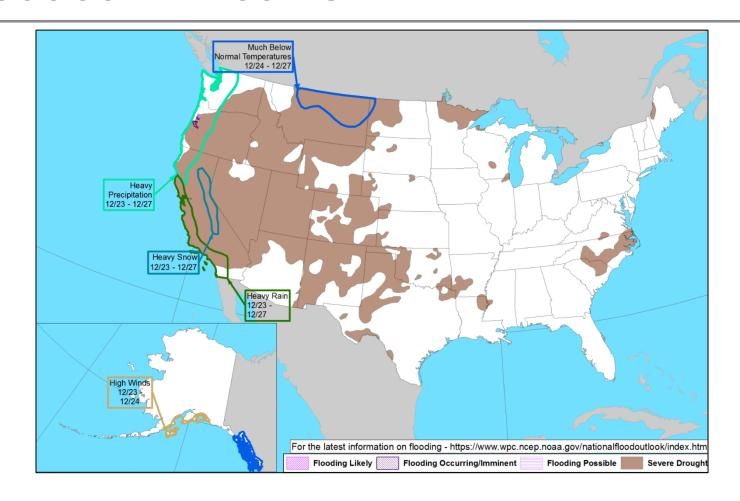






Issued 4:11 AM EST Tue, Dec 21, 2021

#### Hazards Outlook - Dec 23-27





### **Joint Preliminary Damage Assessments**

Dogion	State /	la cidana	IA	Number of Counties		Object Find
Region	Location	Incident	PA	Requested	Complete	Start – End
ME		Coastal Storm	IA	0	0	N/A
I	ME	Oct 30-31	PA	4	1	11/8 - TBD
III		Tropical Depression Ida	IA	1	1 (+1)	12/7 - 12/13
""	DE	Sep 1	PA	0	0	N/A
IV	D/ TN	Severe Storms, Straight Line Winds, and Tornadoes	IA	18	0	12/21 - TBD
l iv	TN	Dec 11	PA	0	0	N/A
VII	MO	Severe Storms	IA	0	0	N/A
VII	MO	Dec 10	PA	7 (+4)	2 (+1)	12/18 - TBD
IV	1.11	Severe Weather, Flooding, and Landslides	IA	1	0	12/21 - TBD
IX	HI	Dec 5-8	PA	3	0	12/19 - TBD
	14/4	Flooding		6	6	12/1 - 12/15
	WA	Nov 2-19	PA	12	0	12/14 - TBD
X	A17	Severe Storm	IA	0	0	N/A
	AK	Oct 28-31	PA	2	0	12/16 - TBD



# **Declaration Request - Washington**

**Declaration Type:** Major Disaster Declaration

Requested: Dec 17

Incident: Severe Storms, Straight-Line Winds, Flooding, Landslides, and

Mudslides

Incident Period: Nov 5 - Dec 2

#### Requested:

IA: 3 counties and 3 tribes

**Hazard Mitigation:** Statewide









### **Declaration Request - Arkansas**

**Declaration Type:** Major Disaster Declaration

Requested: Dec 20

**Incident:** Severe Storms, Straight-Line Winds, and Tornadoes

Incident Period: Dec 10-11

#### Requested:

IA: 5 counties

**Hazard Mitigation:** Statewide









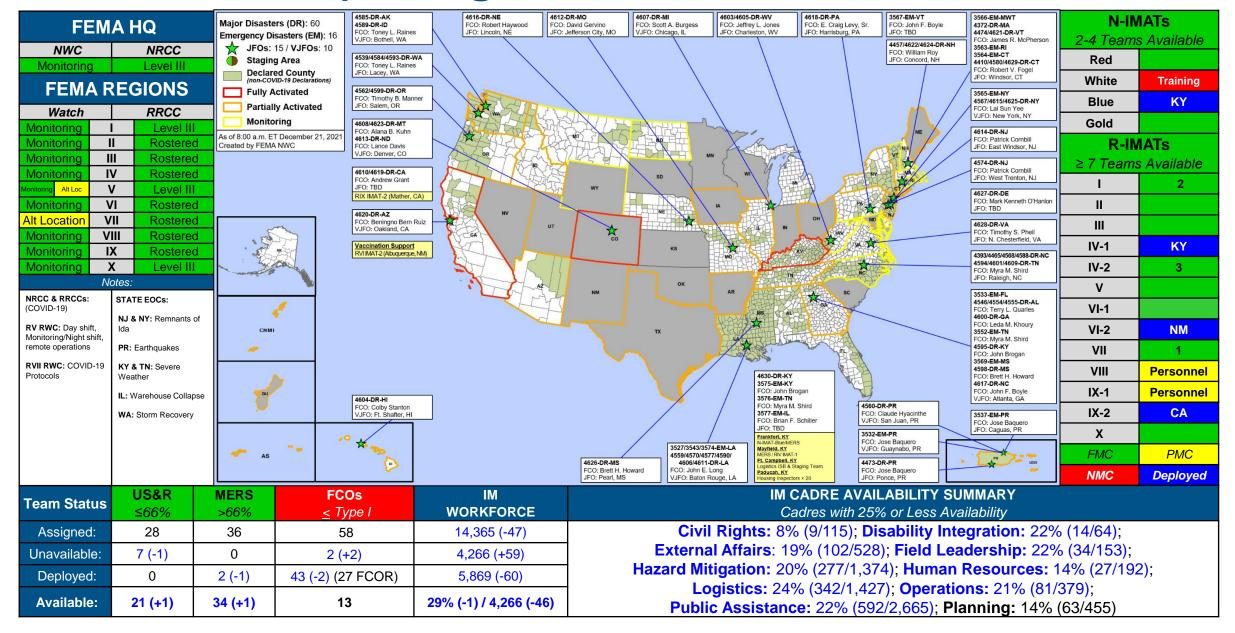
# **Declaration Requests in Process – 4**

State / Tribe / Territory - Incident Description	Туре	IA	PA	НМ	Requested
CTCR* - Drought, Fire, and Straight-Line Winds	DR		Х	Х	Nov 15
AL – Flooding	DR	Χ		Х	Nov 19
WA – Severe Storms, Straight-Line Winds, Flooding, Landslides, and Mudslides	DR	X		X	Dec 17
AR – Severe Storms, Straight-Line Winds, and Tornadoes	DR	X		X	Dec 20

<sup>\*</sup> Confederated Tribes of the Colville Reservation

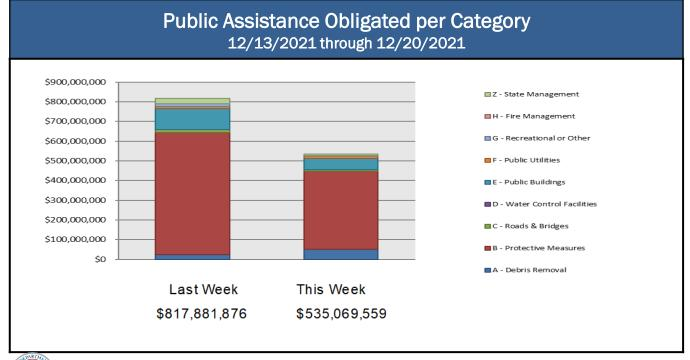


### **FEMA Common Operating Picture**



### **Public Assistance Grant Program**

PA Project Worksheets Obligated										
	in past week, as of 12/20/21 at 1500 EDT									
	Emergency Work Permanent Work									
PA Category	A - Debris Removal	B - Protective Measures	C - Roads & Bridges	D - Water Control Facilities	E - Public Buildings	F - Public Utilities	G - Recreational or Other	H - Fire Management	Z - State Management	Total
Number Of PWs Obligated	36	343	87	6	69	28	22	0	73	664
Federal Share Obligated	\$50,125,862.50	\$398,216,274.92	\$6,637,162.37	\$223,945.55	\$56,390,959.11	\$12,794,132.76	\$2,930,383.78	\$0	\$7,750,837.55	\$535,069,558.54



#### COVID-19 Obligated as of 12/20/2021

Total Public Assistance Obligated: \$35,081,140,052

#### This Week's PA Highlights

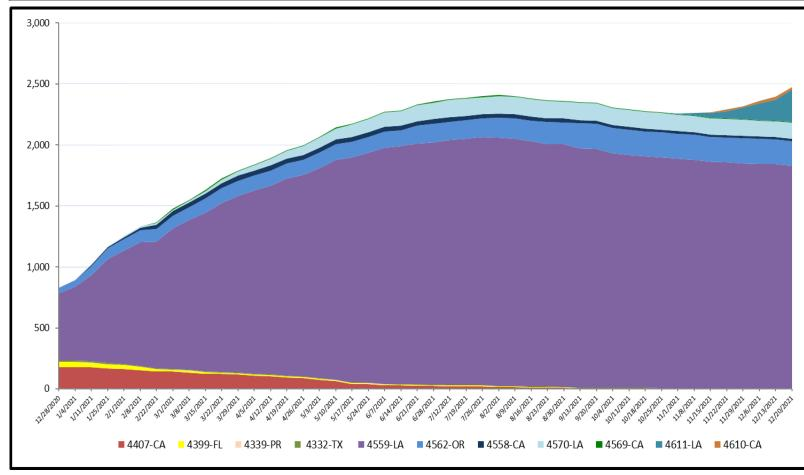
- In 4504-KS
  - \$ 164 Million obligated for Category B- Protective Measures
- In 4482-CA
  - \$ 74 Million obligated for Category B- Protective Measures
- In 4489-IL
  - \$ 46 Million obligated for Category B- Protective Measures



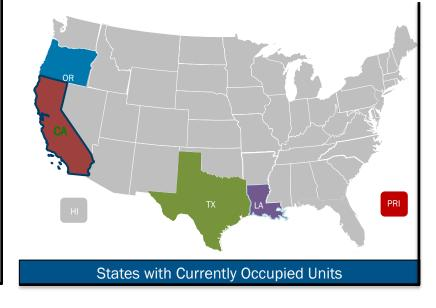
### **Direct Housing**

#### Total Households in FEMA Direct Housing per State

Past Year per Week, 12/13/2020 – 12/20/2021. There are currently 2,476 Households Occupying 2,529 Temporary Units.



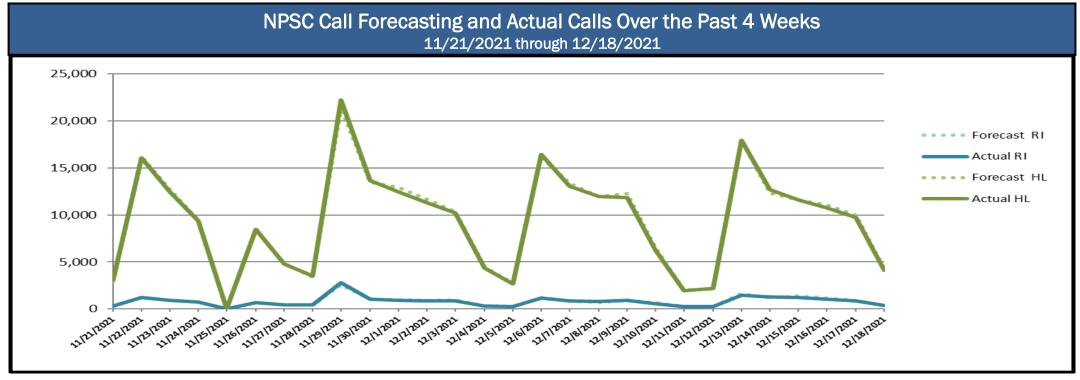
DR	IA Declaration Date	Program End Date	Curren t# of Households in Direct Housing (Weekly Change)
4611-LA	8/29/2021	2/28/2023	266 (+93)
4610-CA	8/24/2021	2/24/2023	22 (+1)
4570-LA	10/16/2020	4/16/2022	131 (+1)
4569-CA	10/16/2020	4/16/2022	4 (0)
4562-OR	9/15/2020	3/15/2022	202 (-2)
4559-LA	8/28/2020	2/28/2022	1827 (-11)
4558-CA	8/22/2020	2/22/2022	20 (0)
4339-PR	9/20/2017	9/20/2019	1 (0)
4332-TX	8/25/2017	8/25/2019	3 (0)





### **NPSC Call Activity**

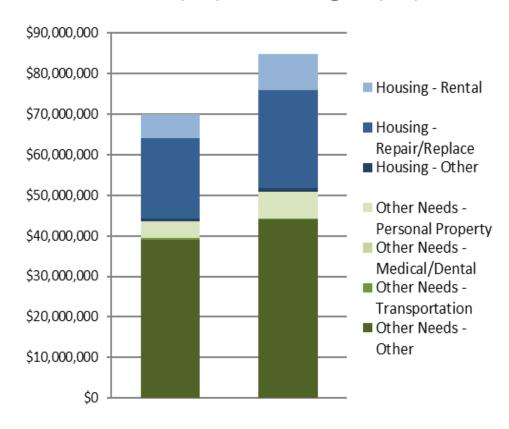
NPSC Call Activity in the Past Week 12/12/2021 through 12/18/2021					
Call Type	Projected Calls	Actual Calls			
Registration Intake:	6,961	6,506			
Helpline:	69,235	69,007			
Combined:	76,196	75,513			





### **Individual Assistance Activity**

IHP Approved per Category in the Past 2 Weeks – 12/13/2021 through 12/20/2021







Helping people before, during, and after disasters.



Scan to subscribe to this briefing.