FEMA National Watch Center

Daily Operations Briefing

Monday, December 18, 2023 8:30 a.m. ET



National Current Ops / Monitoring

New Significant Incidents	/ Ongoing Ops
- No significant in side ate	/

No significant incidents / operations

Hazard Monitoring

- Freezing rain Pacific Northwest and Northern Intermountain
- Heavy snow Great Lakes and Central Appalachians
- Heavy rain and flash flooding Northeast

Disaster Declaration Activity

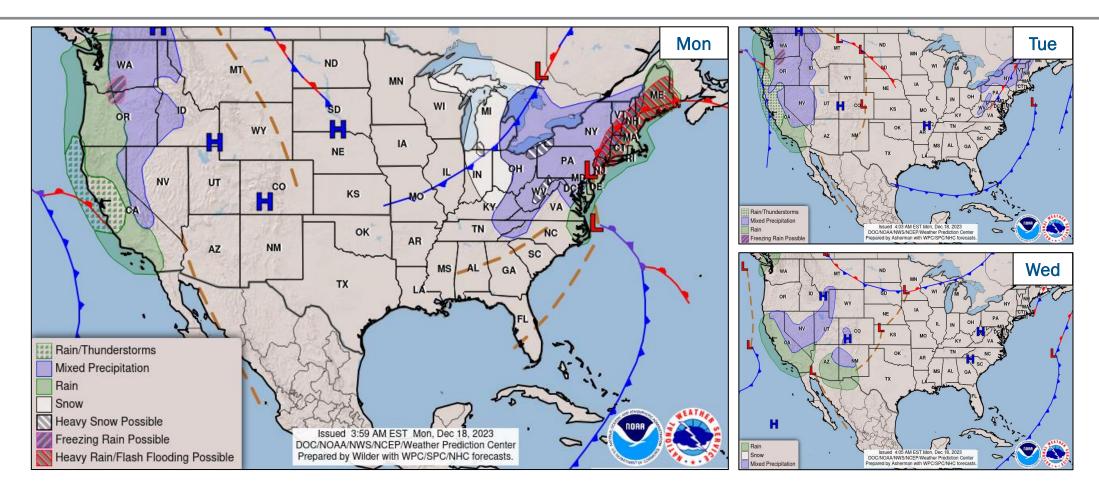
No new declaration activity

Event Monitoring

No new significant events

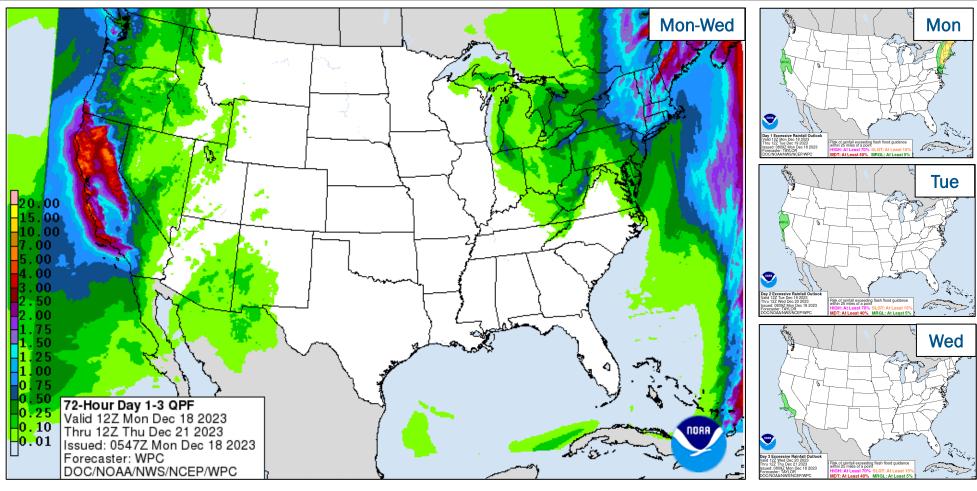


National Weather Forecast





Precipitation & Excessive Rainfall





FEMA Common Operating Picture

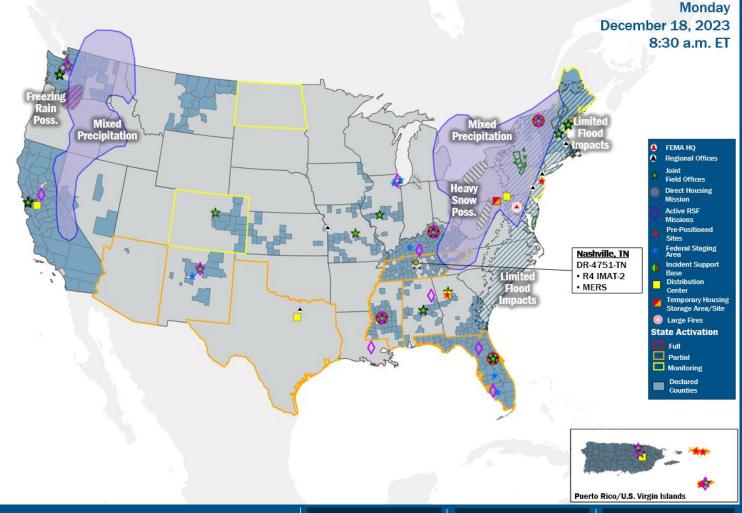
Offices

Field Offices

Major **Emergency Disasters Declarations** **Direct Housing** Missions

RSF-Supported Disasters

N-IMATs **FEMA HQ** 2-5 Teams Available 3/0 10 **NWC** NRCC Red 0 0/0 Monitoring Activated 5/1 21 1 White **FEMA REGIONS** 1/0 0 1/0 Blue Watch RRCC VIII 1/0 0 Gold Monitoring Rostered 1/1 17 0 Rostered Monitoring HS Reconstituting x 0 Precipitatio Rostered Monitoring **R-IMATs** Monitoring Rostered Monitoring Rostered ≥ 7 Teams Available Rostered Monitoring Rostered Monitoring 1 Monitoring VIII Rostered Monitoring Rostered Ш Alaska Rostered Monitoring IV-1 Notes: STATE EOCs: IV-2 TN NRCC: Sustained Ons CO/MS/TN: Severe W TX: Ongoing Threats ND: Avian Influenza Northern Mariana VI-1 AZ/CO: SW Border HI/CO: Wildfires VI-2 VI: Potable Water AK: Wrangell VII Landslide ND: Boil Order Suppo VIII 2 ME/NJ: Winter Wx IX-1 Personnel IX-2 **Volunteer Force** Deployed Fully Mission Capable (FMC) Partially Mission Capable (PMC) Surge Capacity Force Rostered Deployed



IM Workforce

13.629 Assigned 4,612 (-59) Unavailable 4,927 (-17) Deployed

30% (+1) / 4,090 (+76) Available

IM Cadre Availability

10 Cadres ≤ 25% Availability

Environmental Planning and Historic Preservation: 19% (153/809); Field Leadership: 22% (32/146); Hazard Mitigation: 20% (242/1,207); Human Resources: 21% (37/176); Interagency Recovery Coordination: 15% (43/283); Operations: 21% (72/337); Public Assistance: 13% (290/2,174); Planning 14% (65/469); Safety: 21% (18/85); Security: 22% (28/129)

MERS

36 Assigned

0 Unavailable 1 Deployed

35 Available

US&R

28 Assigned 1 Unavailable 0 Deployed

27 Available

50 Assigned

11 Unavailable 35 (24 FCOR) Deployed

4 Available

Joint Preliminary Damage Assessments

Dogion	State / Location	Incident	IA	Number of Counties		Start – End
Region			PA	Requested	Complete	Start - Enu
Х	AK Extreme	Extreme Weather and Land slides	IA	4	0	12/11 - TBD
		Nov 20 – TBD	PA	4	0	12/11 - TBD



Declaration Requests in Process – 13

State / Tribe / Territory - Incident Description	Туре	IA	PA	НМ	Requested
MI – Flooding (Appeal)	DR		Х	Х	Oct 18
OH - Train Derailment	DR	Χ	Х	Х	Jul 3
UT - Flooding	DR		Χ	Х	Aug 11
Inupiat Community of the Arctic Slope (ICAS) - Severed Undersea Fiber Optic Line - APPEAL	EM		Х		Aug 23
NH - Severe Winter Storm and Snowstorm (Appeal)	DR		Х	Х	Sep 6
WA - Wildfires	DR	Χ	Х	Х	Oct 4
MI – Severe Storms, Tornadoes, and Flooding	DR	Χ	Х	Х	Oct 18
KY – Severe Storms, Tornadoes, Straight-Line Winds, and Flooding – APPEAL	DR	Χ			Oct 23
WV – Severe Storms, Flooding, Landslides, and Mudslides	DR	Χ		Х	Oct 25
RI – Severe Storms, Flooding, and Tornadoes	DR	Χ			Nov 9
PA – Severe Storms and Flooding	DR	Χ	Х	Х	Nov 9
NY – Severe Storm and Flooding	DR		Х	Х	Nov 29
MA – Severe Storms and Flooding	DR	Χ	Х	Х	Dec 11





Helping people before, during, and after disasters.



Scan to subscribe to this briefing.