FEMA National Watch Center

Daily Operations Briefing

Saturday, December 17, 2022 8:30 a.m. ET



National Current Ops / Monitoring

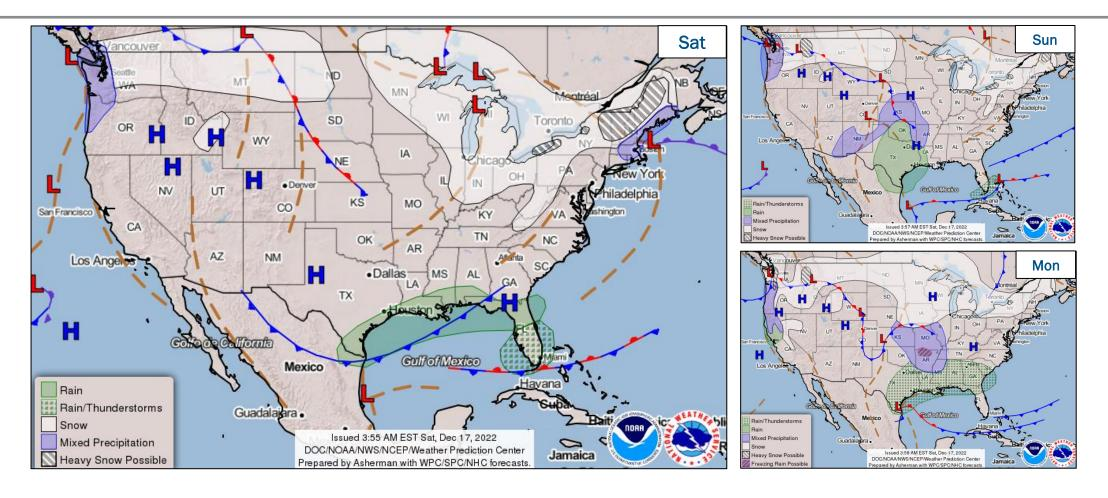
| New Significant Incidents / Ongoing Ops No significant incidents | Hazard Monitoring Heavy Snow - Northeast Snow - Pacific Northwest to the Northern Plains, Upper Mississippi Valley, Great Lakes and Mid-Atlantic |
|---|--|
| Disaster Declaration Activity | Event Monitoring |

No new declaration activity

No significant events

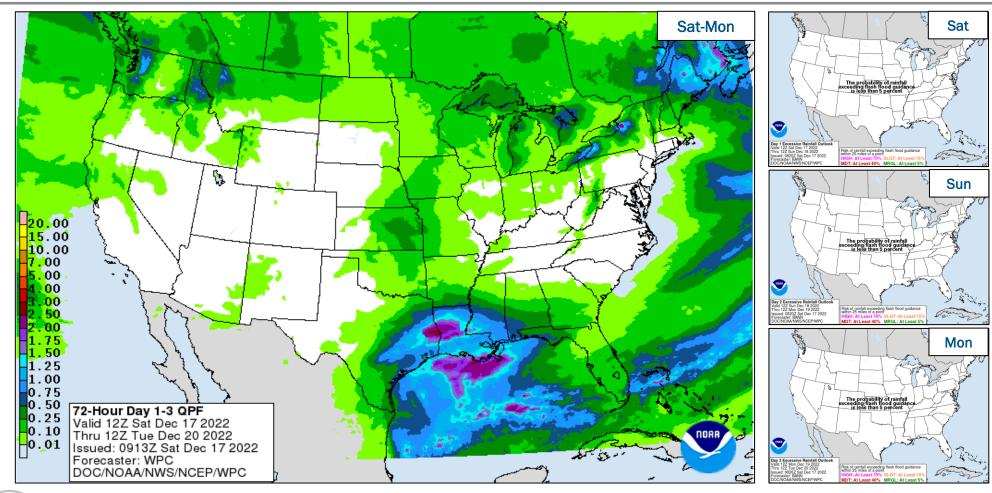


National Weather Forecast



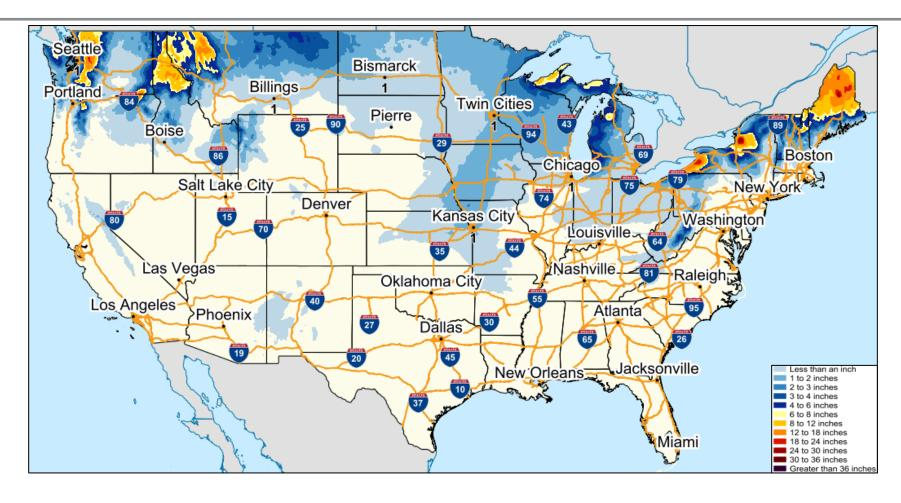


Precipitation & Excessive Rainfall



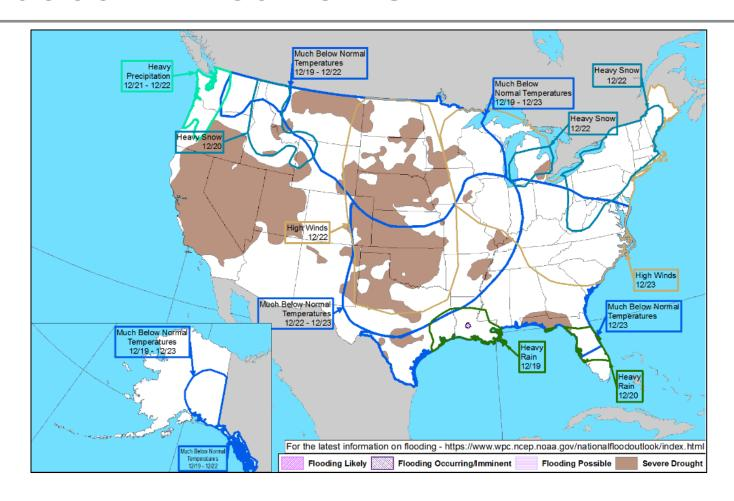


Forecast Snowfall



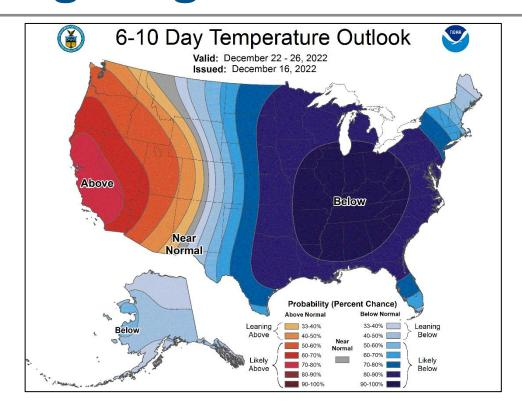


Hazards Outlook - Dec 19-23

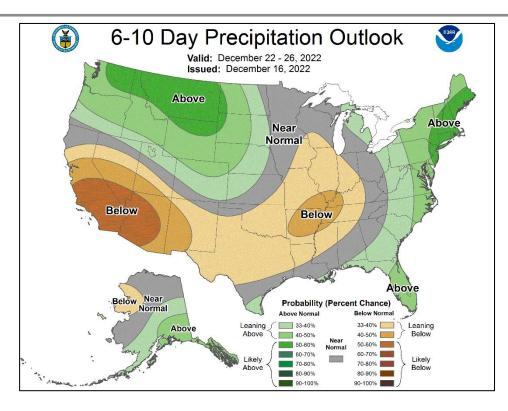




Long Range Outlooks - Dec 22-26



6-10 Day Temperature Probability



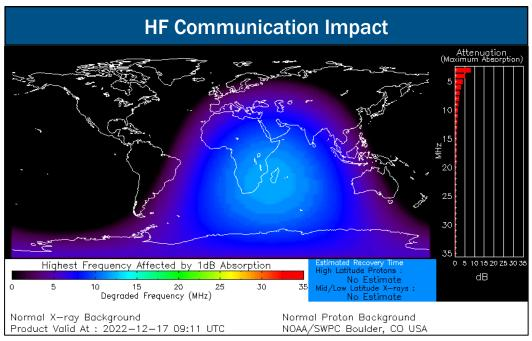
6-10 Day Precipitation Probability




Space Weather Outlook

| | Space Weather Activity | Geomagnetic Storms Solar Radiation | | Radio Blackouts | |
|---------------|------------------------|------------------------------------|------|--------------------|--|
| Past 24 Hours | Minor | None | None | R1 | |
| Next 24 Hours | Minor | None | None | R1 | |

For further information on NOAA Space Weather Scales refer to: http://www.swpc.noaa.gov/noaa-scales-explanation
For further information on Sunspot Activity refer to: https://www.swpc.noaa.gov/phenomena/sunspotssolar-cycle







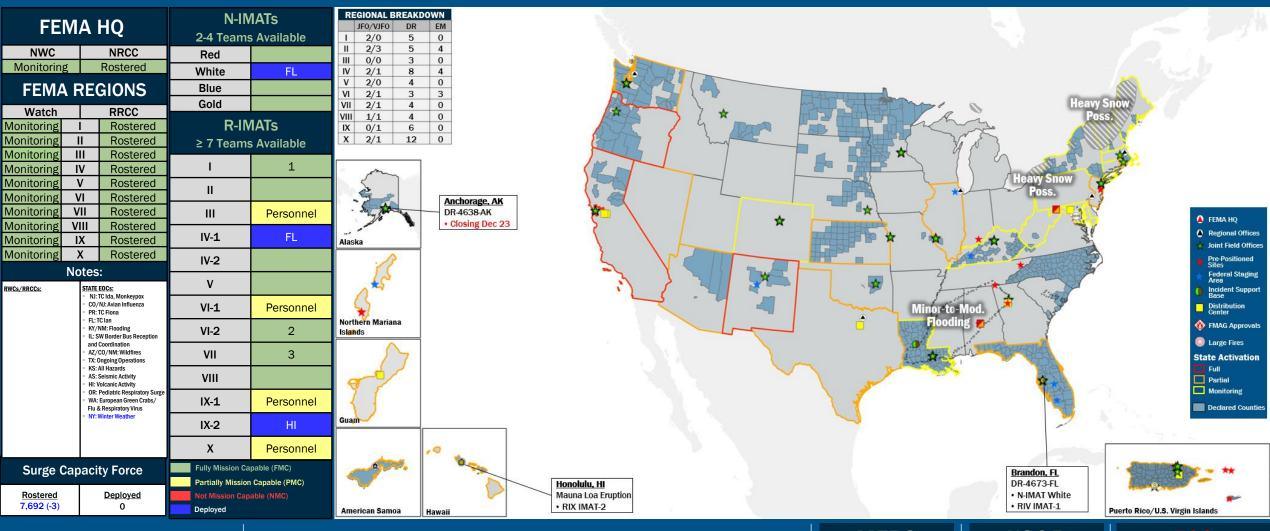
FEMA Common Operating Picture

Virtual Joint Field Offices

Major **Disasters**

Emergency Declarations

Saturday December 17, 2022 8:30 a.m. ET



IM Workforce

13,425 (-54) Assigned 4,243 (+24) Unavailable 5,496 (-108) Deployed

IM Cadre Availability ≤ 25% Availability

Civil Rights: 21% (25/118); Disability Integration: 14% (9/65); External Affairs: 24% (118/489); Environmental Planning and Historic Preservation: 21% (176/849): Field Leadership: 16% (23/143): Hazard Mitigation: 17% (210/1.236): Human Resources: 25% (40/163); Operations: 16% (58/373); Public Assistance: 16% (370/2,283); Planning: 12% (59/480); Safety: 18% (13/74)

MERS

36 Assigned 0 Unavailable

0 Deployed

36 Available

US&R

28 Assigned 2 Unavailable 0 Deployed

26 Available

51 Assigned 1 Unavailable 42 (27 FCOR) Deployed

8 Available

27% / 3.686 (+30) Available

Joint Preliminary Damage Assessments

| Region | State / Location | Incident | IA | Number o | Ctout End |
|----------------|--------------------------------------|----------|----|-----------|-------------|
| | | | PA | Requested | Complete |
| 1/1 | Severe Storms, Tornadoes, and Floods | IA | 0 | 0 | N/A |
| VI OK Severe s | Nov 4 and continuing | PA | 4 | 0 | 11/18 - TBD |



Declaration Requests in Process - 5

| State / Tribe / Territory - Incident Description | Туре | IA | PA | НМ | Requested |
|--|------|----|----|----|-----------|
| OR – Wildfires and Straight-line Winds | EM | | X | | Sep 9 |
| GA – Flooding | DR | Х | | | Oct 4 |
| UT – Severe Storms and Flooding | DR | | Х | Х | Oct 19 |
| CA - Heat Dome and Wildfires | DR | Х | Х | Х | Oct 26 |
| Havasupai Tribe - Flooding | DR | | Х | Х | Nov 30 |





Helping people before, during, and after disasters.



Scan to subscribe to this briefing.