FEMA National Watch Center

Daily Operations Briefing

Sunday, December 4, 2022 8:30 a.m. ET

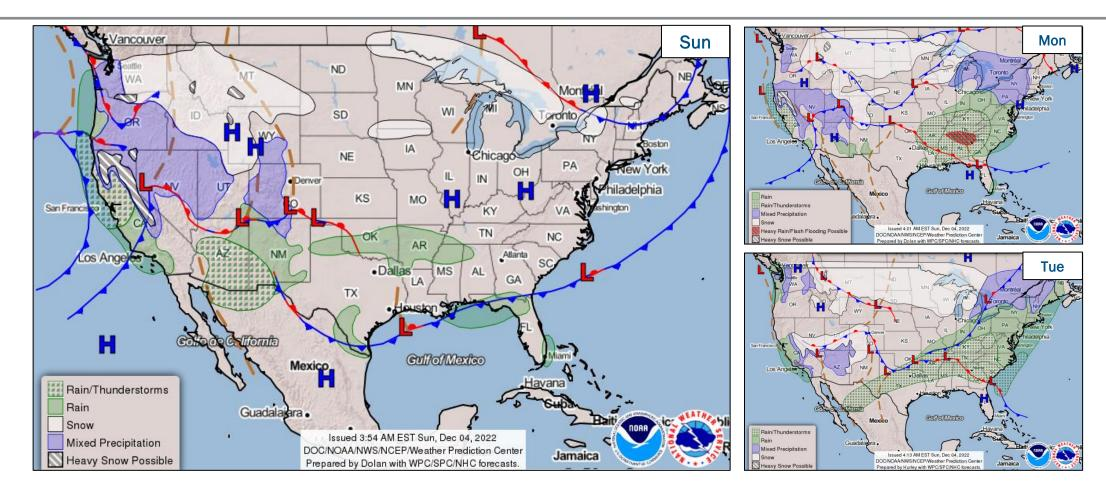


National Current Ops / Monitoring

New Significant Incidents / Ongoing Ops No significant incidents / operations	 Hazard Monitoring Heavy snow – Sierra Nevada, Northern Intermountain, Northern Plains
Disaster Declaration Activity ■ No new declaration activity	Event MonitoringNo significant events

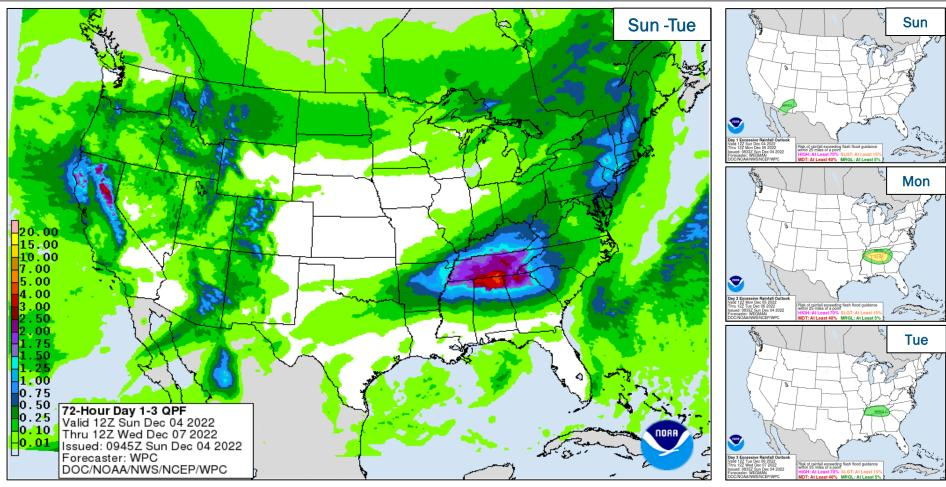


National Weather Forecast



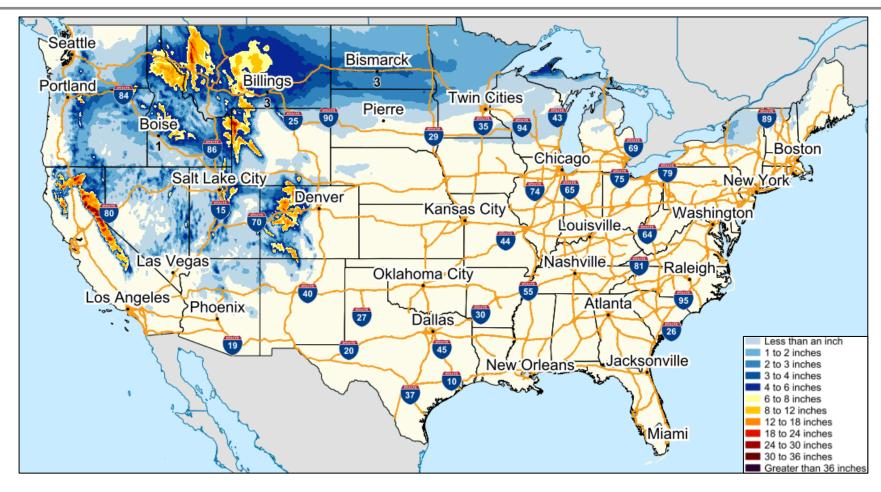


Precipitation & Excessive Rainfall



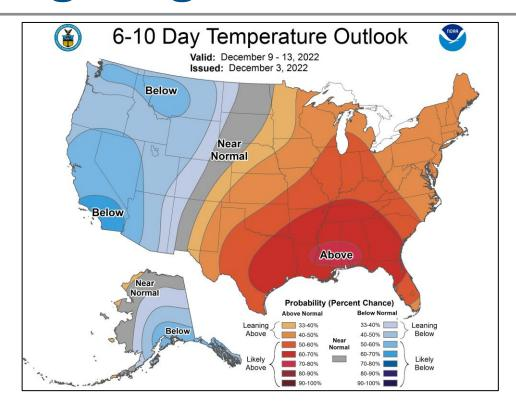


Forecast Snowfall





Long Range Outlooks - Dec 9-13



6-10 Day Precipitation Outlook (¥) Valid: December 9 - 13, 2022 Issued: December 3, 2022 Above Above Below Near Normal Near Normal **Probability (Percent Chance)** 90-100%

6-10 Day Temperature Probability

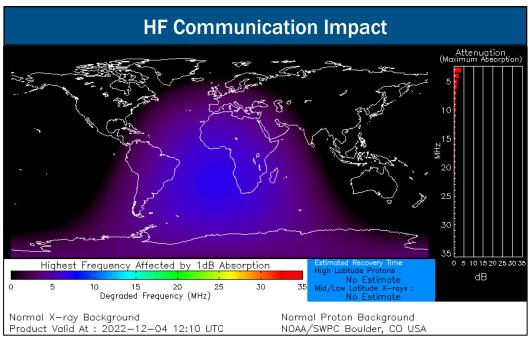
6-10 Day Precipitation Probability




Space Weather Outlook

	Space Weather Activity	Geomagnetic Storms	Solar Radiation	Radio Blackouts
Past 24 Hours	Minor	None	None	R1
Next 24 Hours	None	None	None	None

For further information on NOAA Space Weather Scales refer to: http://www.swpc.noaa.gov/noaa-scales-explanation
For further information on Sunspot Activity refer to: https://www.swpc.noaa.gov/phenomena/sunspotssolar-cycle







FEMA Common Operating Picture

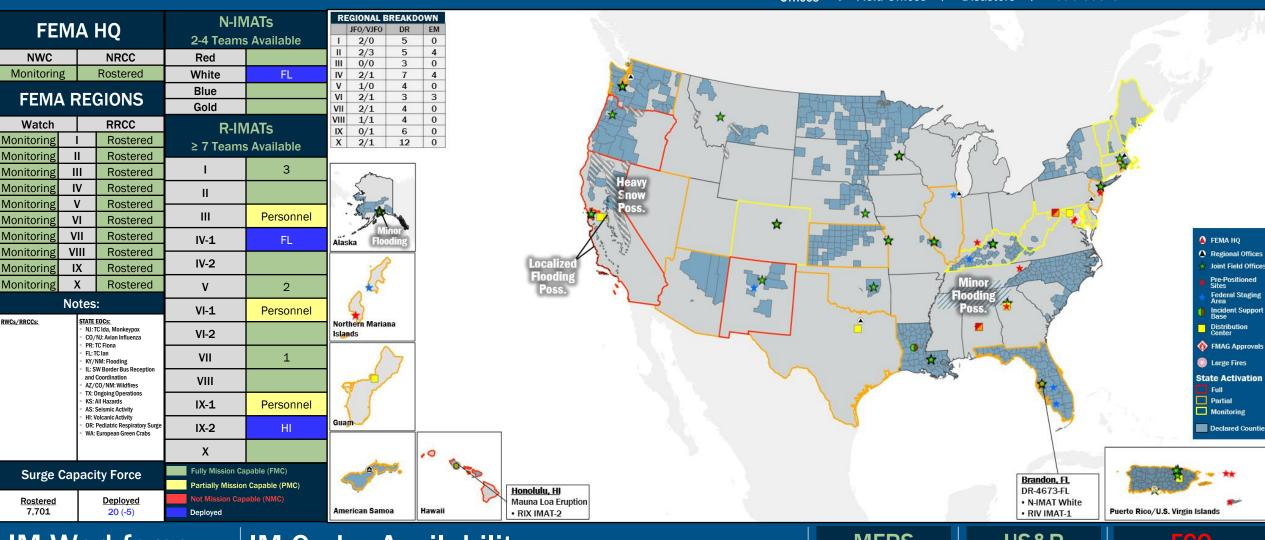
Offices

Virtual Joint Field Offices

Major **Disasters**

Emergency Declarations

Sunday **December 4, 2022** 8:30 a.m. ET



IM Workforce

13.478 Assigned 4,051 (-72) Unavailable 6,057 (-37) Deployed

25% (+1) / 3.370 (+109) Available

IM Cadre Availability ≤ 25% Availability

Civil Rights: 20% (23/116); Disability Integration: 13% (8/64); External Affairs: 21% (103/492); Environmental Planning and Historic Preservation: 18% (154/848): Field Leadership: 15% (21/143): Hazard Mitigation: 15% (187/1.268): Human Resources: 22% (36/164); Interagency Recovery Coordination: 20% (62/303); Logistics: 25% (344/1,386); Operations: 16% (59/371); Public Assistance: 14% (321/2,276); Planning: 11% (51/480); Safety: 11% (8/74); Security 25% (35/142)

MERS

36 Assigned 0 Unavailable 0 Deployed

36 Available

US&R

28 Assigned 2 Unavailable 0 Deployed

26 Available

51 Assigned 2 Unavailable 43 (27 FCOR) Deployed

6 Available

Joint Preliminary Damage Assessments

Region State / Location	State /	Incident	IA	Number o	Chart Fred
	Location		PA	Requested	Complete
VI OK Severe Storms, Tornadoes, and Floods Nov 4 and continuing	IA	0	0	N/A	
	PA	4	0	11/18 - TBD	
X WA Severe Storm, Flooding and Hig Nov 3-7	Severe Storm, Flooding and High Winds	IA	0	0	N/A
	Nov 3-7	PA	7	0	12/7 - TBD



Declaration Requests in Process - 7

State / Tribe / Territory - Incident Description	Туре	IA	PA	НМ	Requested
OR – Wildfires and Straight-line Winds	EM		Х		Sep 9
GA – Flooding	DR	Х			Oct 4
UT – Severe Storms and Flooding	DR		Х	Х	Oct 19
CA - Heat Dome and Wildfires	DR	Х	Х	Х	Oct 26
WV – Severe Storms, Flooding, Landslides, and Mudslides Two of four incident periods previously declared	DR	Х	Х	Х	Oct 14
Havasupai Tribe – Flooding	DR		Х	Х	Nov 30
FL - Hurricane Nicole	DR	Х	Х	Х	Dec 2





Helping people before, during, and after disasters.



Scan to subscribe to this briefing.