# FEMA National Watch Center **Daily Operations Briefing** Sunday, November 27, 2022 8:30 a.m. ET



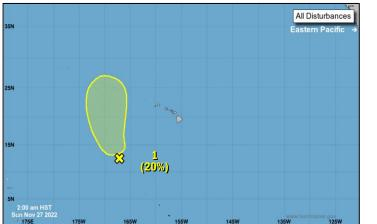
# **National Current Ops / Monitoring**

<ul> <li>New Significant Incidents / Ongoing Ops</li> <li>No significant incidents / operations</li> </ul>	<ul> <li>Hazard Monitoring</li> <li>Heavy snow possible - Pacific Northwest and Northern Intermountain</li> <li>Tropical Activity: <ul> <li>Central Pacific:</li> <li>Disturbance 1: Low (20%)</li> </ul> </li> </ul>
<ul> <li>Disaster Declaration Activity</li> <li>No new declaration activity</li> </ul>	<ul> <li>Event Monitoring</li> <li>No significant events</li> </ul>



# **Tropical Outlook – Five Day**

#### **Central Pacific**



#### Disturbance 1 (as of 7:00 a.m. ET)

- Located 870 miles SW of Honolulu, HI
- Moving slowly N
- Slow development possible early next week
- Formation chance 48-hour: Low (10%); 5-day: Low (20%)

#### Eastern Pacific

**Atlantic** 



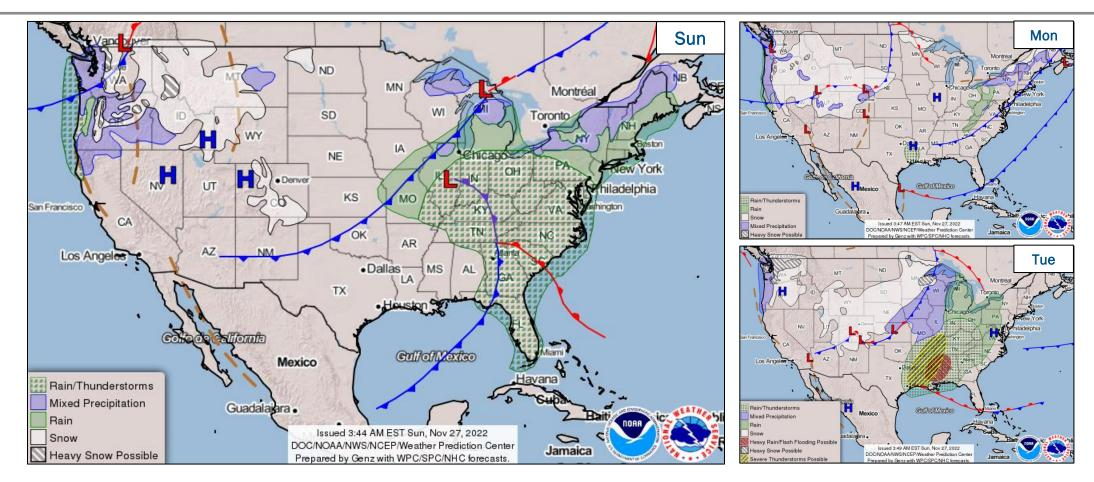
No significant activity



No significant activity

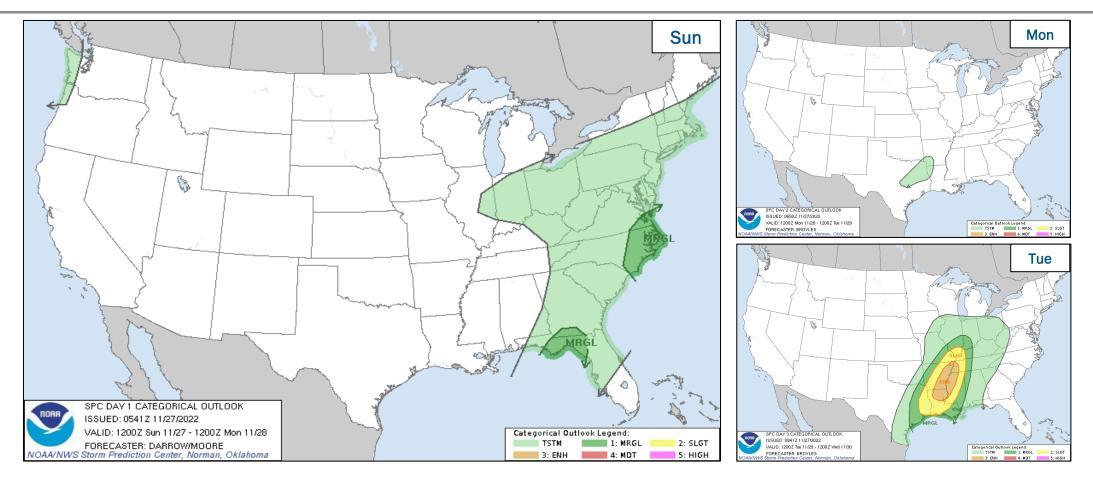


#### **National Weather Forecast**



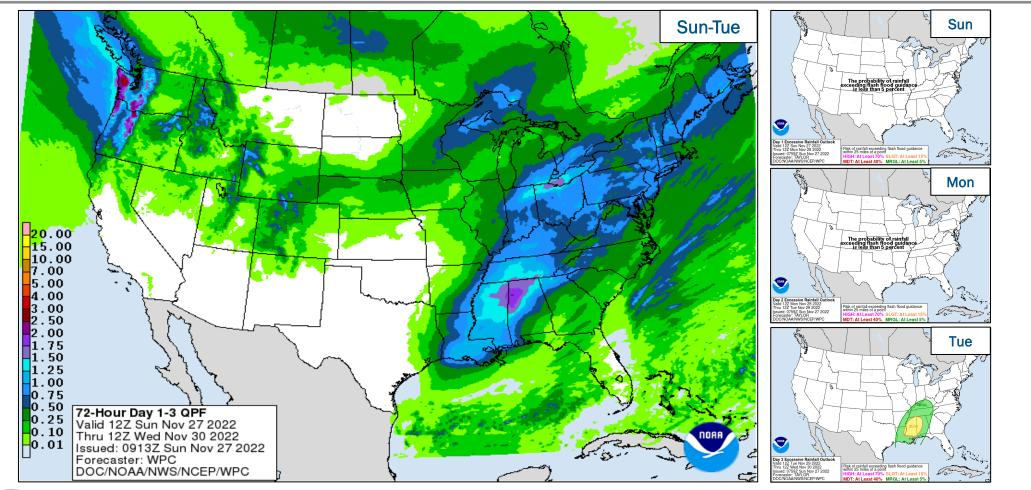


#### **Severe Weather Outlook**



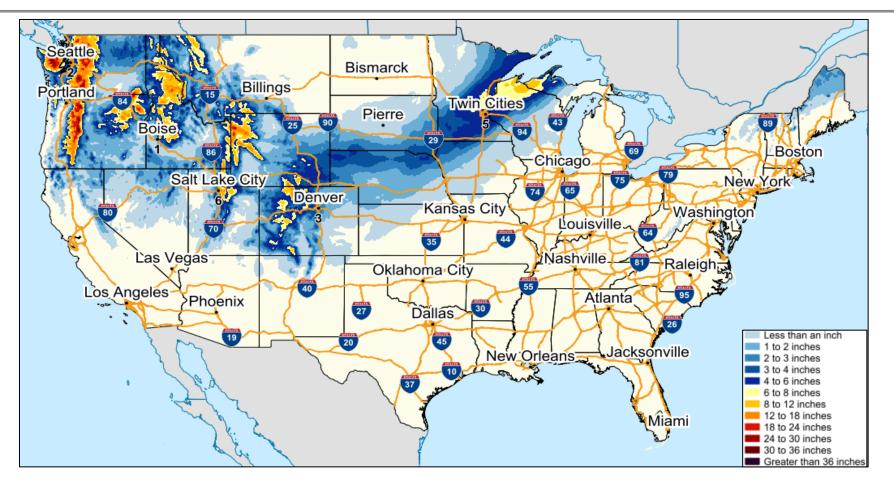


#### **Precipitation & Excessive Rainfall**



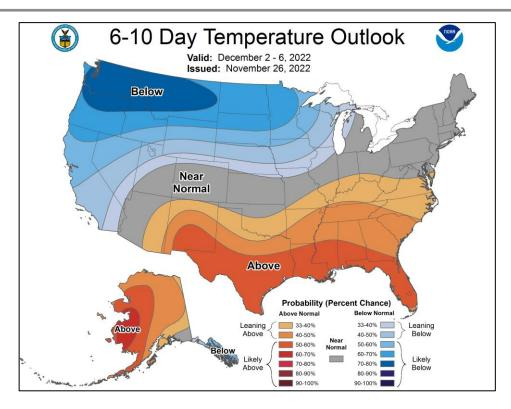


#### **Forecast Snowfall**

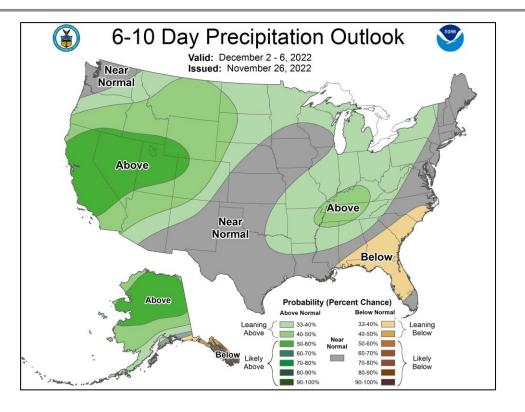




#### Long Range Outlooks – Dec 2-6



6-10 Day Temperature Probability



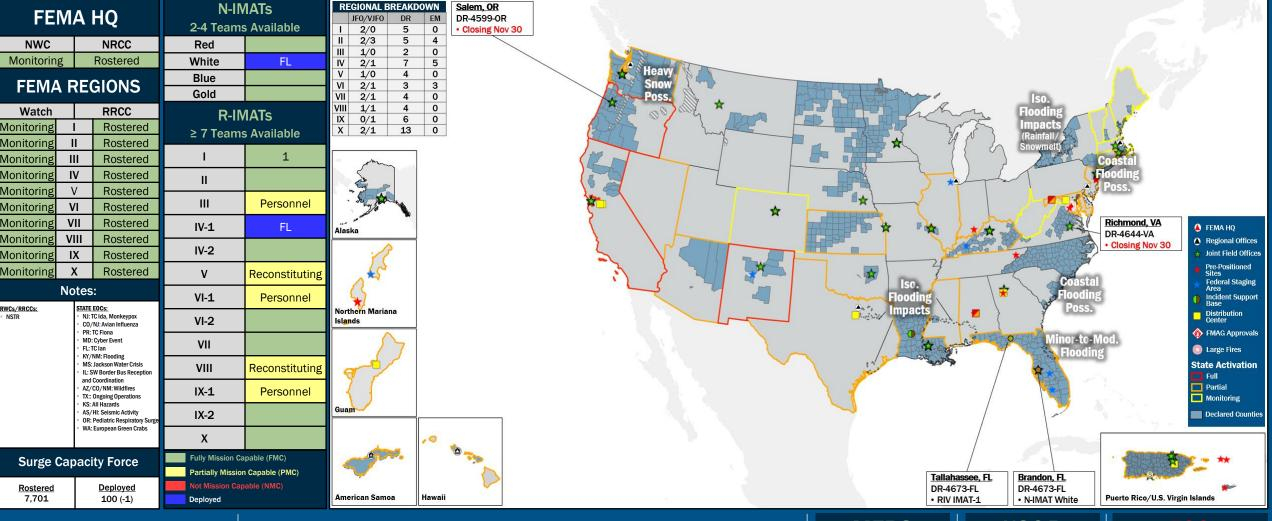
6-10 Day Precipitation Probability



**National Watch Center** 

## **FEMA Common Operating Picture**

1695312SundayJoint FieldVirtual JointMajorEmergencyNovember 27, 2022OfficesField OfficesDisastersDeclarations8:30 a.m. ET



#### **IM Workforce**

13,469 Assigned 4,102 (-23) Unavailable 6,246 (-6) Deployed

23% / 3,121 (+29) Available

IM Cadre Availability < 25% Availability
Civil Rights: 22% (25/116); Disability Integration: 11% (7/64); External Affairs: 21% (105/491); Environmental Planning and Historic Preservation: 19% (165/847); Field Leadership: 12% (17/143);

Environmental Planning and Historic Preservation: 19% (165/847); Field Leadership: 12% (17/143); Hazard Mitigation: 12% (151/1,266); Human Resources: 20% (32/164); Interagency Recovery Coordination: 19% (58/303); Information Technology: 25% (151/603); Logistics: 21% (298/1,392); Operations: 16% (60/369); Public Assistance: 13% (300/2,274); Planning: 10% (48/477); Safety: 13% (10/75); Security: 23% (33/141)

<b>MERS</b> ≥ 66%	<b>US&amp;R</b> ≥ 66%	FCO ≤ 1 Type I
36 Assigned	28 Assigned	51 Assigned
0 Unavailable	3 Unavailable	2 Unavailable
0 Deployed	0 Deployed	44 (26 FCOR) Deployed
36 Available	25 Available	4 Available

### **Joint Preliminary Damage Assessments**

Region	State / Location	Incident	IA	Number o	of Counties	Ctort End
			PA	Requested	Complete	Start – End
IV	FL	Tropical Storm Nicole Nov 7 and continuing	IA	6	6	11/13 - 11/18
			PA	11	10	11/13 - TBD
V	IN	Flooding Sep 3	IA	0	0	N/A
v			PA	3	0	10/18 - TBD
VI	ок	Severe Storms, Tornadoes, and Floods Nov 4 and continuing	IA	0	0	N/A
VI			PA	4	0	11/18 - TBD



### **Declaration Requests in Process – 5**

State / Tribe / Territory – Incident Description	Туре	IA	PA	НМ	Requested
OR – Wildfires and Straight-line Winds	EM		Х		Sep 9
GA – Flooding	DR	Х			Oct 4
WV – Severe Storms, Flooding, Landslides, and Mudslides	DR	Х	Х	Х	Oct 14
UT – Severe Storms and Flooding	DR		Х	Х	Oct 19
CA – Heat Dome and Wildfires	DR	Х	Х	Х	Oct 26





#### Helping people before, during, and after disasters.



Scan to subscribe to this briefing.