FEMA National Watch Center

Daily Operations Briefing

Wednesday, November 23, 2022 8:30 a.m. ET



National Current Ops / Monitoring

New Significant Incidents / Ongoing Ops

No significant incidents / operations

Hazard Monitoring

Heavy snow – Northern Rockies

Disaster Declaration Activity

- Amendment 1 to FEMA-4675-DR-STOF
- Amendment 14 to FEMA-4671-DR-PR
- Amendment 2 to FEMA-4672-DR-AK

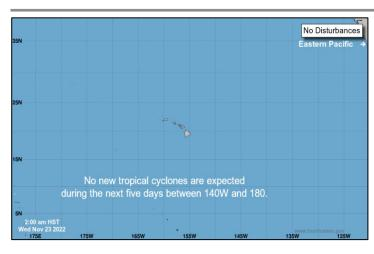
Event Monitoring

No significant events



Tropical Outlook - Five Day

Central Pacific Eastern Pacific Atlantic







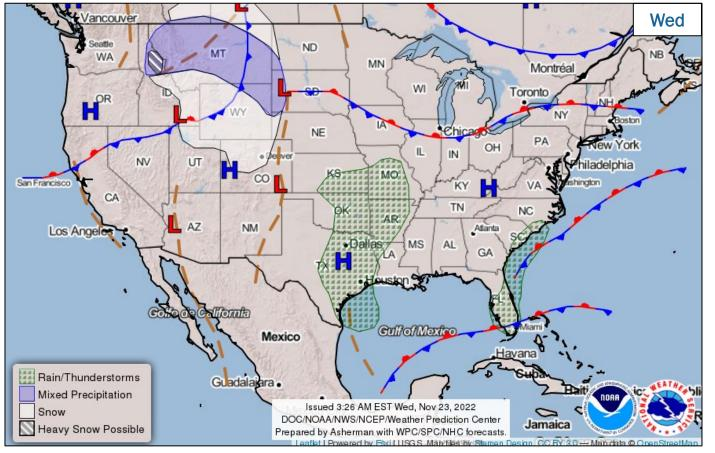
No significant activity

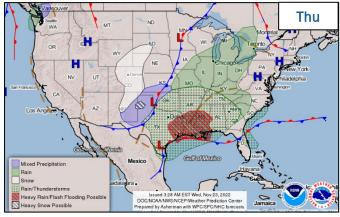
No significant activity

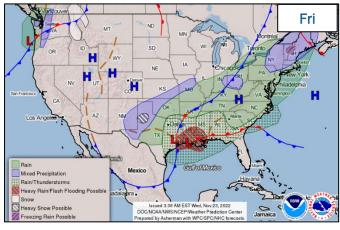
No significant activity



National Weather Forecast

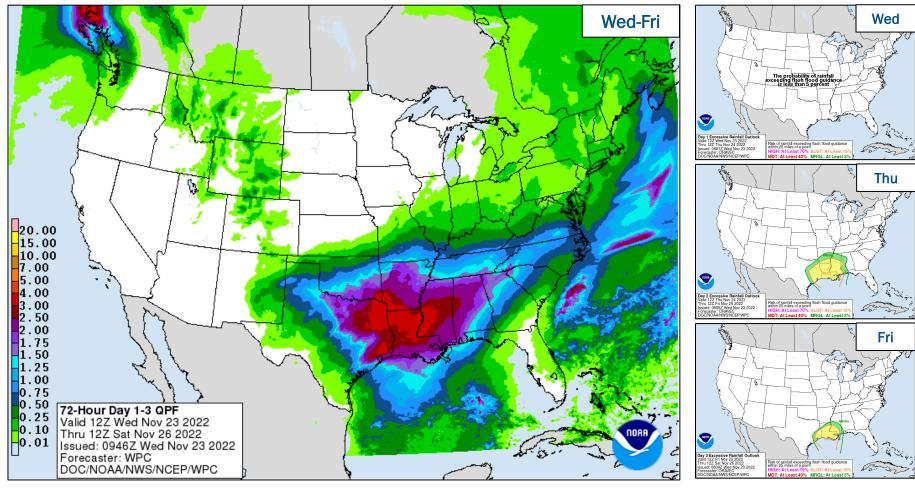






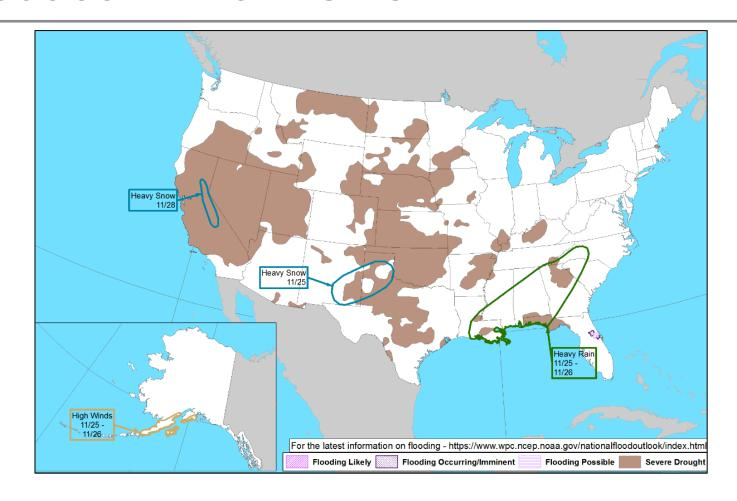


Precipitation & Excessive Rainfall





Hazards Outlook - Nov 25-29

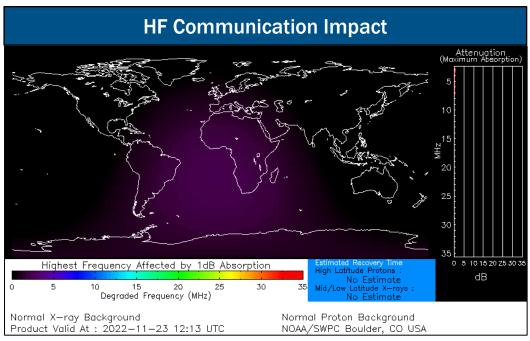





Space Weather Outlook

	Space Weather Activity	Geomagnetic Storms	Geomagnetic Storms Solar Radiation	
Past 24 Hours	None	None	None	None
Next 24 Hours	None	None No		None

For further information on NOAA Space Weather Scales refer to: http://www.swpc.noaa.gov/noaa-scales-explanation For further information on Sunspot Activity refer to: https://www.swpc.noaa.gov/phenomena/sunspotssolar-cycle







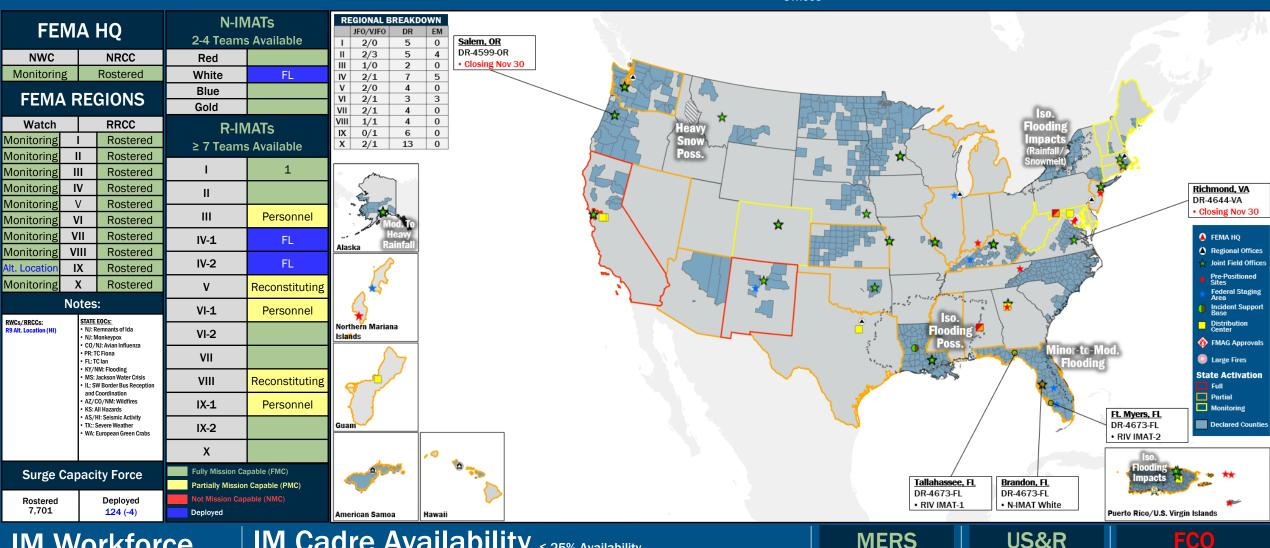
FEMA Common Operating Picture

Virtual Joint Field Offices

Major **Disasters**

Emergency Declarations

Wednesday November 23, 2022 8:30 a.m. ET



IM Workforce

13.467 (-4) Assigned 4,244 (+200) Unavailable 6,297 (+19) Deployed

22% (-1)/ 2.926 (-223) Available

IM Cadre Availability ≤ 25% Availability

Civil Rights: 21% (25/117); Disability Integration: 8% (5/64); External Affairs: 22% (108/491); Environmental Planning & Historic Preservation: 18% (154/847): Field Leadership: 11% (16/143): Hazard Mitigation: 12% (146/1,268); Human Resources: 18% (29/164); Individual Assistance; 21% (541/2,549); Interagency Recovery Coordination: 18% (54/303): Information Technology 24% (142/602): Logistics: 21% (288/1.389): Operations: 16% (59/369); Public Assistance: 13% (286/2,274); Planning: 8% (40/477); Safety: 11% (8/75)

36 Assigned 0 Unavailable 0 Deployed

36 Available

US&R

28 Assigned 3 Unavailable 0 Deployed

25 Available

51 Assigned 2 Unavailable 42 (+1) (26 FCOR) Deployed

7 (-1) Available

Joint Preliminary Damage Assessments

Region State / Location	lusidont	IA	Number o	Chart Frad		
	Location	Incident	PA	Requested	Complete	Start – End
IV	N/ EI	Tropical Storm Nicole	IA	6	6	11/13 - 11/18
IV FL	Nov 7 and continuing	PA	11	10	11/13 - TBD	
V)/ INI	Flooding	IA	0	0	N/A
V IN	Sep 3	PA	3	0	10/18 - TBD	
VI OK	Severe Storms, Tornadoes, and Floods Nov 4 and continuing	IA	0	0	N/A	
		PA	4	0	11/18 - TBD	



Declaration Amendments

Declaration	Number	Issued	Action
FEMA-4675-DR-STOF	1	Nov 22	Closes the incident period effective November 4, 2022
FEMA-4671-DR-PR 14 Nov 22 Adds 14 municipalities for permanent work [Categorie program		Adds 14 municipalities for permanent work [Categories C-G] under the Public Assistance program	
FEMA-4672-DR-AK	2	Nov 21	Adds 1 REAA for Public Assistance (all Categories) Adds 4 REAAs for debris removal [Category A] and permanent work [Categories C-G] under the Public Assistance program



Declaration Requests in Process - 5

State / Tribe / Territory - Incident Description				НМ	Requested
OR – Wildfires and Straight-line Winds	EM		Х		Sep 9
GA – Flooding	DR	Х			Oct 4
WV – Severe Storms, Flooding, Landslides, and Mudslides	DR	Х	Х	Х	Oct 14
UT – Severe Storms and Flooding	DR		Х	Х	Oct 19
CA - Heat Dome and Wildfires	DR	Х	Х	Х	Oct 26





Helping people before, during, and after disasters.



Scan to subscribe to this briefing.