FEMA National Watch Center **Daily Operations Briefing** Wednesday, November 22, 2023 8:30 a.m. ET

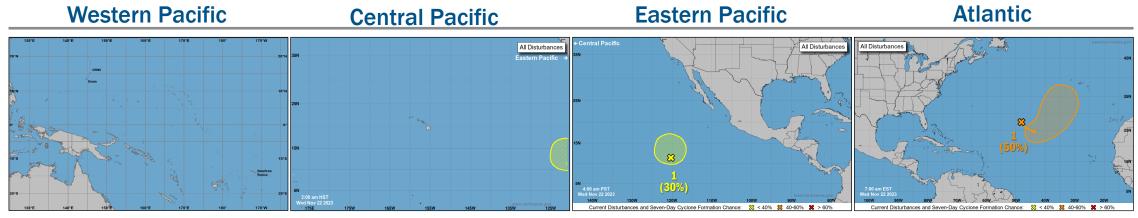


National Current Ops / Monitoring

 New Significant Incidents / Ongoing Ops No significant incidents / operations 	 Hazard Monitoring Freezing Rain - Northeast Heavy Snow - Northeast Mixed Precipitation - Pacific Northwest to the Northern Plains, and the Southern Appalachians to the Northeast Tropical Activity Atlantic: Disturbance 1: Med (50%) Eastern Pacific: Disturbance 1: Low (30%)
 Disaster Declaration Activity Major Disaster Declaration Approval – California 	 Event Monitoring No significant events



Tropical Outlook



- No areas of concern for Guam, the Commonwealth of the Northern Mariana Islands or American Samoa
- No tropical cyclones expected during the next 7 days; see Eastern Pacific Disturbance 1 for details

Disturbance 1: (As of 7:00 a.m. ET)

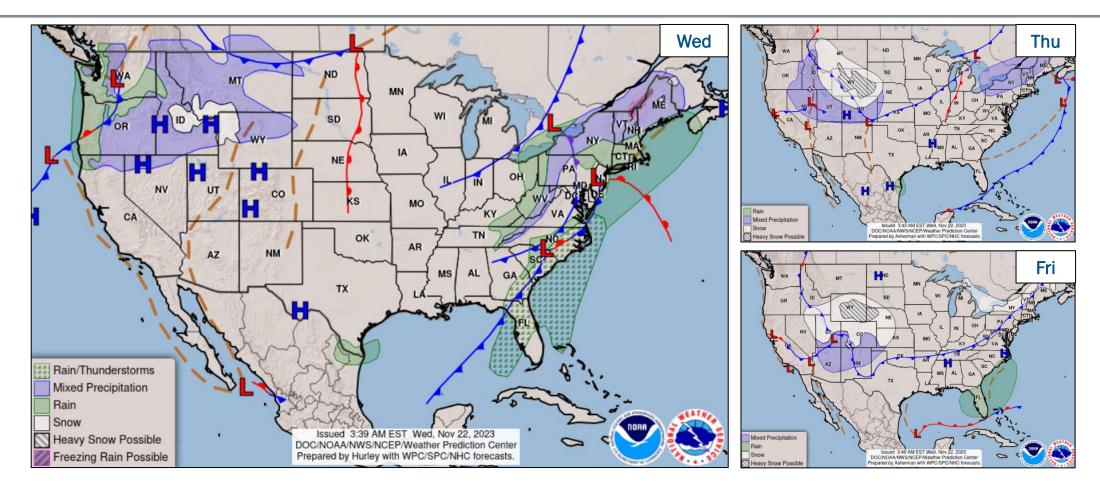
- Located SSW of the southern tip of Baja California
- Forecast to become less conducive for development by this weekend or early next week
- Formation chance: 48-hour Low (30%);
 7-day Low (30%)

Disturbance 1: (As of 7:00 a.m. ET)

- Located over central subtropical Atlantic
- Conditions appear conducive to gradually acquire tropical or subtropical characteristics
- Formation chance: 48-hour Low (20%);
 7-day Medium (50%)



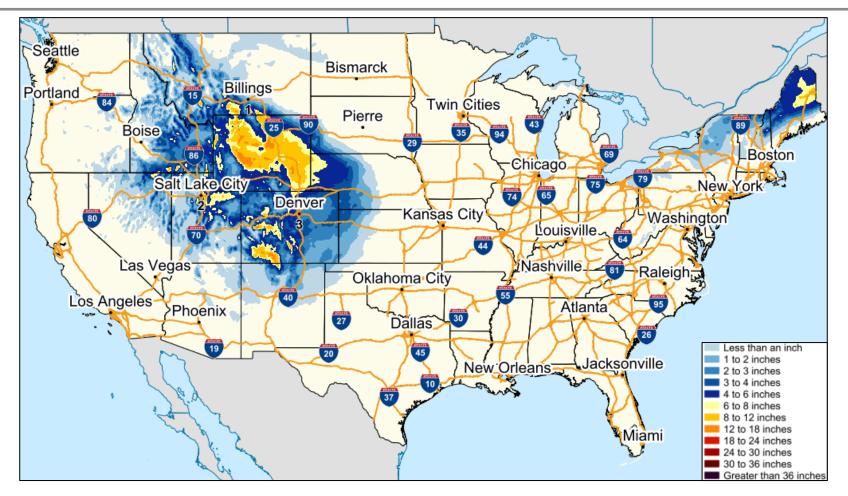
National Weather Forecast





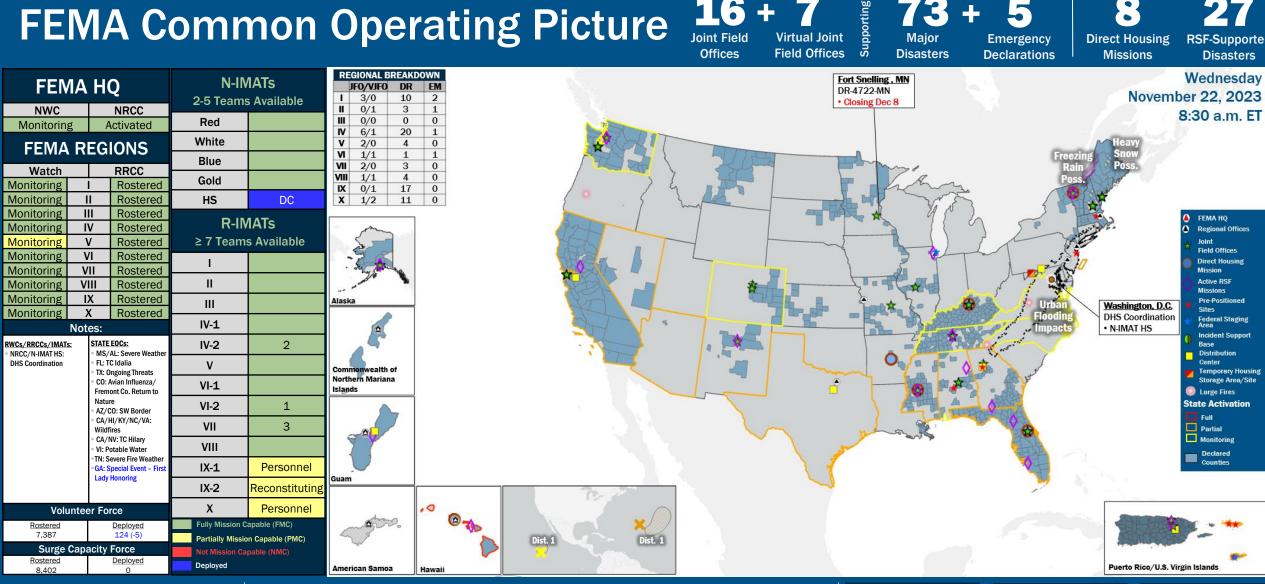
National Watch Center

Snowfall Forecast





FEMA Common Operating Picture



16 +

Virtual Joint

Major

Emergency

Joint Field

IM Workforce

13,679 (-3) Assigned 4.502 (+48) Unavailable 5,136 (+32) Deployed

30% / 4,041 (-83) Available

IM Cadre Availability 12 Cadres \leq 25% Availability

Disability Integration: 20% (11/54); Environmental Planning and Historic Preservation: 17% (139/817); Field Leadership: 13% (19/146); Hazard Mitigation: 19% (232/1,215); Human Resources: 19% (33/178); Interagency Recovery Coordination: 18% (52/291); Logistics: 24% (364/1,506); Operations: 15% (53/349); Public Assistance: 11% (244/2,191); Planning 13% (63/463); Safety: 16% (13/82); Security: 20% (25/129)

MERS > 66%	US&R > 66%	FCO ≤ 1 Type I
36 Assigned 0 Unavailable 0 Deployed	28 Assigned 1 Unavailable 0 Deployed	50 Assigned 8 Unavailable 37 (23 FCOR) Deployed
36 Available	27 Available	5 Available

Direct Housing

RSF-Supported

Joint Preliminary Damage Assessments

Region State / Location	Incident	IA	Number o	Chart End		
		PA	Requested	Complete	Start – End	
		Flooding	IA	2	2	10/10 - 10/27
I MA Sep 11-13	Sep 11-13	PA	4	2	10/10 - TBD	
Sep 28-30	Severe Storms and Flooding	IA	0	0	NA	
	Sep 28-30	PA	5	4 (+4)	11/9 – TBD	
II	DD	Severe Storms and Flooding	IA	1	0	11/8 – TBD
PR OUVER	Oct 26-31	PA	1	1	11/8 - 11/14	
	Flooding	Flooding	IA	5	5	9/19 - 9/21
III WV	Aug 28-30	PA	3	2	10/16 - TBD	



Declaration Approval – California

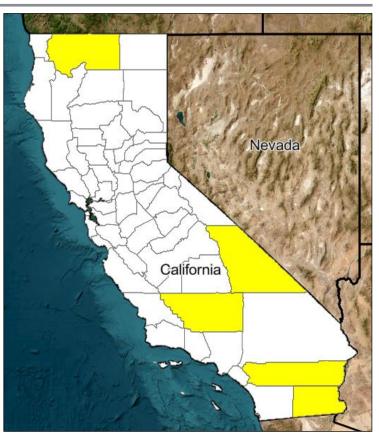
Declaration: Major Disaster – FEMA-4750-DR-CA Date Requested: Sept 14

Date Approved: Nov 21 Incident: Tropical Storm Hilary Incident Period: Aug 19-21

Provides:

- PA: 5 counties
- Hazard Mitigation: Statewide

FCO: Andrew F. Grant







National Watch Center

Declaration Requests in Process – 11

State / Tribe / Territory – Incident Description	Туре	IA	PA	HM	Requested
MI – Flooding (Appeal)	DR		Х	Х	Jun 15
OH – Train Derailment	DR	Х	Х	Х	Jul 3
UT – Flooding	DR		Х	Х	Aug 11
Inupiat Community of the Arctic Slope (ICAS) – Severed Undersea Fiber Optic Line (Appeal)	EM		Х		Aug 23
NH – Severe Winter Storm and Snowstorm (Appeal)	DR		Х	Х	Sep 6
CA – Tropical Storm Hilary – APPROVED	DR		Х	Х	Sep 14
WA – Wildfires	DR	Х	Х	Х	Oct 4
MI – Severe Storms, Tornadoes, and Flooding	DR	Х	Х	Х	Oct 18
KY – Severe Storms, Tornadoes, Straight-Line Winds, and Flooding (Appeal)	DR	Х		Х	Oct 23
WV – Severe Storms, Flooding, Landslides, and Mudslides	DR	Х		Х	Oct 25
RI – Severe Storms, Flooding, and Tornadoes	DR	Х			Nov 8
PA – Severe Storms and Flooding	DR	Х	Х	Х	Nov 9





Helping people before, during, and after disasters.



Scan to subscribe to this briefing.