# FEMA National Watch Center Daily Operations Briefing

## Saturday, November 19, 2022 8:30 a.m. ET



# **National Current Ops / Monitoring**

<ul> <li>New Significant Incidents / Ongoing Ops</li> <li>No significant incidents / operations</li> </ul>	<ul> <li>Hazard Monitoring</li> <li>Heavy snow – Great Lakes</li> </ul>
Disastar Declaration Activity	
<ul> <li>Disaster Declaration Activity</li> <li>No new declaration activity</li> </ul>	<ul> <li>Event Monitoring</li> <li>No significant events</li> </ul>

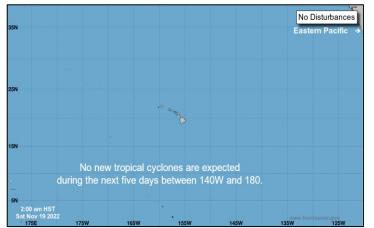


# **Tropical Outlook – Five Day**

**Central Pacific** 

**Eastern Pacific** 

**Atlantic** 



No significant activity



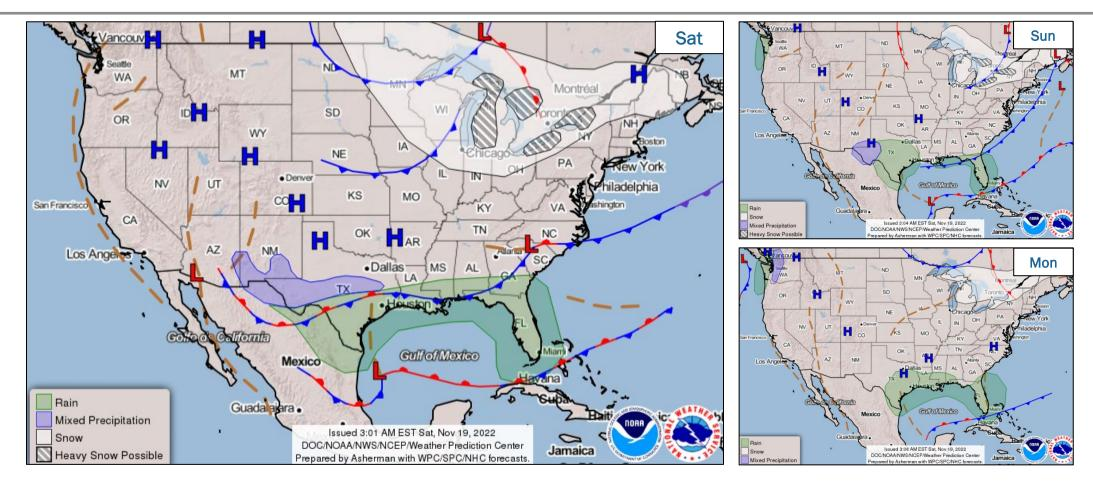
No significant activity



No significant activity



#### **National Weather Forecast**





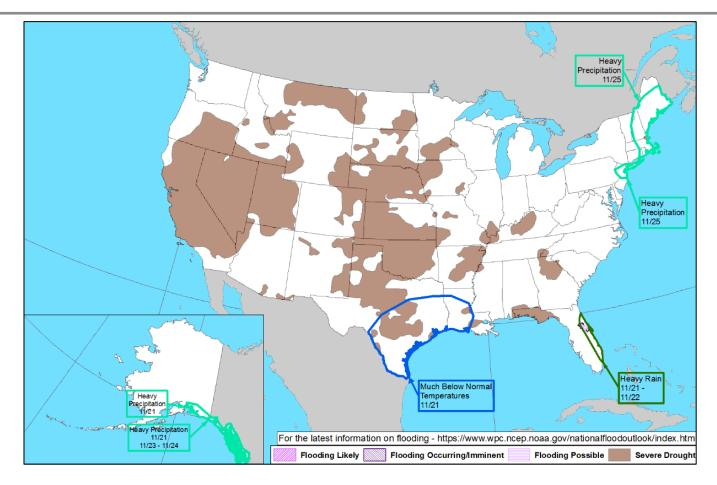
**National Watch Center** 

#### **Forecast Snowfall**





#### Hazards Outlook – Nov 21-25

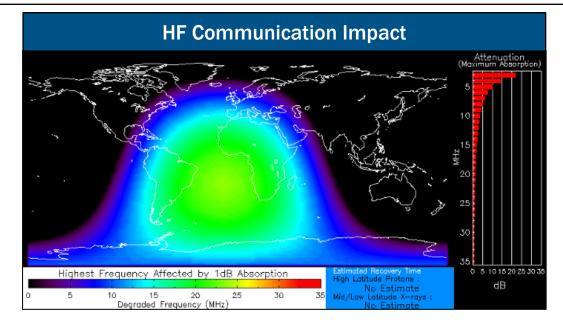





#### **Space Weather Outlook**

	Space Weather Activity	Geomagnetic Storms	Solar Radiation	Radio Blackouts		
Past 24 Hours	None	None	None	None		
Next 24 Hours	Minor	G1	None	None		
For further information on NOAA Space Weather Scales refer to: http://www.swpc.noaa.gov/noaa-scales-explanation						

For further information on Sunspot Activity refer to: https://www.swpc.noaa.gov/phenomena/sunspotssolar-cycle

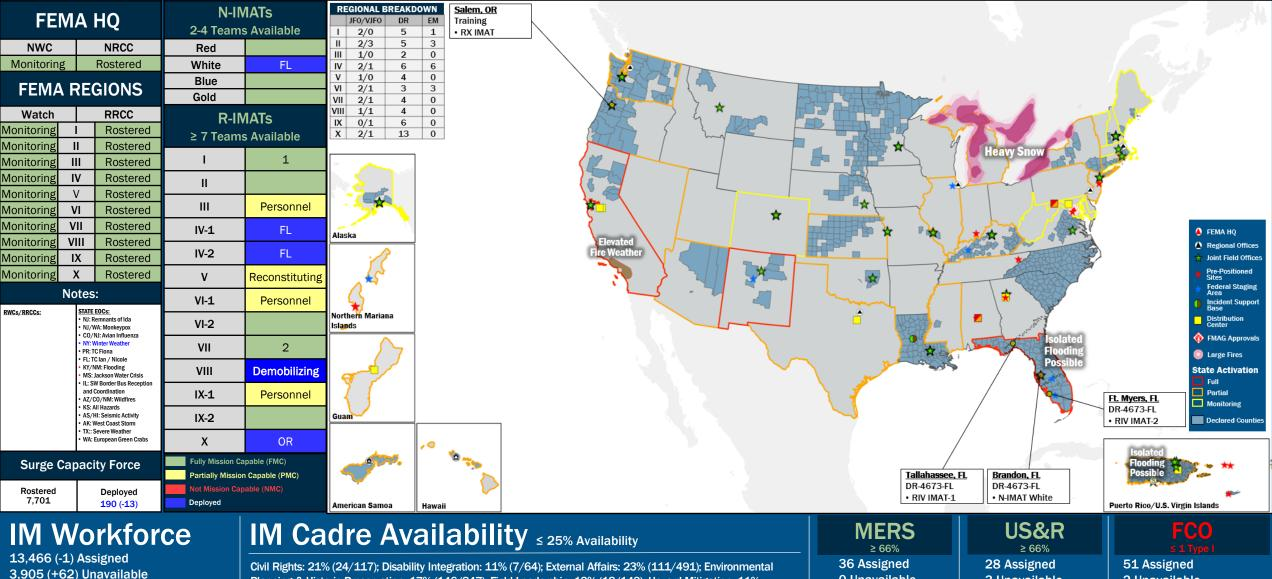






#### **FEMA Common Operating Picture**

1595213SaturdayJoint Field<br/>OfficesVirtual Joint<br/>Field Offices5213November 19, 2022Major<br/>DisastersDisastersDeclarations8:30 a.m. ET



3,905 (+62) Unavailab 6,492 (-133) Deployed

# Civil Rights: 21% (24/117); Disability Integration: 11% (7/64); External Affairs: 23% (111/491); Environmental Planning & Historic Preservation: 17% (146/847); Field Leadership: 13% (18/143); Hazard Mitigation: 11% (144/1,271); Human Resources: 20% (33/165); Interagency Recovery Coordination: 19% (57/303); Information Technology: 25% (152/602); Logistics: 20% (270/1,381); Operations: 16% (59/369); Public Assistance: 13% (298/2,280); Planning: 10% (48/477); Safety: 12% (9/75); Security: 23% (33/141)

MERS	US&R	FCO
≥ 66%	≥ 66%	
36 Assigned	28 Assigned	51 Assigned
0 Unavailable	3 Unavailable	2 Unavailable
0 (-1) Deployed	0 Deployed	42 (26 FCOR) Deployed
36 (+1) Available	25 Available	7 Available

#### **Joint Preliminary Damage Assessments**

Region	State /	Incident	IA	Number o		
	Location		PA	Requested	Complete	Start – End
IV		Tropical Storm Nicole	IA	6	5	11/13 - TBD
IV FL Nov 7 and continuing	Nov 7 and continuing	PA	9	5	11/13 - TBD	
V IN	Flooding	IA	0	0	N/A	
	Sep 3	PA	3	0	10/18 - TBD	
VI OK	Severe Storms, Tornadoes, and Floods	IA	0	0	N/A	
	UN	Nov 4 and continuing	PA	4	0	11/18 - TBD
IX Havasupai Tribe	ai Flooding	IA	0	0	N/A	
	Tribe	ibe Oct 1-2	PA	1	1	11/14 - 11/18



#### **Declaration Requests in Process – 6**

State / Tribe / Territory – Incident Description	Туре	IA	PA	НМ	Requested
OR – Wildfires and Straight-line Winds	EM		Х		Sep 9
GA – Flooding	DR	Х			Oct 4
WV – Severe Storms, Flooding, Landslides, and Mudslides	DR	Х	Х	Х	Oct 14
UT – Severe Storms and Flooding	DR		Х	Х	Oct 19
CA – Heat Dome and Wildfires	DR	Х	Х	Х	Oct 26
SC – Hurricane lan	DR	Х	Х	Х	Oct 31





#### Helping people before, during, and after disasters.



Scan to subscribe to this briefing.