FEMA National Watch Center

Daily Operations Briefing

Thursday, November 9, 2023 8:30 a.m. ET



National Current Ops / Monitoring

| New Significant Incidents | / Ongoing Ops |
|----------------------------------|---------------|
| | |

No significant incidents / operations

Hazard Monitoring

- Mixed Precipitation Pacific Northwest and California to the Southern Plains and the Upper Mississippi Valley to the Northeast
- Freezing Rain Northeast
- Critical Fire Weather California

Disaster Declaration Activity

Request: Major Disaster Declaration – IL

Event Monitoring

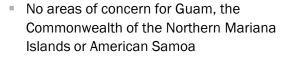
No significant events



Tropical Outlook

Western Pacific Central Pacific Eastern Pacific Atlantic

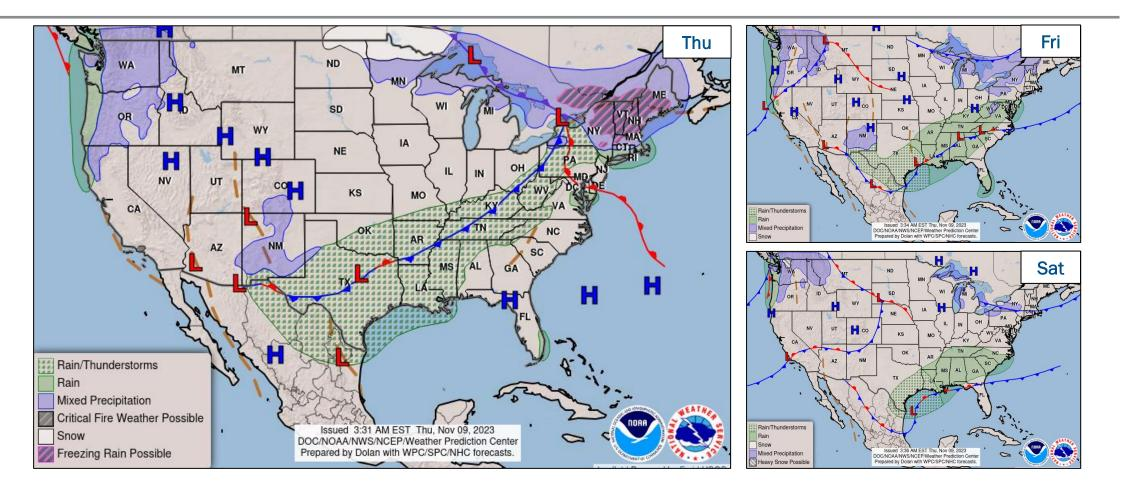
| All Disturbances | Central Pacific | Centr



- No tropical cyclones expected during the next 7 days
- No tropical cyclones expected during the next 7 days
- No tropical cyclones expected during the next 7 days

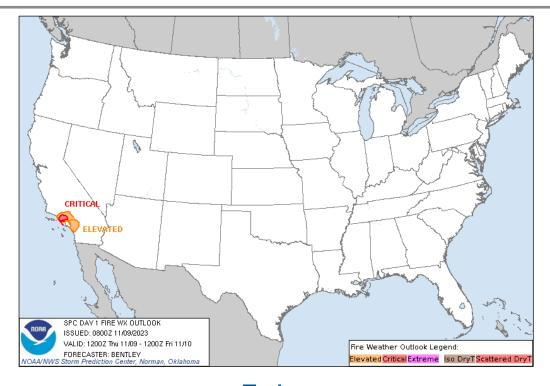


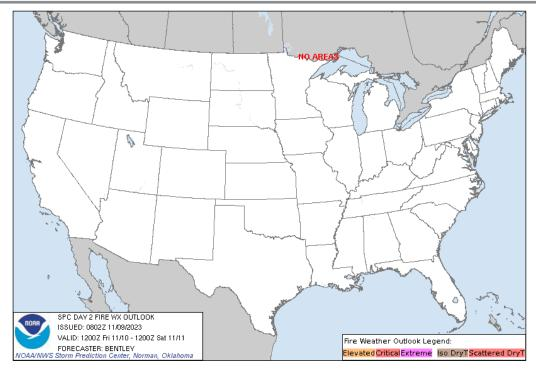
National Weather Forecast





Fire Weather Outlook



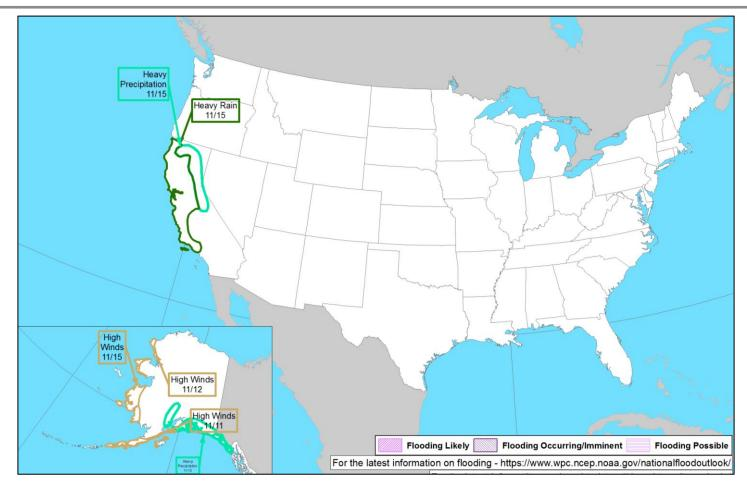


Today

Tomorrow



Hazards Outlook - Nov 11-15





FEMA Common Operating Picture

L8 + 7

Field Offices

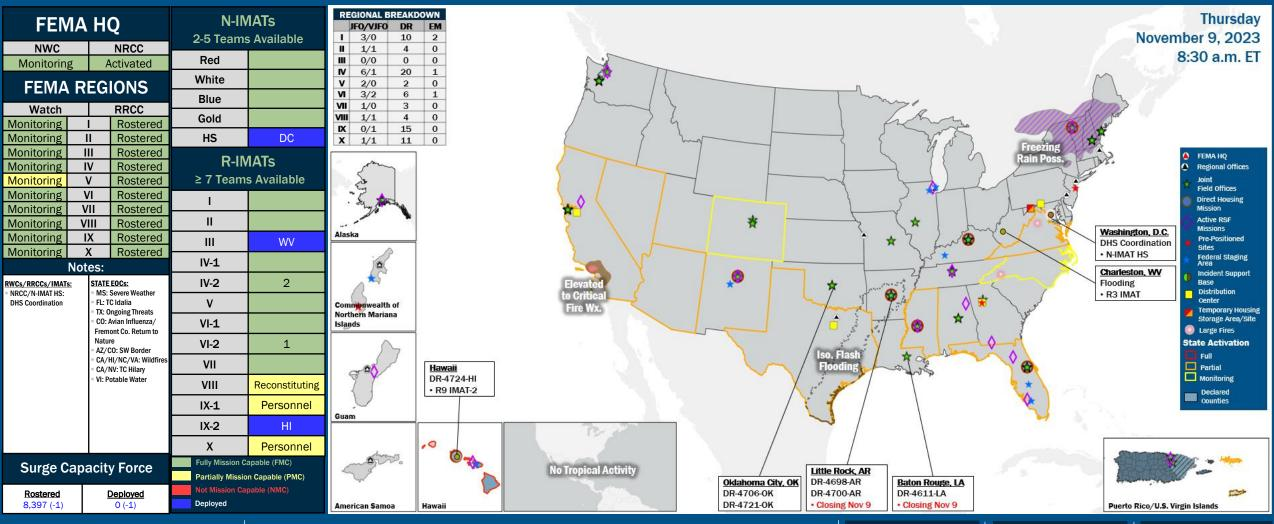
Offices

N Dis

Major Emergency
Disasters Declarations

Direct Housing Missions

RSF-Supported
Disasters



IM Workforce

13,631(+9) Assigned 4,226 (-26) Unavailable 5,667 (+51) Deployed

27% (-1) / 3,738 (-16) Available

IM Cadre Availability 13 Cadres ≤ 25% Availability

Civil Rights: 24% (33/138); Disability Integration: 17% (9/54);

Environmental Planning and Historic Preservation: 18% (145/818); Field Leadership: 11% (15/137);

Hazard Mitigation: 17% (208/1,215); Human Resources: 20% (36/179);

Interagency Recovery Coordination: 19% (56/291); Logistics: 23% (347/1,518); Operations: 16% (57/346); Public Assistance: 11% (236/2,196); Planning 13% (62/465); Safety: 18% (15/82); Security: 20% (27/134)

MERS

36 Assigned 0 Unavailable

0 Unavailable 0 Deployed

36 Available

US&R

28 Assigned 1 Unavailable 0 Deployed

27 Available

FCC < 1 Type

50 Assigned 9 Unavailable 36 (26 FCOR) Deployed

5 Available

Joint Preliminary Damage Assessments

| Region | State / Location | Incident | IA | Number o | Chart Frad | |
|--------|--------------------------|-----------------------|----|-----------|------------|---------------|
| | | | PA | Requested | Complete | Start – End |
| I | MA | Flooding Sep 11-13 | IA | 2 | 2 | 10/10 - 10/27 |
| | | | PA | 4 | 0 | 10/10 - TBD |
| III | PA | Flooding | IA | 1 | 1 | 10/2 - 10/4 |
| | | Sep 9-10 | PA | 3 | 0 | 9/28 - TBD |
| | WV Flooding Aug 28-30 | Flooding | IA | 5 | 5 | 9/19 - 9/21 |
| | | Aug 28-30 | PA | 4 | 0 | 10/16 - TBD |



Declaration Request – Illinois

Declaration Type: Major Disaster – IL

Requested: Nov 7

Incident: Severe Storms and Flooding

Incident Period: Sep 17-18

Requested:

IA: 1 county

Hazard Mitigation: Statewide



IA



Declaration Requests in Process – 12

| State / Tribe / Territory - Incident Description | Туре | IA | PA | НМ | Requested |
|---|------|----|----|----|-----------|
| MI – Flooding (Appeal) | DR | | Х | Х | Jun 15 |
| OH – Train Derailment | DR | Χ | Χ | Х | Jul 3 |
| UT – Flooding | DR | | Х | Х | Aug 11 |
| AR – Severe Storms and Flooding | DR | Х | Х | Х | Aug 22 |
| Inupiat Community of the Arctic Slope (ICAS) – Severed Undersea Fiber Optic Line (Appeal) | EM | | Х | | Aug 23 |
| NH - Severe Winter Storm and Snowstorm (Appeal) | DR | | Х | Х | Sep 6 |
| CA – Tropical Storm Hilary | DR | | Х | Х | Sep 14 |
| WA - Wildfires | DR | Χ | Х | Х | Oct 4 |
| MI – Severe Storms, Tornadoes, and Flooding | DR | Χ | Х | Х | Oct 18 |
| KY – Severe Storms, Tornadoes, Straight-Line Winds, and Flooding (Appeal) | DR | Х | | Х | Oct 23 |
| WV – Severe Storms, Flooding, Landslides, and Mudslides | DR | Х | | Х | Oct 25 |
| IL – Severe Storms and Flooding | DR | X | | X | Nov 7 |





Helping people before, during, and after disasters.



Scan to subscribe to this briefing.