#### **FEMA National Watch Center**

# Daily Operations Briefing

Monday, November 6, 2023 8:30 a.m. ET



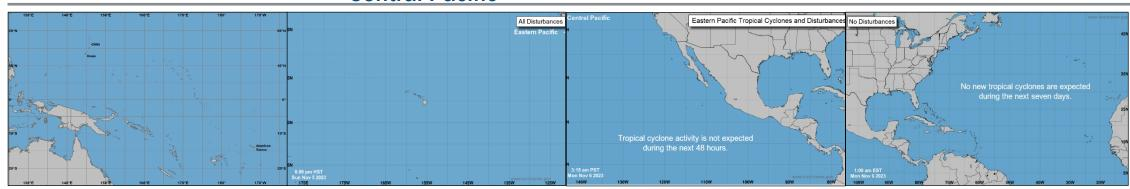
## **National Current Ops / Monitoring**

New Significant Incidents / Ongoing Ops  No significant incidents / operations	<ul> <li>Hazard Monitoring</li> <li>Mixed precipitation – California, Pacific Northwest to the Northern Plains, and Great Lakes to the Northeast</li> </ul>
<ul> <li>Disaster Declaration Activity</li> <li>No new declaration activity</li> </ul>	<ul><li>Event Monitoring</li><li>No significant events</li></ul>



### **Tropical Outlook**

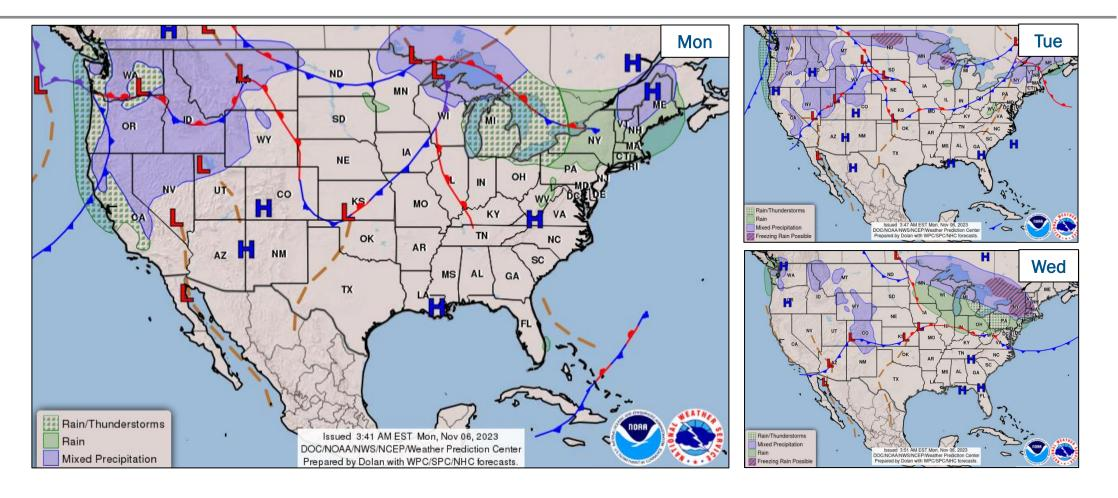
Western Pacific Central Pacific Eastern Pacific Atlantic



- No areas of concern for Guam, the Commonwealth of the Northern Mariana Islands or American Samoa
- No tropical cyclones expected during the next 7 days
- No tropical cyclones expected during the next 7 days
- No tropical cyclones expected during the next 7 days

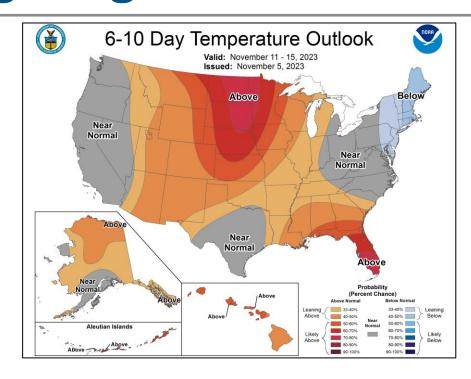


### **National Weather Forecast**

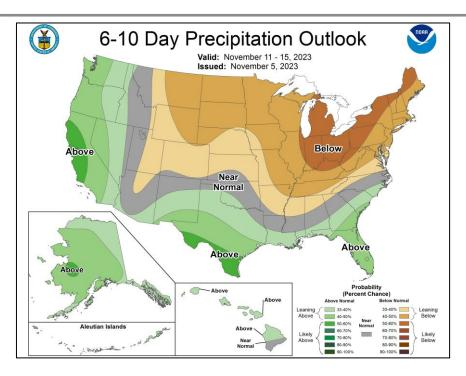




### **Long Range Outlooks - Nov 11-15**



6-10 Day Temperature Probability



6-10 Day Precipitation Probability



### **FEMA Common Operating Picture**

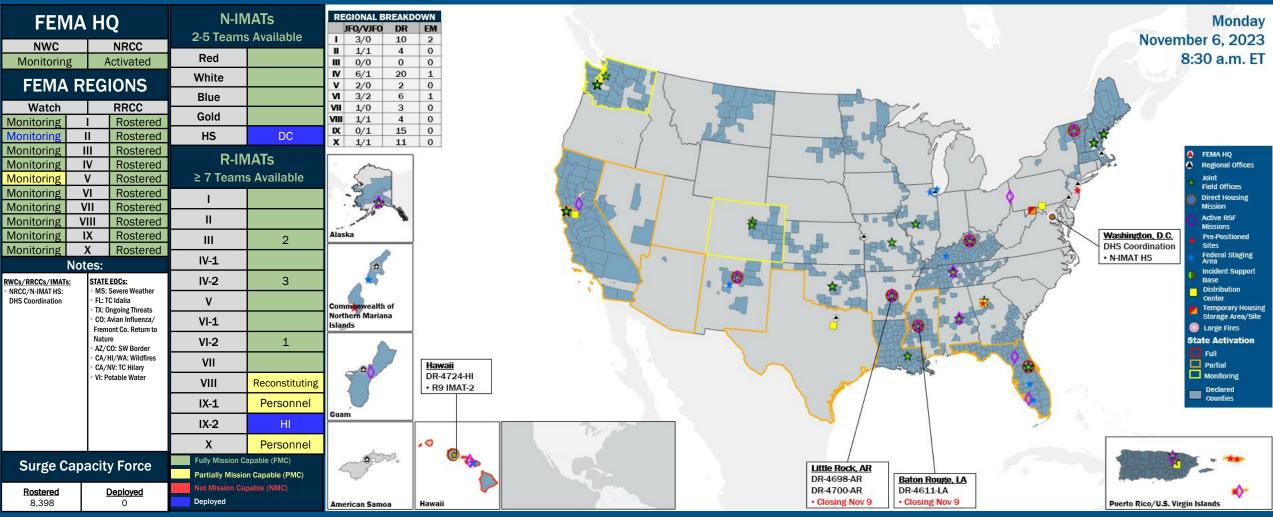
Field Offices

Offices

**Disasters** 

**Emergency Declarations**  **Direct Housing** Missions

**RSF-Supported Disasters** 



#### **IM Workforce**

13.621 Assigned 4,248 (-6) Unavailable 5,671 (-44) Deployed

27% / 3,702 (+50) Available

#### IM Cadre Availability 13 (-1) Cadres ≤ 25% Availability

Civil Rights: 24% (34/139); Disability Integration: 17% (9/54); Environmental Planning and Historic Preservation: 17% (141/811); Field Leadership: 12% (16/137); Hazard Mitigation: 17% (207/1.214); Human Resources: 22% (38/175); Interagency Recovery Coordination: 19% (56/289); Logistics: 22% (338/1,511); Operations: 16% (55/343); Public Assistance: 11% (239/2,187); Planning 13% (59/466); Safety: 17% (14/81); Security: 11% (15/134)

#### **MERS**

36 Assigned 0 Unavailable

0 Deployed

36 Available

#### **US&R**

28 Assigned 1 Unavailable 0 Deployed

27 Available

50 Assigned 10 Unavailable 34 (26 FCOR) Deployed

6 Available

### **Joint Preliminary Damage Assessments**

Region	State / Location	Incident	IA	Number o	Chart Fred	
			PA	Requested	Complete	Start – End
	Flooding	Flooding	IA	2	2	10/10 - 10/27
'	MA	Sep 11-13	PA	4	0	10/10 - TBD
	Flooding	IA	1	1	10/2 - 10/4	
PA	Sep 9-10	PA	3	0	9/28 - TBD	
WV	\A\\ /	Flooding	IA	5	5	9/19 - 9/21
	Aug 28-30	PA	4	0	10/16 - TBD	



### **Declaration Requests in Process – 11**

State / Tribe / Territory - Incident Description	Туре	IA	PA	НМ	Requested
MI – Flooding (Appeal)	DR		Х	Х	Jun 15
OH – Train Derailment	DR	Χ	X	Х	Jul 3
UT – Flooding	DR		Х	Х	Aug 11
AR – Severe Storms and Flooding	DR	Χ	Х	Х	Aug 22
Inupiat Community of the Arctic Slope (ICAS) – Severed Undersea Fiber Optic Line (Appeal)	EM		Х		Aug 23
NH - Severe Winter Storm and Snowstorm (Appeal)	DR		Х	Х	Sep 6
CA – Tropical Storm Hilary	DR		Х	Х	Sep 14
WA - Wildfires	DR	Χ	Х	Х	Oct 4
MI – Severe Storms, Tornadoes, and Flooding	DR	Х	Х	Х	Oct 18
KY – Severe Storms, Tornadoes, Straight-Line Winds, and Flooding (Appeal)	DR	Х		Х	Oct 23
WV – Severe Storms, Flooding, Landslides, and Mudslides	DR	Χ		Х	Oct 25





Helping people before, during, and after disasters.



Scan to subscribe to this briefing.