The Disaster Center is dedicated to the idea that disaster mitigation is cost effective and individuals pursuing their own interest are the greatest potential force for disaster reduction.

Please consider making a small donation to the Disaster Center



When disaster mitigation is cost effective, we are on the road to bringing disasters to an end.



# FEMA

# **Daily Operations Briefing**

Tuesday, October 29, 2019 8:30 a.m. EDT

# National Current Operations & Monitoring



### **Significant Incidents or Threats:**

- CA Wildfires Kincade Fire, Getty Fire
- Extreme fire weather CA
- Winter Storm Warning Northern Central Rockies

### **Tropical Activity:**

- Atlantic: Disturbance 1: Low (30%)
- Eastern Pacific: Disturbance 1: Low (20%)
- Central Pacific: No new tropical cyclones expected during the next five days
- Western Pacific: No activity affecting U.S. interests

### **Declaration Activity:**

- Major Disaster Declaration Request South Dakota
- Amendment No. 1 to FEMA-4455-DR-WV

### Wildfires – CA



#### Situation:

 The Getty Fire began October 28, 2019 and is burning near UCLA, the Getty Museum, several schools, and a nursing home in and around the Los Angeles communities of Bel Air, Brentwood, Mandeville, Crestwood Hills, and Westgate (combined pop 20k); 656 acres burned; 5% contained

**Lifeline Impacts:** (Region IX SLB and FAMWEB)

### Safety and Security:

· Mandatory evacuations:

Kincade Fire: 189,980 people and 3 tribes in Sonoma County

• Getty Fire: 16,494 people

#### Food, Water, Shelter:

Shelters: (ESF-6 as of 6:10 a.m. EST 10/29)

Kincade Fire: 16 (-1) open with 2,827 (-409) occupants

· Getty fire: 4 open with 19 occupants

#### Energy: (Eagle-I as of 7:30 a.m. EST 10/29)

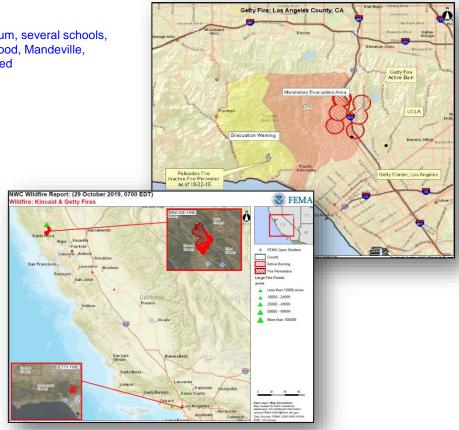
• 441,000 precautionary planned outage possible up to 1 million residents

#### State/Local Response

- CA FOC at Full Activation
- · Governor declared a statewide emergency
- National Guard has been activated

#### FEMA/Federal Response:

- FMAG FEMA-5295-FM-CA approved October 24 for Kincade
- FMAG FEMA-5297-FM-CA approved October 28 for Getty
- · Region IX RWC at Steady State, continues to monitor
- Region IX IMAT- 1, select ESFs, and 2 LNOs deployed to CA EOC
- ISB/SMT and MERS deployed to CA
- NWC at Steady State, continues to monitor



# Wildfire Summary



Fire Name		Acres	Percent		Structures (Homes / Other)		Other)	Fatalities /	
(County, ST)	FMAG #	Burned	Contained	Evacuations	Threatened	Damaged	Destroyed	Injuries	
Kincade	5295-FM-CA	74,324 (+8,093)	15% (+10)	M: 185,980 V: 0	H: 80,595 (+10,020)	H: 12 (+2)	H: 58 (+17)	F: 0	
(Sonoma, CA)	02001101071	74,024 (10,000)	1070 (110)	V: 0	O: 9,420 (+160)	O: 8 (+2)	O: 65 (+10)	l: 1	
Getty	5297-FM-CA	656	5%	M: 16,494	H: 7,091	H: 6	H: 8	F: 0	
(Los Angeles, CA)	1 3291-FIVI-CA	000	3%	V: 0	O: 2	O: 0	O: 0	I: 0	

# Tropical Outlook – Five Day





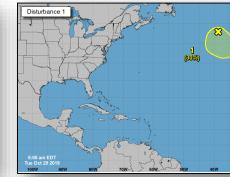




Eastern Pacific

#### Disturbance 1 (As of 8:00 a.m. EDT)

- Several hundred miles S of the coast of Mexico
- Formation chance through 48 hours: Low (10%)
- Formation chance through 5 days: Low (20%)



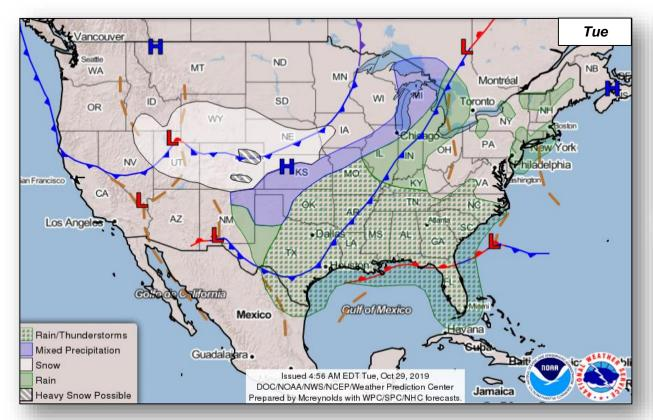
### Atlantic

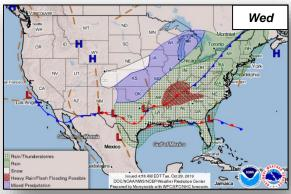
#### Disturbance 1 (As of 8:00 a.m. EDT)

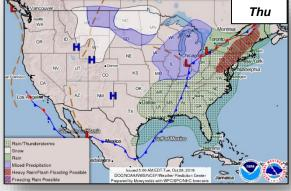
- Several hundred miles WNW of the Azores
- Formation chance through 48 hours: Low (20%)
- Formation chance through 5 days: Low (30%)

### National Weather Forecast



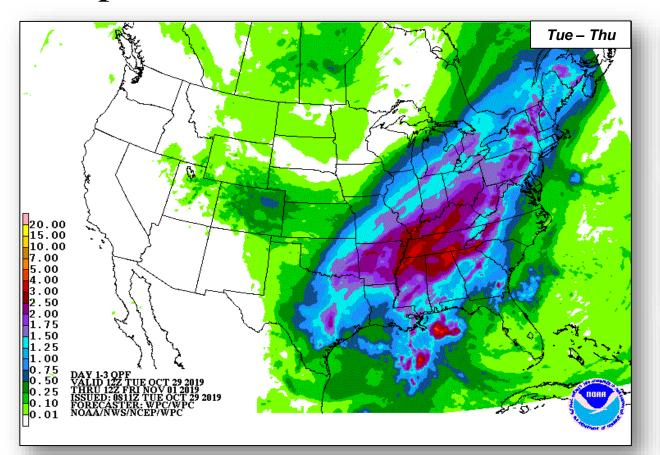






# Precipitation & Excessive Rainfall











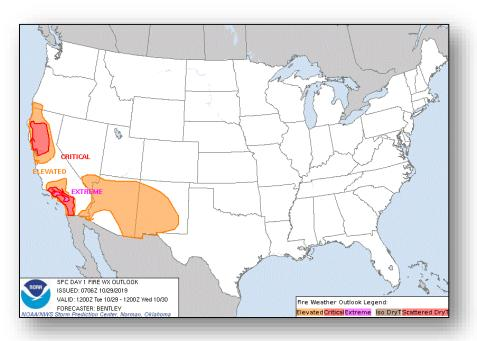


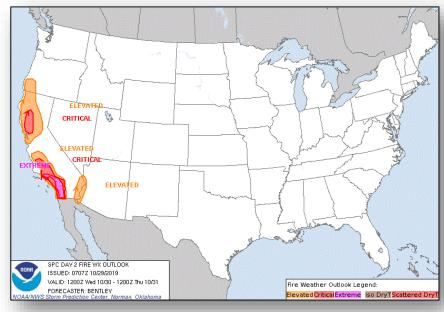


Thu

### Fire Weather Outlook



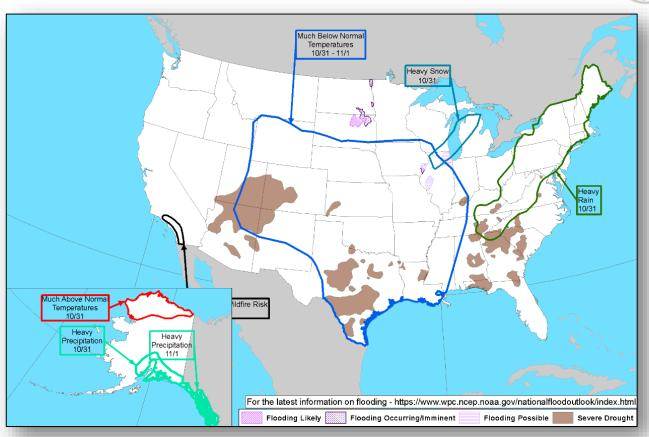




Today Tomorrow

### Hazards Outlook – Oct 31 – Nov 04





## **Declaration Request**

**Declaration:** Major Disaster – South Dakota

Requested: Oct 28, 2019

**Incident:** Severe Storms, Tornadoes, and Flooding

Incident Period: Sept 9 - 26, 2019

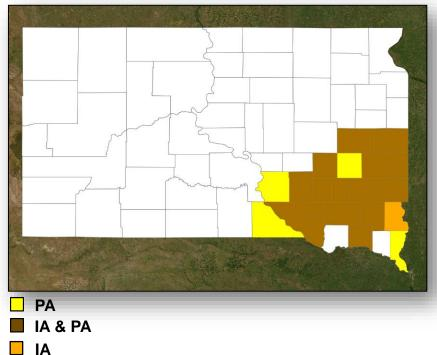
### Includes:

• Individual Assistance: 16 counties

• Public Assistance: 19 counties

Hazard Mitigation: Statewide





# Joint Preliminary Damage Assessments



I	Dogion	State /	Event	IA/PA	Number of	f Counties	Start – End	
	Region	Location	Event	IA/PA	Requested	Completed	Start - End	
	VI	TX	Severe Weather and Tornadoes	IA	0	0	N/A	
		1.	October 21, 2019	PA	2	0 10/25 - T	10/25 - TBD	

# Declaration Requests in Process – 2



State / Tribe / Territory – Incident Description	Туре	IA	PA	нм	Requested
NE - Severe Storms, Straight-line Winds, Tornadoes, and Flooding	DR	Х	Х	Х	Oct 24
SD - Severe Storms, Tornadoes, and Flooding	DR	X	X	X	Oct 28

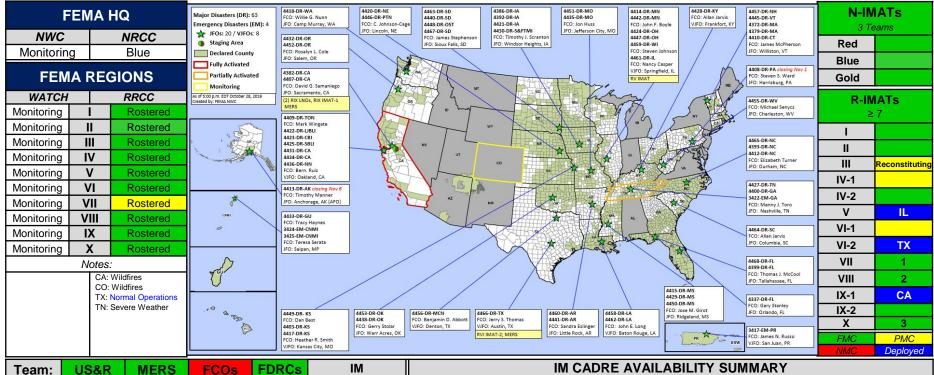
### **Declaration Amendments**



Declarat	on	Number	Issued	Action
4455-DR-	٧V	1	Oct 24	Appoints Michael Senycz as FCO

# FEMA Common Operating Picture





Team:	US&R	MERS	FCOs	FDRCs	IM	
Status	>66%	>66%	≤1 Type 1	≥ 3	WORKFORCE	
Assigned:	28	36	41	12	13,723	
Unavailable	0	0	2 (-1)	0	3,519	
Deployed:	0	0	34	9 (-1)	5,700 ▼	
Available:	28	36	5 (+1)	3 (+1)	4,504 / 33%	

### IM CADRE AVAILABILITY SUMMARY Cadres with 25% or Less Availability

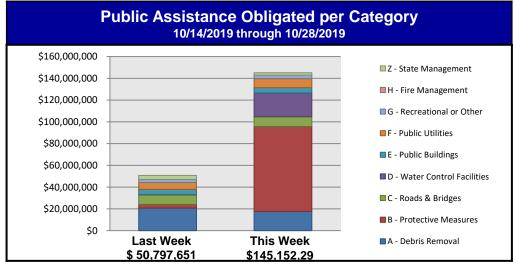
EHP 11% (63/569); ER 21% (15/73); FL 11% (17/158); IT 21% (128/620); PA 10% (260/2,730);

SAF 15% (8/54); SEC 25% (33/132)

## Public Assistance Grant Program



		PA Project Worksheets Obligated								
			OT .							
	Emerger	ncy Work			Permanent	Work				
PA Category	A - Debris Removal	B - Protective Measures	C - Roads & Bridges	D - Water Control Facilities	E - Public Buildings	F - Public Utilities	G - Recreational or Other	H - Fire Managemen t	Z - State Management	Total
Number Of PWs Obligated	44	88	114	9	50	24	40	0	57	426
Federal Share Obligated	\$17,635,218	\$78,080,479	\$9,018,414	\$21,806,109	\$4,870,501	\$8,317,138	\$3,232,882	\$0	\$2,191,550	\$145,152,293

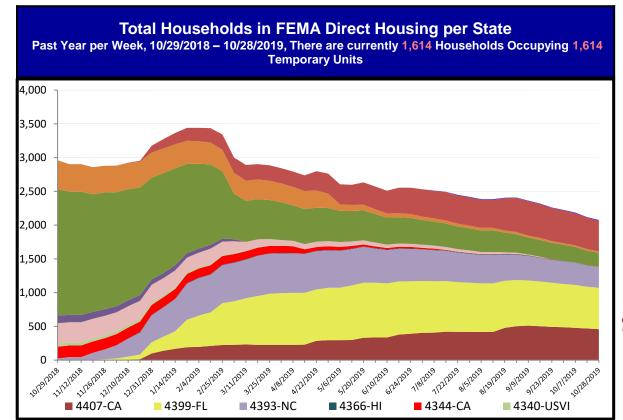


### This weeks PA Highlights

- In 4337 FL
  - \$47 Million obligated for Category B –
     Protective Measure
- In 4399 FL
  - \$26 Million obligated for Category B –
     Protective Measure
- In 4332 TX
  - \$22 Million obligated for Category D Water Control Facilities

### **Direct Housing**





DR	IA Declaration Date	Program End Date	Current # of Households in Direct Housing (Weekly Change)
4421-IA	3/23/2019	9/23/2020	5 (0)
4407-CA	11/12/2018	5/12/2020	461 (-8)
4399-FL	10/11/2018	4/11/2020	613 (-6)
4393-NC	9/14/2018	3/14/2020	307 (-5)
4366-HI	5/11/2018	11/11/2019	4 (0)
4344-CA	10/10/2017	7/10/2019	1 (0)
4340-USVI	9/20/2017	9/7/2019	0 (0)
4339-PR	9/20/2017	9/20/2019	1 (0)
4332-TX	8/25/2017	8/25/2019	203 (-13)
4277-LA	8/14/2016	4/30/2019	19 (-3)



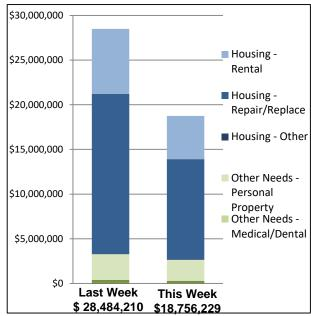


**States with Currently Occupied Units** 

# Individual Assistance Activity

	Individuals and Hou	seholds Prog	ram Activity As	Of: 10/28	3/19	
		In Pas	st 7 Days	Cumulative		
		Applicants Approved	Amount Approved	Applicants Approved	Amount Approved	
	4429-MS Decla	red 04-23-2019	End Of Reg Period	d 11-19-2019		
	Housing Assistance	17	\$115,308.72	160	\$732,065.53	
	Other Needs Assistance	6	\$36,386.50	98	\$197,791.99	
Open Registration	Total IHP	\$151	,695.22	\$929,	857.52	
Period	Average IHP			\$4,	,696	
				HA	ONA	
	Total Max Grants			3	0	
	4466-TX Decla	red 10-04-2019	End Of Reg Period	12-03-2019		
	Housing Assistance	2,759	\$13,871,552.61	7,507	\$43,955,262.20	
	Other Needs Assistance	1,103	\$2,319,290.47	2,844	\$6,350,227.97	
Open Registration	Total IHP	\$16,19	90,843.08	\$50,30	5,490.17	
Period	Average IHP			\$5,	,918	
				HA	ONA	
	Total Max Grants			2	0	
	20 Declarations IHP Programmatica	Ily Open - Close	d Registration *			
Other IHP Active	Housing Assistance	668	\$2,140,476.68			
Other InP Active	Other Needs Assistance	191	\$273,214.48			
	Total IHP	\$2,41	3,691.16			
	Total IHP Approved in Past Week	\$18,75	56,229.46			







# FEMA's mission is helping people before, during, and after disasters.