FEMA National Watch Center

Daily Operations Briefing

Friday, October 28, 2022 8:30 a.m. ET



National Current Ops / Monitoring

New Significant Incidents / Ongoing Ops

No significant incidents / operations

Hazard Monitoring

- Severe Thunderstorms Southern Plains
- Tropical Activity:
 - Atlantic:
 - Disturbance 1: High (70%)
 - Disturbance 2: Low (20%)

Disaster Declaration Activity

- Request: Major Disaster Declaration CA
- Amendment No. 10 to FEMA-4673-DR-FL
- Amendment Nos. 12/13 to FEMA-4671-DR-PR

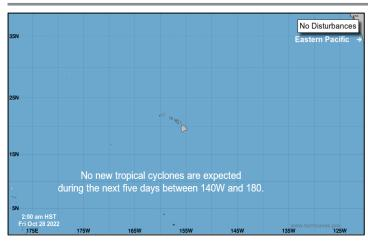
Event Monitoring

No significant events



Tropical Outlook - Five Day

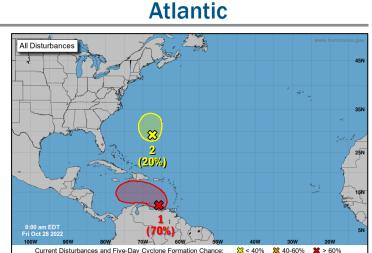
Central Pacific Eastern Pacific



No tropical cyclones expected during the next 5 days



No tropical cyclones expected during the next 5 days



Disturbance 1 (as of 8:00 a.m. ET)

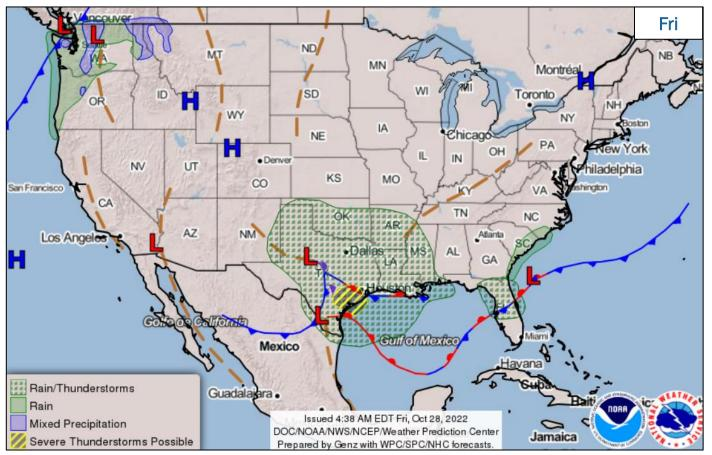
- Conditions conducive for gradual development
- TD could form this weekend or early next week
- Formation chance 48-hour: Low (20%); 5-day: High (70%)

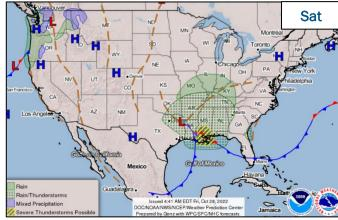
Disturbance 2 (as of 8:00 a.m. ET)

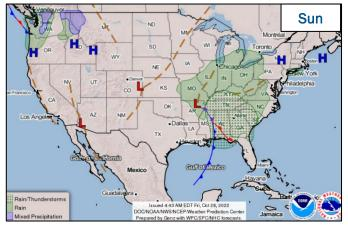
- A surface low pressure system is forecast to form later today; slow development possible
- Formation chance 48-hour: Low (20%); 5-day: Low (20%)



National Weather Forecast

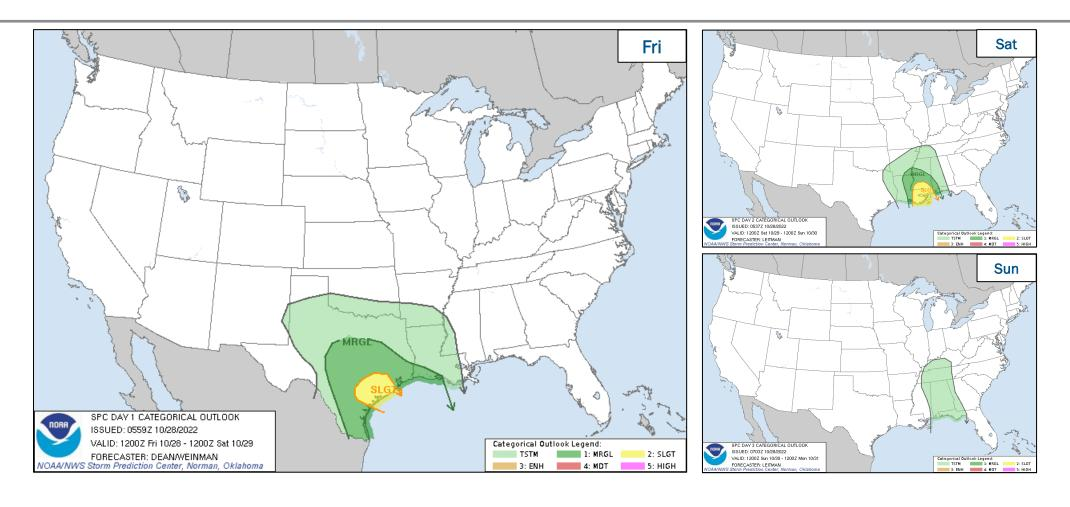








Severe Weather Outlook





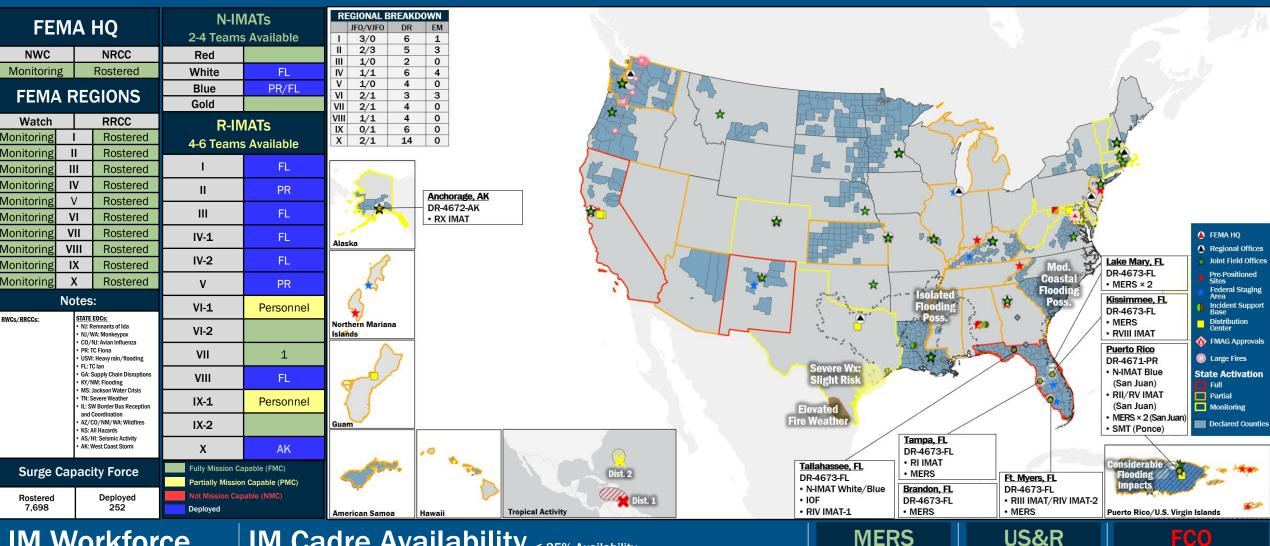
FEMA Common Operating Picture

Virtual Joint Field Offices

Major **Disasters**

Emergency Declarations

Friday October 28, 2022 8:30 a.m. ET



IM Workforce

13,437 (+17) Assigned 3,761 (-49) Unavailable 7,204 (+40) Deployed

18% / 2.472 (+26) Available

IM Cadre Availability ≤ 25% Availability

Civil Rights: 9% (11/118); Disaster Field Training Operations: 25% (25/100); Disability Integration: 8% (5/64); Disaster Survivor Assistance: 24% (267/1.094); External Affairs: 20% (97/489); Environmental Planning and Historic Preservation: 15% (130/850); Field Leadership: 10% (14/142); Hazard Mitigation: 8% (108/1,278); Human Resources: 20% (33/168): Individual Assistance: 20% (524/2.563): Interagency Recovery Coordination: 15% (45/298): Information Technology: 21% (124/602); Logistics: 18% (252/1,379); Operations: 12% (43/365); Public Assistance: 14% (328/2,306); Planning: 9% (41/479); Safety: 4% (3/75); Security: 22% (31/138)

36 Assigned 0 Unavailable 7 (-1) Deployed

29 (+1) Available

28 Assigned 4 Unavailable

0 Deployed

24 Available

51 Assigned 1 Unavailable 44 (+1) (26 FCOR) Deployed

6 (-1) Available

Joint Preliminary Damage Assessments

Region	State / Location	Incident	IA	Number o	of Counties	Chart Fred
			PA	Requested	Complete	Start – End
IV	SC	Hurricane Ian Sep 25 – Oct 4	IA	4	3	10/16 - TBD
			PA	8	8 (+2)	10/17 - 10/27
V	IN	Flooding Sep 3	IA	0	0	N/A
			PA	3	0	10/18 - TBD
VI	NM	Monsoons Jun 20 and continuing	IA	17	0	TBD
			PA	12	12	6/22 - 10/3



Declaration Amendments

Declaration	Number	Issued	Action
FEMA-4671-DR-PR	12	Oct 20	Amends cost sharing arrangements
FEMA-4671-DR-PR	13	Oct 27	Adds two municipalities for permanent work (Categories C-G) under the Public Assistance program
FEMA-4673-DR-FL	Adds one county for debris removal (Category A) and two counties (Categories C-G) under the Public Assistance program		Adds one county for debris removal (Category A) and two counties for permanent work (Categories C-G) under the Public Assistance program



Declaration Request - California

Declaration Type: Major Disaster - California

Requested: Oct 26

Incident: Heat Dome and Wildfires
Incident Period: Aug 29 and continuing

Requested:

IA & PA: 6 counties

Hazard Mitigation: Statewide







Declaration Requests in Process - 5

State / Tribe / Territory - Incident Description				НМ	Requested
OR – Wildfires and Straight-line Winds	EM		X		Sep 9
GA – Flooding		Х			Oct 4
WV – Severe Storms, Flooding, Landslides, and Mudslides		Х	Х	Х	Oct 14
UT – Severe Storms and Flooding			Х	Х	Oct 19
CA – Heat Dome and Wildfires	DR	X	X	X	Oct 26





Helping people before, during, and after disasters.



Scan to subscribe to this briefing.