### **FEMA National Watch Center**

# Daily Operations Briefing

Thursday, October 12, 2023 8:30 a.m. ET



## **National Current Ops / Monitoring**

New Significant Incidents	/ Ongoing Ops

No significant incidents / operations

#### **Hazard Monitoring**

- Severe Thunderstorms Central Plains to the Middle Mississippi Valley and the Southeast
- Heavy Rain and Flash Flooding Northern Plains to the Upper Mississippi Valley
- Heavy Snow Northern and Central Rockies
- Critical Fire Weather Southwest to the Central Plains
- Tropical Activity:
  - Atlantic: Tropical Depression Sean; Disturbance 1: Low (30%)
  - Eastern Pacific: Disturbance 1: Low (30%)
  - Western Pacific: Super Typhoon Bolaven

#### **Disaster Declaration Activity**

- Major Disaster Declaration Approval FEMA-4745-DR-MT
- One Amendment issued

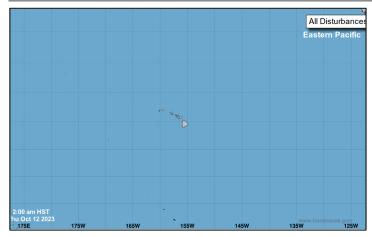
#### **Event Monitoring**

No significant events



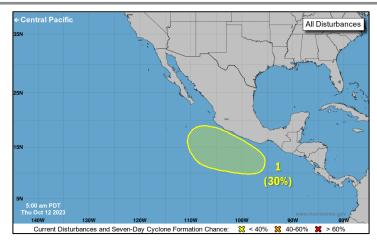
# **Tropical Outlook - Seven Day**

#### **Central Pacific**



No tropical cyclones expected during the next 7 days

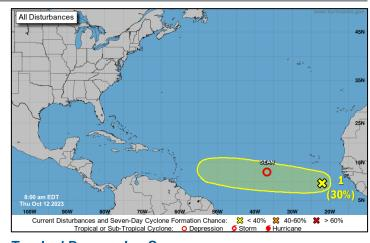
#### **Eastern Pacific**



#### Disturbance 1 (as of 8:00 a.m. ET)

- Located several hundred miles S of the southwest coast of Mexico
- There is some gradual development possible
- Formation chance 48-hour: Low (near 0%); 7-day: Low (30%)

#### Atlantic



#### Tropical Depression Sean (Advisory #6, as of 5:00 a.m. ET)

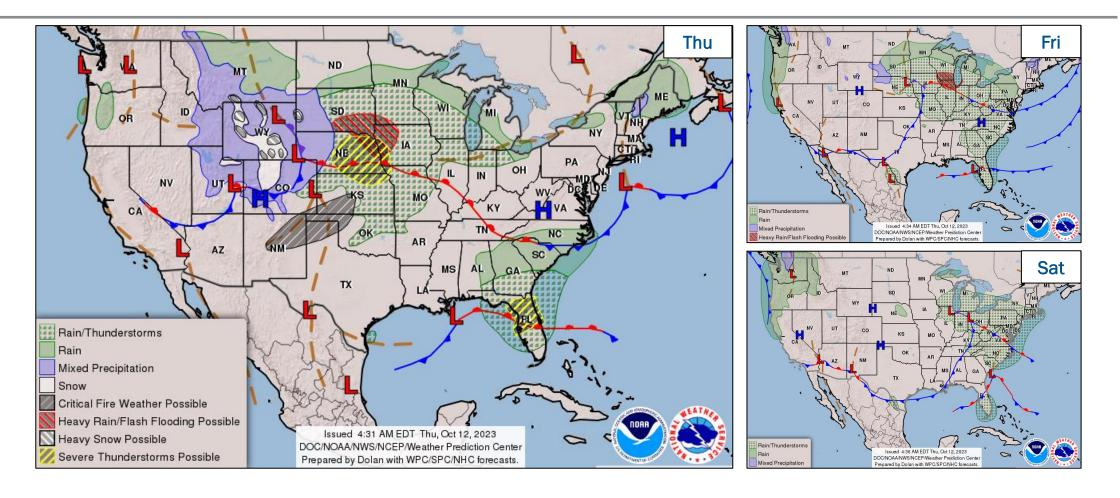
- Located 885 miles WSW of the Cabo Verde Islands
- Maximum sustained winds 35 mph
- Moving WNW at 12 mph
- There is little change in strength forecast during the next few days

#### Disturbance 1 (as of 8:00 a.m. ET)

- Located several hundred miles S of the Cabo Verde Islands
- There is some slow development possible over the next several days
- Formation chance 48-hour: Low (20%); 7-day: Low (30%)

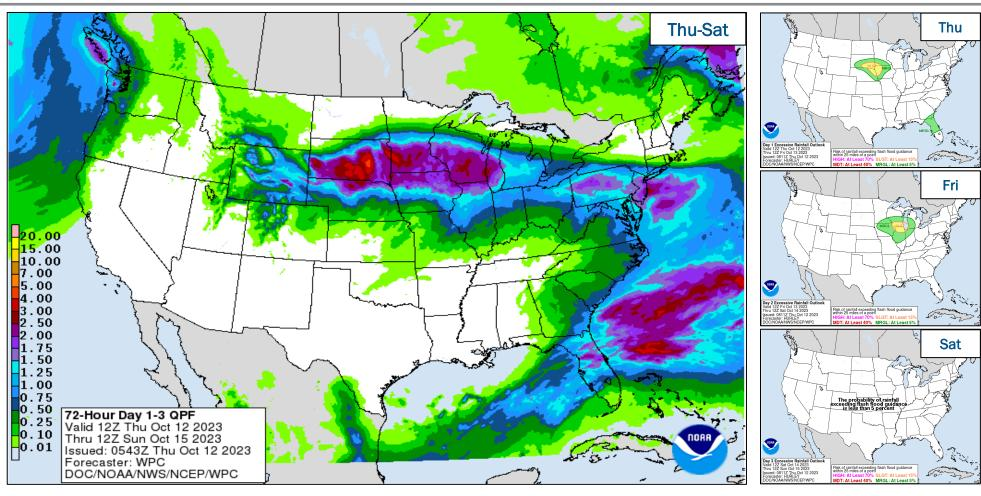


### **National Weather Forecast**



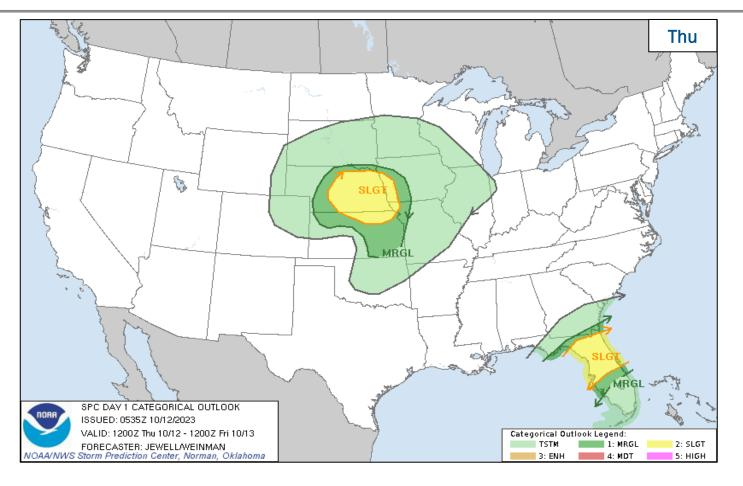


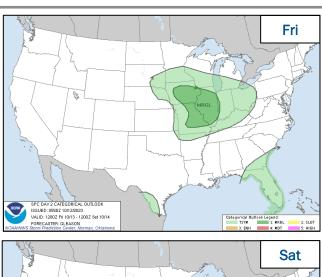
# **Precipitation & Excessive Rainfall**





### **Severe Weather Outlook**





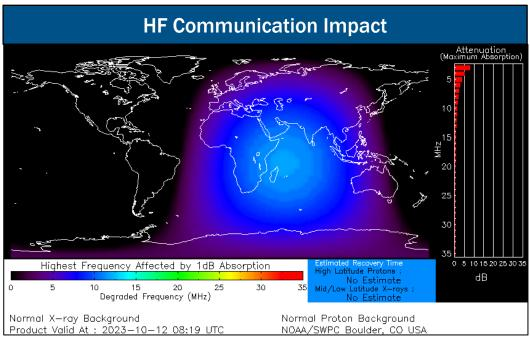





## **Space Weather Outlook**

Minor	Space Weather Activity	Geomagnetic Storms Solar Radiation		Radio Blackouts		
Past 24 Hours	None	None	None	None		
Next 24 Hours	None	None	None	None		

For further information on NOAA Space Weather Scales refer to: <a href="http://www.swpc.noaa.gov/noaa-scales-explanation">http://www.swpc.noaa.gov/noaa-scales-explanation</a> For further information on Sunspot Activity refer to: <a href="https://www.swpc.noaa.gov/phenomena/sunspotssolar-cycle">https://www.swpc.noaa.gov/phenomena/sunspotssolar-cycle</a>







# **FEMA Common Operating Picture**

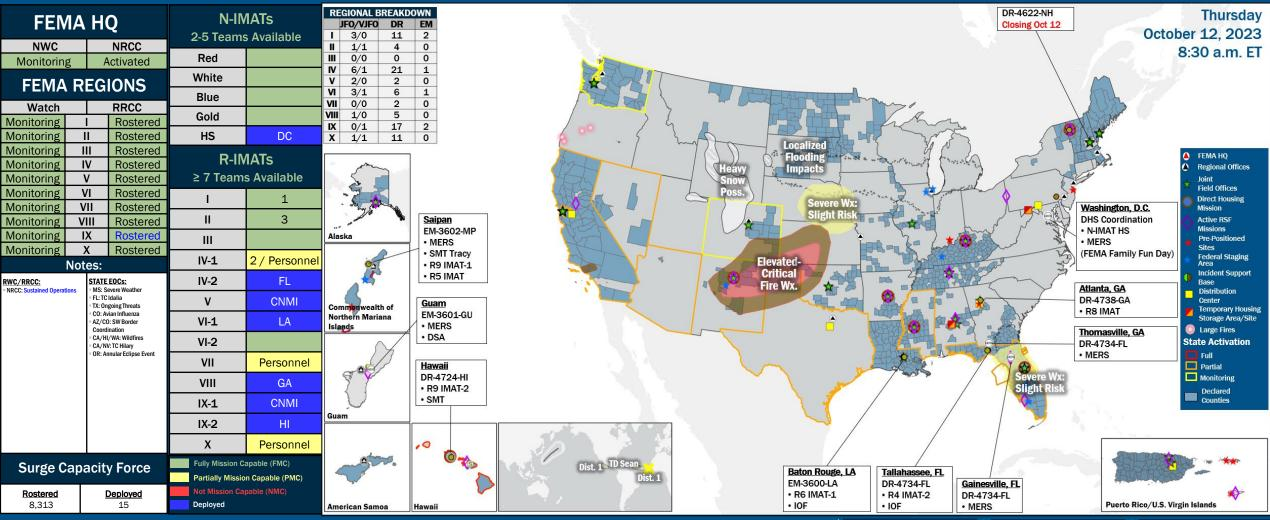
oint Field
Offices

Virtual Joint Field Offices

Major Disasters Emergency
Declarations

Direct Housing
Missions

RSF-Supported Disasters



### **IM Workforce**

13,659 (+2) Assigned 4,314 (-12) Unavailable 6,147 (-22) Deployed

23% / 3.198 (+36) Available

### IM Cadre Availability 15 Cadres ≤ 25% Availability

Civil Rights: 24% (34/141); Disability Integration: 11% (6/55); External Affairs: 22% (113/505); Environmental Planning and Historic Preservation: 16% (129/814); Field Leadership: 8% (11/136); Hazard Mitigation: 15% (185/1,218); Human Resources: 19% (33/177); Interagency Recovery Coordination: 18% (52/294); Information Technology: 21% (138/644); Logistics: 22% (331/1,511); Operations: 10% (35/341); Public Assistance: 9% (197/2,201); Planning: 11% (50/469); Safety: 17% (14/81); Security: 16% (22/134)

### MERS

36 Assigned 0 Unavailable

2 Deployed

34 Available

### US&R

28 Assigned 3 Unavailable 0 Deployed

25 Available

50 Assigned 9 Unavailable 39 (28 FCOR) Deployed

2 Available

# **Joint Preliminary Damage Assessments**

State /	lo sido ut	IA	Number o	Otout Find			
Region	Region Location	Incident	PA	Requested	Complete	Start - End	
	MA	MA Flooding Sep 11-13	IA	2	0	10/10 - TBD	
			PA	4	0	10/10 - TBD	
'	NH	NH Flooding Jul 9-17	IA	0	0	N/A	
			PA	3	2 (+1)	9/25 - TBD	
	PA	PA Flooding Sep 9-10	IA	1	1	10/2 - 10/4	
			PA	3	0	9/28 - TBD	
WV	NA/A /	Flooding	IA	5	5	9/19 - 9/21	
	Aug 28-30	PA	4	0	10/16 - TBD		
V	11	IL Flooding Sep 17	IA	1	0	10/11 - TBD	
V I IL	IL		PA	0	0	N/A	



### **Declaration Amendments**

Declaration	Number	Issued	Action
FEMA-4724-DR-HI	4	Oct 11	Expands the incident disaster to include high winds



### **Declaration Approval – Montana**

**Declaration Type:** Major Disaster Declaration – FEMA-4745-DR-MT

Date Requested: Aug 25

Date Approved: Oct 11

**Incident:** Severe Storms and Flooding

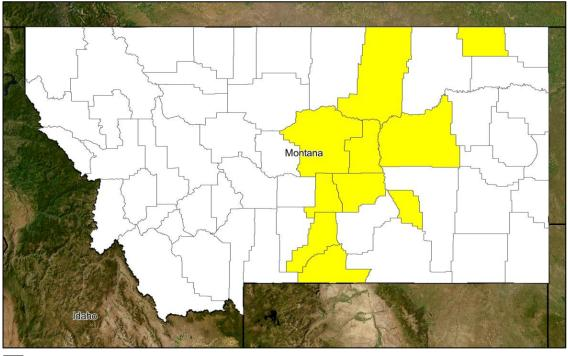
Incident Period: Jun 1-8

#### **Provides:**

PA: 10 counties

Hazard Mitigation: Statewide

FCO: Alana B. Kuhn







# **Declaration Requests in Process - 9**

State / Tribe / Territory - Incident Description	Туре	IA	PA	НМ	Requested
OH - Train Derailment	DR	Χ	Х	Х	Jul 3
UT – Flooding	DR		Χ	Х	Aug 11
AR – Severe Storms and Flooding	DR	Χ	Χ	Х	Aug 22
Inupiat Community of the Artic Slope (ICAS) - Severed Undersea Fiber Optic Line - APPEAL	EM		Χ		Aug 23
MT – Severe Storms and Flooding – Approved	DR		Χ	Х	Aug 25
NH – Severe Winter Storm and Snowstorm - APPEAL	DR		Χ	Х	Sep 6
KS – Severe Storm, Straight-line Winds, Tornadoes, and Flooding	DR		Χ	Х	Sep 13
CA – Tropical Storm Hilary	DR		Х	Х	Sep 14
Agua Caliente Band of Cahuilla Indians (ACBCI) – Tropical Storm Hilary	DR		Х	Х	Sep 14
WA - Wildfires	DR	Χ	Х	Х	Oct 4





Helping people before, during, and after disasters.



Scan to subscribe to this briefing.