### **FEMA National Watch Center**

# Daily Operations Briefing

Wednesday, April 19, 2023 8:30 a.m. ET



## National Current Ops / Monitoring

### New Significant Incidents / Ongoing Ops

No new significant incidents / operations

### **Hazard Monitoring**

- Severe Thunderstorms Southern Plains to the Upper Mississippi Valley
- Heavy Snow Pacific Northwest, Northern Rockies, and Northern Plains
- Mixed Precipitation, Freezing Rain Pacific Northwest to the Upper Mississippi Valley
- Critical Fire Weather New Mexico to north Texas and southeast Colorado

#### **Disaster Declaration Activity**

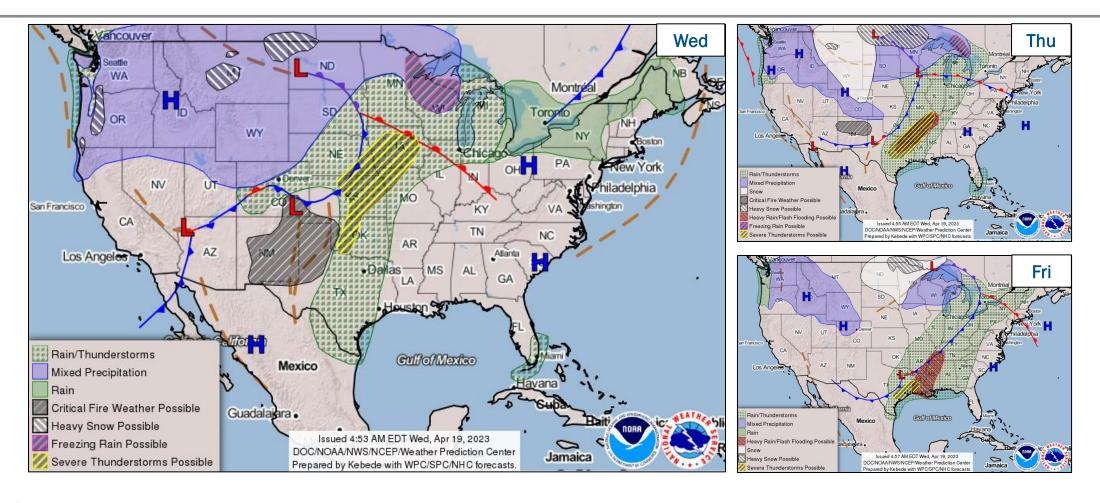
- Request: Major Disaster Declaration NV
- Two amendments issued

### **Event Monitoring**

No significant events

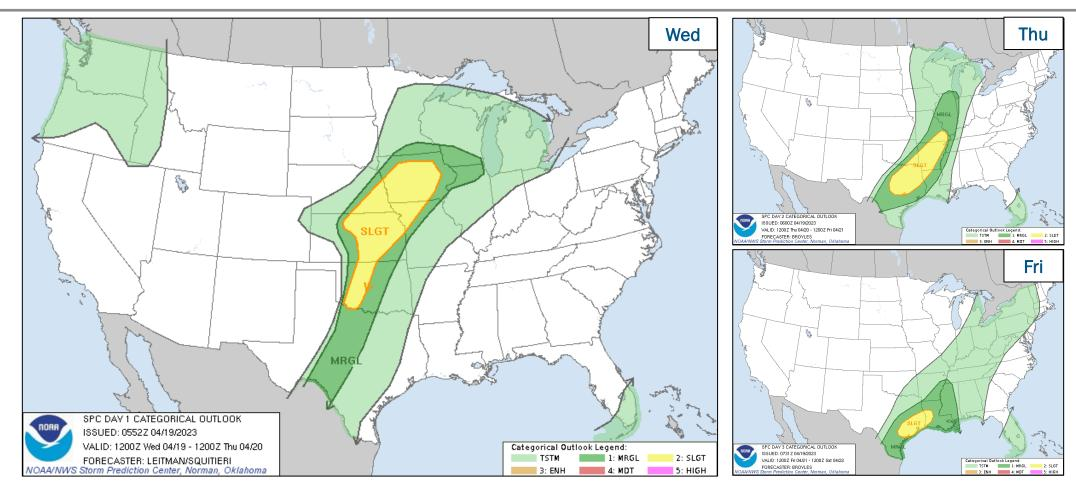


### **National Weather Forecast**



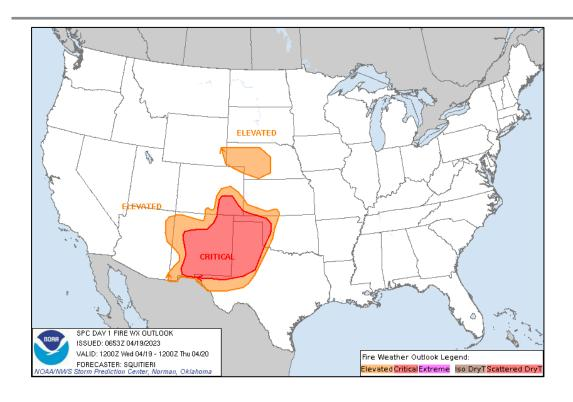


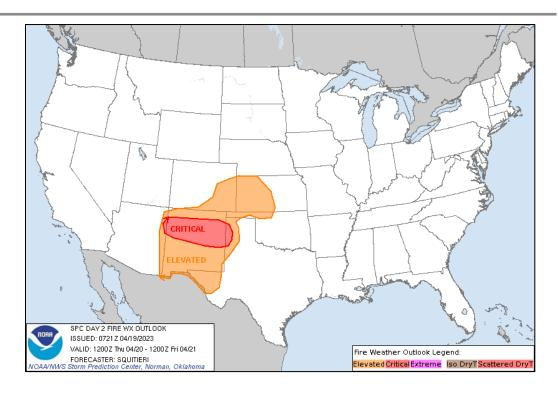
## **Severe Weather Outlook**





## **Fire Weather Outlook**

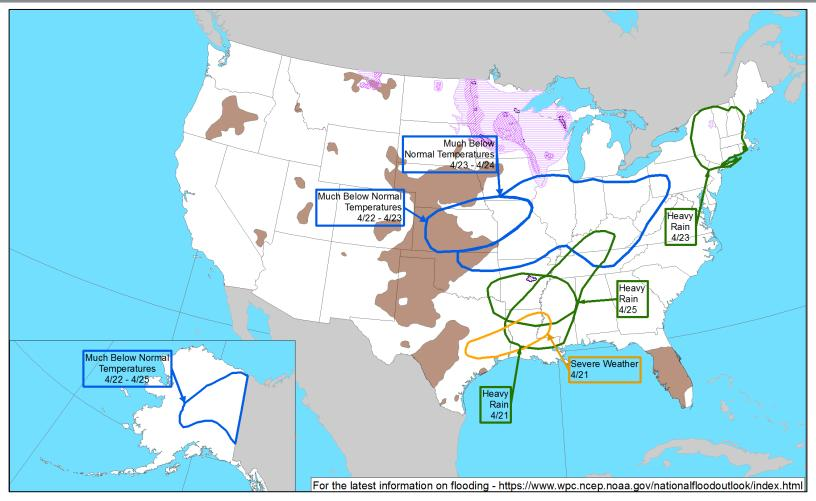




Today Tomorrow



## Hazards Outlook – April 21-25





## **FEMA Common Operating Picture**

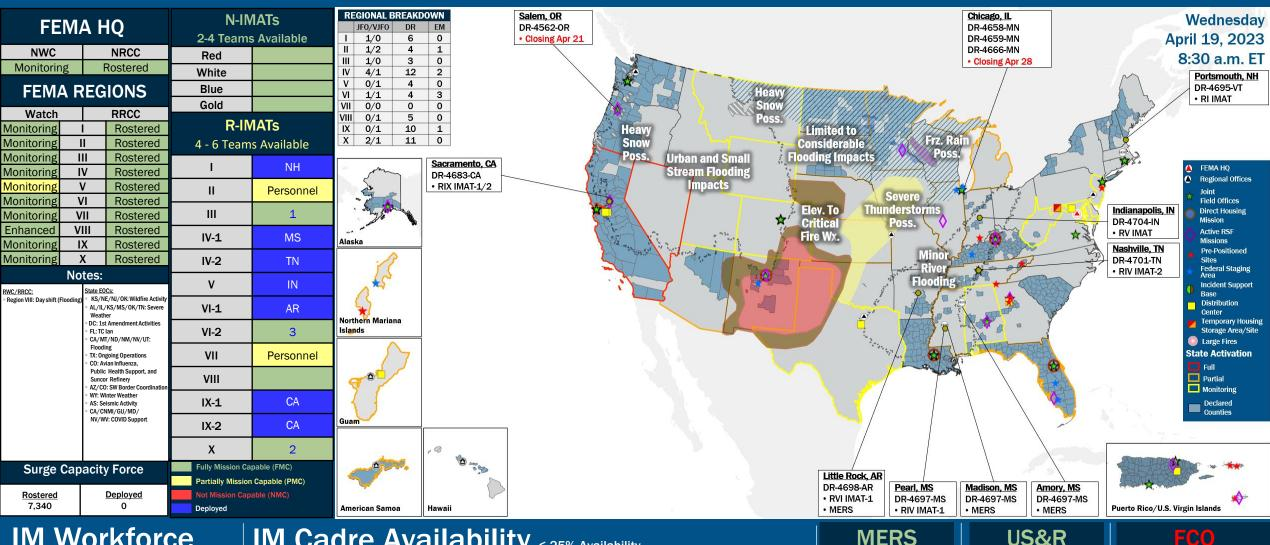
Field Offices

Offices

Major **Disasters** 

**Emergency Declarations**  **Direct Housing Missions** 

**RSF-Supported Disasters** 



### **IM Workforce**

13.424 (+4) Assigned 4.293 (+5) Unavailable 5,972 (+97) Deployed

### IM Cadre Availability ≤ 25% Availability

Alternate Dispute Resolution: 3% (1/39); Civil Rights: 10% (12/126); Disaster Field Training Operations: 22% (20/92); Disability Integration: 3% (2/59); External Affairs: 20% (99/495); Environmental Planning and Historic Preservation: 13% (110/826); Field Leadership: 12% (17/139); Hazard Mitigation: 12% (141/1,213); Human Resources: 3% (5/164); Interagency Recovery Coordination: 19% (57/300); Logistics: 24% (357/1468); Operations: 14% (50/349); Public Assistance: 10% (211/2,172); Planning: 12% (53/448); Safety: 6% (5/81); Security: 13% (19/144)

### **MERS**

36 Assigned 0 Unavailable

3 Deployed

33 Available

#### 28 Assigned 2 Unavailable 0 Deployed

26 Available

48 Assigned 4 Unavailable 36 (-1) (25 FCOR) Deployed

7 (+1) Available

24% / 3,159 (-98) Available

## **Joint Preliminary Damage Assessments**

Region	State /	Insidont	IA	Number	of Counties	Chart Find
	Location	Incident	PA	Requested	Complete	Start - End
	NH	Snow Storm	IA	0	0	N/A
I	INFI	Mar 13-15	PA	3	0	4/10 - TBD
11	NY	Severe Winter Storm	IA	0	0	N/A
II	INY	Dec 23-25	PA	7	5	1/24 - TBD
	AL	Severe Storms	IA	5	4	4/12 - TBD
	AL	Mar 24-27	PA	10	10	4/12 - 4/14
IV	GA	Severe Storms and Tornadoes Mar 24-26	IA	2	2	4/4 - 4/12
IV	GA		PA	12	6 (+6)	4/17 - TBD
	FL	Severe Storms and Flooding Apr 24-27	IA	1	0	4/19 - TBD
	FL		PA	1	0	4/19 - TBD
VI	TX	Winter Storm	IA	0	0	N/A
VI	IX	Jan 29 and continuing	PA	29	18	3/6 - TBD
		Severe Weather and Flooding Mar 9 and continuing	IA	9	9	3/18 - TBD
IX	CA		PA	39	19	3/18 - TBD
	Hoopa Valley	Severe Widespread Flooding	IA	1	0	3/24 - TBD
	Tribe	Feb 14-Mar 5	PA	1	1	3/24 - 3/25



## **Declaration Request - Nevada**

**Declaration Type:** Major Disaster – NV

Date Requested: Apr 13

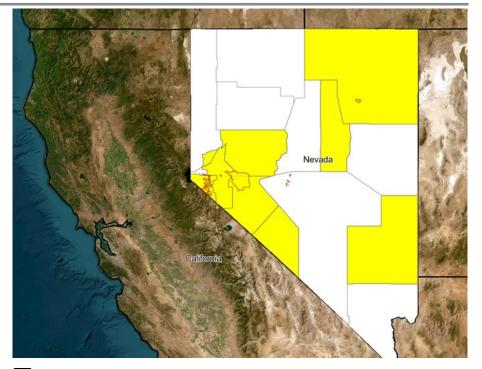
**Incident:** Severe winter storms, flooding, landslides, and mudslides

Incident Period: Mar 8 - 31

#### Requested:

PA: 9 counties and 5 tribes

**Hazard Mitigation:** Statewide



PA



## **Declaration Requests in Process - 8**

State / Tribe / Territory - Incident Description			PA	НМ	Requested
Choctaw Nation of Oklahoma - Tornadoes			Х	Х	Jan 3
TX - Severe Winter Storm			Х	Х	Feb 21
CA - Heat Dome and Wildfires (Appeal)			Х	Х	Mar 5
ND - Severe Winter Storm			Х	Х	Mar 21
KY – Severe Storms, Straight-line Winds, Flooding, Landslides, and Mudslides			Х	Х	Mar 27
IL – Severe Storms, Straight-line Winds, & Tornadoes			Х		Apr 5
Hoopa Valley Tribe – Severe Winter Storms, Snowstorm, and Mudslides		Х	Х	Х	Apr 5
NV – Severe Winter Storms, Flooding, Landslides, and Mudslides			X	X	Apr 13



## **Declaration Amendments**

Declaration	Number	Issued	Action
FEMA-4697-DR-MS	2	Apr 18	Authorizes a cost sharing adjustment
FEMA-4698-DR-AR	2	Apr 18	Authorizes a cost sharing adjustment





Helping people before, during, and after disasters.



Scan to subscribe to this briefing.