# FEMA National Watch Center Daily Operations Briefing Saturday, April 13, 2024 8:30 a.m. ET

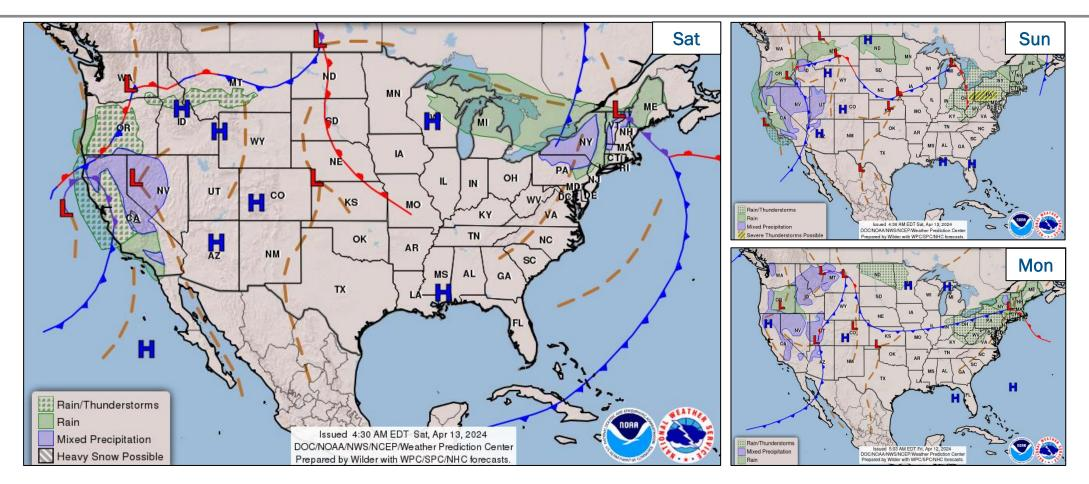


## **National Current Ops / Monitoring**

<ul> <li>New Significant Incidents / Ongoing Ops</li> <li>No new significant incidents / operations</li> </ul>	<ul> <li>Hazard Monitoring</li> <li>Fire Weather – Southern and Central Plains</li> </ul>
<ul> <li>Disaster Declaration Activity</li> <li>No new declaration request</li> </ul>	<ul> <li>Event Monitoring</li> <li>No significant events</li> </ul>

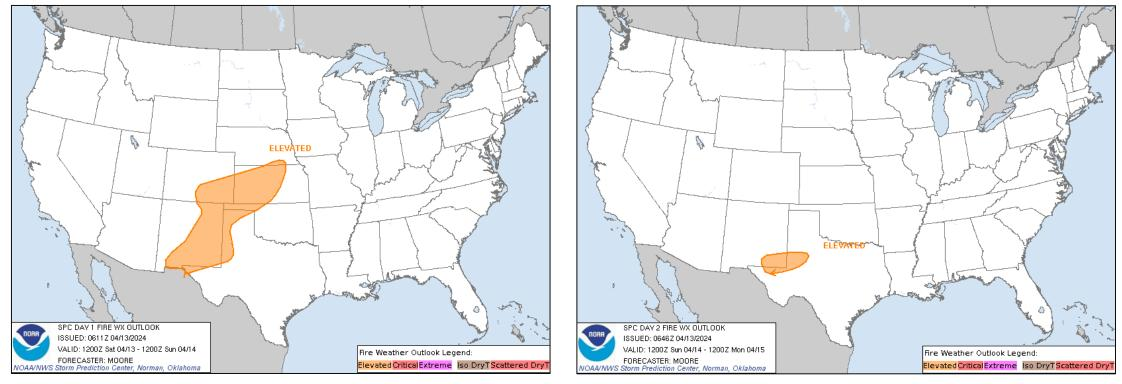


#### **National Weather Forecast**





### **Fire Weather Outlook**

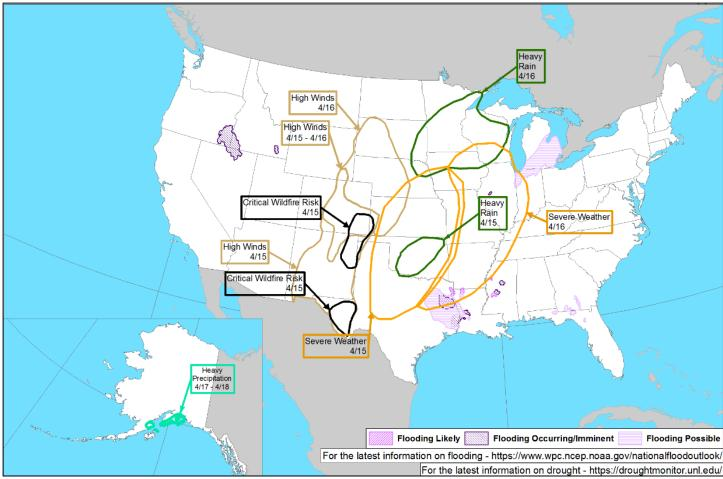


Today

Tomorrow



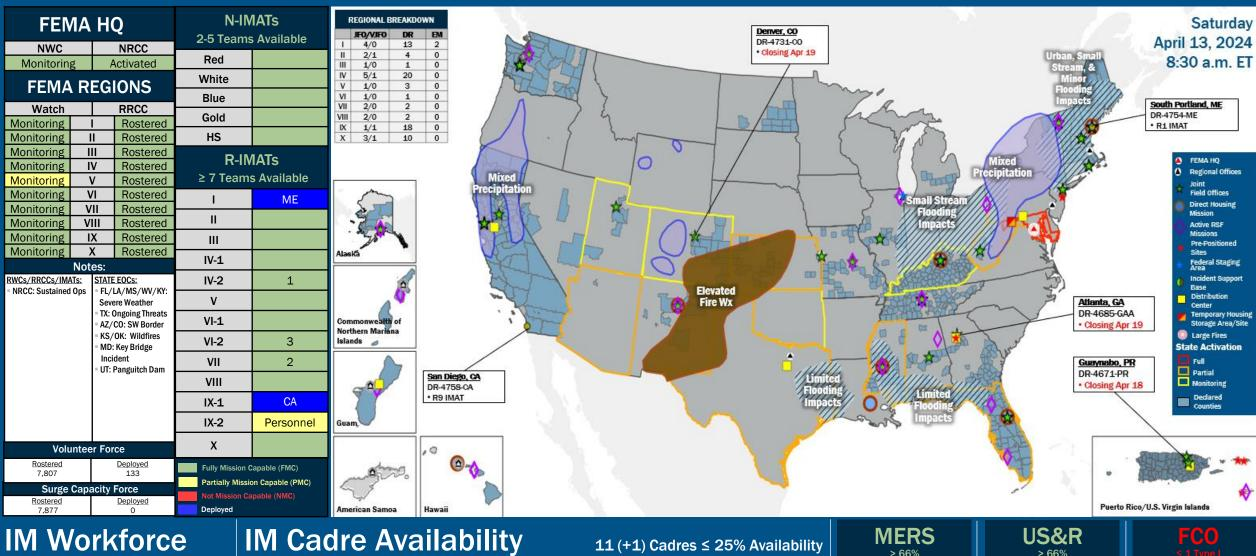
#### Hazards Outlook – Apr 15-19





**National Watch Center** 

### **FEMA Common Operating Picture**



22 + Joint Field

Offices

67

Emergency

**Declarations** 

v 4

Major

Disasters

Supporting

**Virtual Joint** 

Field Offices

+

13,897 (+9) Assigned 4,355 (+7) Unavailable 5,385 (-18) Deployed

30% / 4,157 (+20) Available

$\frac{1111 \text{ Gaures} \le 25\% \text{ Availability}}{11(+1) \text{ Gaures} \le 25\% \text{ Availability}}$	> 66%	> 66%
Environmental Planning and Historic Preservation: 19% (148/797); Field Leadership: 20% (29/147);	36 Assigned	28 Assigned
Financial Management: 17% (37/223); Hazard Mitigation: 24% (296/1,255);	0 Unavailable	1 Unavailable
Human Resources: 20% (36/177); Interagency Recovery Coordination: 24% (72/301);	0 Deployed	0 Deployed
Operations: 19% (61/326); Public Assistance: 21% (469/2,198); Planning: 11% (52/463); Safety: 15% (12/82);	· · .	
Security: 19% (27/139)	36 Available	27 Available

48 Assigned 5 (-1) Unavailable 39 (+1) (23 FCOR) Deployed

4 Available

26

**RSF-Supported** 

Disasters

**Direct Housing** 

Missions

## **Joint Preliminary Damage Assessments**

Region	State /	Incident	IA	Number o	Ctort End	
	Location	Incident	PA	Requested	Complete	Start – End
	DI	Flooding	IA	3	3	2/15 - 2/22
	RI	Jan 8-17	Jan 8-17 PA	4	3	2/26 – TBD
	Flooding	Flooding	IA	2	0	3/28 – TBD
	MA	Sep 11-13		0	3/28 – TBD	
		Severe Winter Storms	IA	6	0	N/A
	WV	Apr 2-7	PA	0	0	4/11 - TBD



## **Declaration Requests in Process – 14**

State / Tribe / Territory – Incident Description	Туре	IA	PA	НМ	Requested
OH – Train Derailment	DR	Х	Х	Х	Jul 3
IA – Severe Winter Storms and Snowstorm	DR		Х	Х	Feb 13
MBMI* – Severe Storms and Flooding	DR		Х	Х	Mar 1
VT – Severe Winter Storm	DR		Х	Х	Mar 6
MA – Severe Storms and Flooding (APPEAL)	DR	Х	Х	Х	Mar 11
OR – Severe Winter Storms, Straight-line Winds, Landslides, and Mudslides	DR		Х	X	Mar 12
SBKN** – Severe Storms and Flooding	DR		Х	X	Mar 21
CA – Severe Storms, Flooding, Landslides, and Tornadoes	DR		Х	X	Mar 22
HVT*** – Severe Winter Storm	DR	Х	Х	Х	Mar 22
WA – Severe Winter Storms, Straight-line Winds, Flooding, Landslides, and Mudslides	DR		Х	X	Mar 22
KY – Severe Storm and Tornado	DR	Х		X	Mar 27
NH – Severe Storms and Flooding	DR		Х	Х	Mar 28
OH – Tornadoes	DR	Х		Х	Mar 29
KS – Severe Winter Storm	DR		Х	Х	Apr 9

\* Morongo Band of Mission Indians | \*\* Sycuan Band of the Kumeyaay Nation | \*\*\* Hoopa Valley Tribe





#### Helping people before, during, and after disasters.



Scan to subscribe to this briefing.