The Disaster Center is dedicated to the idea that disaster mitigation is cost effective and individuals pursuing their own interest are the greatest potential force for disaster reduction.

Please consider making a small donation to the Disaster Center



When disaster mitigation is cost effective, we are on the road to bringing disasters to an end.



FEMA

Daily Operations Briefing

Tuesday, March 31, 2020

8:30 a.m. ET

National Current Operations & Monitoring



Significant Incidents or Threats:

- COVID-19
- Severe thunderstorms possible Southeast

Declaration Activity:

- Requests: Major Disaster Declaration NH, KY, WV, WA, and HI
- Approvals: Major Disaster Declaration –TN, RI, PA, and USVI
- Amendment No. 1 to FEMA-4479-DR-TN

COVID-19 Update

FEMA

<u>Situation:</u> FEMA and HHS continue to work requirements supporting state, tribal, and territorial requests.

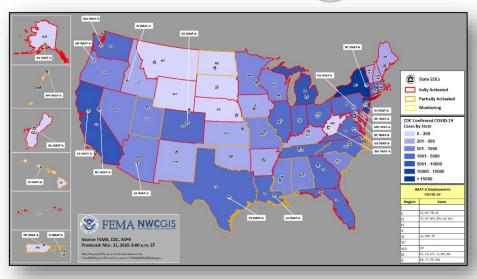
- All 50 states, the District of Columbia, 5 territories, and 16 tribal nations are working directly with FEMA under the nationwide emergency declaration (HHS/FEMA COVID-19 SLB, as of 5:00 p.m. ET Mar 29)
- FEMA is surging support to states seeing a steady increase of cases by using its
 Logistics Supply Chain Management System and working with HHS to deliver and track
 supplies and ventilators and expediting critical supplies from overseas to various U.S.
 locations
- FEMA is continuing to work with industry partners on distributing PPE; prioritizing sending ventilators and Federal Medical stations to areas in greatest need
- 24 states and 12 tribes have issued shelter-in-place orders (HHS/FEMA COVID-19 SLB, as of 5:00 p.m. ET Mar 29)

State / Local Response:

- · All State / Territories EOCs activated
- National Guard Bureau: Title 32 Status Approved 14; Title 32 Status Requested 20 (HHS/FEMA COVID-19 SLB, as of 5:00 p.m. ET Mar 30)

FEMA / Federal Response:

- · NRCC: Level I in unified effort with HHS SOC; All RRCCs activated
- 24 IMAT-As and 36 LNOs deployed
- USNS Comfort arrived in NYC Mar 30; initial operations begin today (HHS/FEMA COVID-19 SLB, as of 5:00 p.m. ET Mar 30)
- USNS Mercy hospital ship is in Port of Long Beach, CA and treating patients (HHS/FEMA COVID-19 SLB, as of 5:00 p.m. ET Mar 30)
- Dept. State posted Global Level 4 Health Advisory: Do Not Travel
- 29 (+4) Major Disaster Declarations approved and 9 Declarations in process
- Eight task forces, jointly led by HHS and FEMA, continue work on assigned focus areas
- DoD will deploy two Navy Expeditionary Medical facilities; one each to TX and LA with approximately 200 medical personnel at each location (US Northern Command Update, as of 2:59 p.m. ET Mar 30)

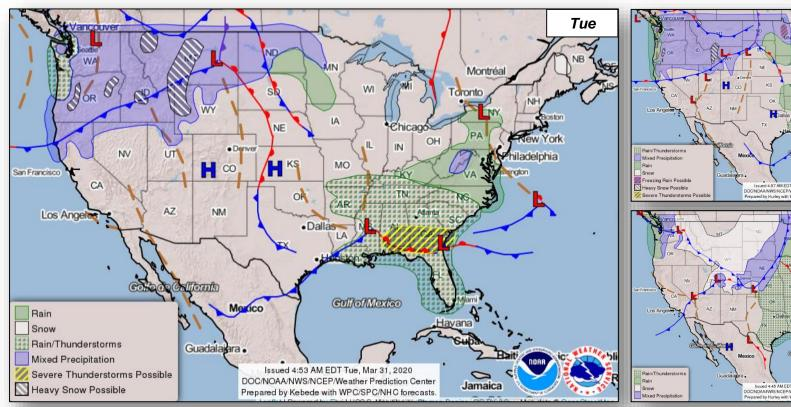


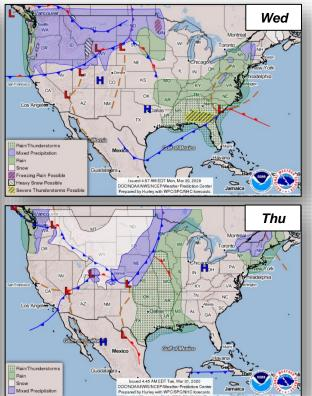
COVID-19 Cases	Confirmed	Deaths		
United States	163,524 (+21,487)	2,893 (+478)		
Worldwide	693,224 (+58,411)	33,106 (+3,215)		

(CDC Morning Report, as of 3:00 a.m. ET, Mar 31)

National Weather Forecast

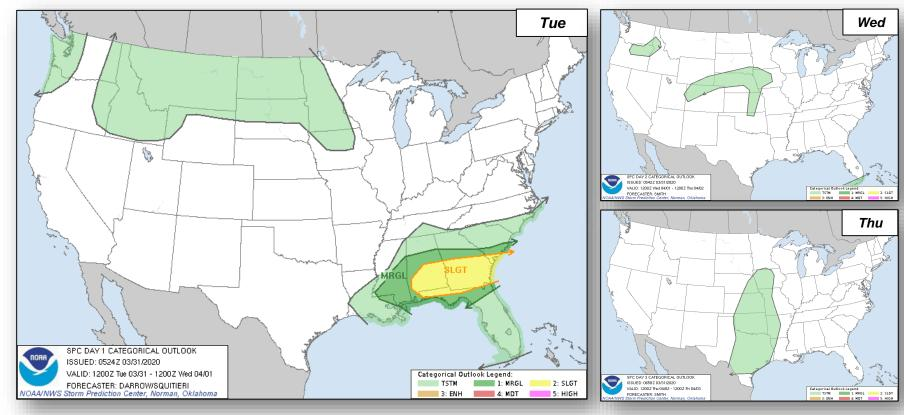






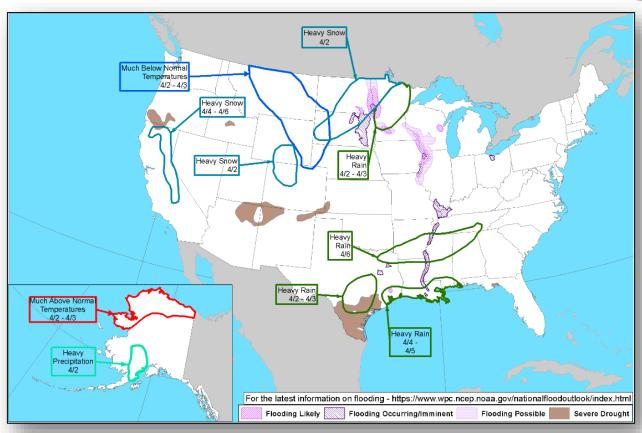
Severe Weather Outlook





Hazards Outlook – Apr 2-6





Joint Preliminary Damage Assessments



Region State / Location		Event		Number of	Start – End	
				Requested	Completed	Start - End
		Severe weather, flooding, tornadoes and	IA	0	0	N/A
IV	GA	straight-line winds Mar 3-5	PA	34	20 (+10)	3/23 – TBD

Declaration Approved

Declaration: Major Disaster FEMA-4505-DR-RI

Requested: Mar 28

Approved: Mar 30

Incident: COVID-19 Pandemic

Incident Period: Jan 20 and continuing

Provides:

IA: Under Review

PA: Emergency protective measures (Category B) not authorized under other Federal statutes, including direct Federal assistance, under the Public Assistance program at 75 percent federal funding statewide

Hazard Mitigation: Under Review

FCO: W. Russell Webster







PA

Declaration Approved

Declaration: Major Disaster – FEMA-4506-DR-PA

Requested: Mar 28

Approved: Mar 30

Incident: COVID-19 Pandemic

Incident Period: Jan 20 and continuing

Provides:

• IA: Under Review

PA: Emergency protective measures (Category B)
not authorized under other Federal statutes,
including direct Federal assistance, under the
Public Assistance program at 75 percent federal
funding statewide

Hazard Mitigation: Under Review

FCO: Mary Ann Tierney





IA & PA

Declaration: Major Disaster – Tennessee

Requested: Mar 29

Incident: COVID-19 Pandemic

Incident Period: Jan 20 and continuing

Includes:

IA: All programs statewide

 PA: Emergency protective measures (Category B), including direct Federal assistance, statewide

Hazard Mitigation: Statewide





IA & PA

Declaration: Major Disaster – Territory of Virgin

Islands

Requested: Mar 27

Incident: COVID-19 Pandemic

Incident Period: Jan 20 and continuing

Includes:

• **IA:** All programs for the entire territory

PA: All programs, including direct Federal assistance, for the entire territory

Hazard Mitigation: for the entire territory







Declaration: Major Disaster – Hawaii

Requested: Mar 30

Incident: COVID-19 Pandemic

Incident Period: Jan 20 and continuing

Includes:

IA: All programs statewide

 PA: Emergency protective measures (Category B), including direct Federal assistance, statewide

Hazard Mitigation: Statewide





IA & PA

Declaration: Major Disaster – West Virginia

Requested: Mar 30

Incident: COVID-19 Pandemic

Incident Period: Jan 20 and continuing

Includes:

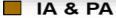
IA: Statewide

 PA: Debris removal and emergency measures (Categories A and B), including direct Federal assistance, statewide

Hazard Mitigation: Statewide







Declaration: Major Disaster – New Hampshire

Requested: Mar 30

Incident: COVID-19 Pandemic

Incident Period: Jan 20 and continuing

Includes:

• IA: Statewide

 PA: Emergency protective measures (Categories B), including direct Federal assistance, statewide

Hazard Mitigation: Statewide





IA & PA

Declaration: Major Disaster – Washington

Requested: Mar 25

Incident: Severe winter storms, straight-line winds, flooding, landslides, and mudslides

Incident Period: Jan 20 to Feb 10

Includes:

PA Only: 9 countiesIA & PA: 6 counties

Hazard Mitigation: Statewide





PA

■ IA & PA

Declaration: Major Disaster – Kentucky

Requested: Mar 26

Incident: Severe storms, flooding, landslides, & mudslides

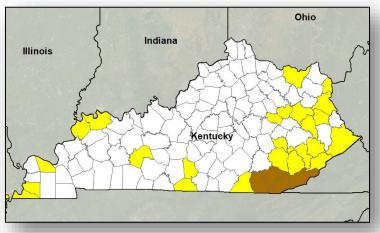
Incident Period: Feb 3-29

Includes:

PA Only: 24 countiesIA & PA: 4 counties

Hazard Mitigation: Statewide





PA

IA & PA

Declaration Requests in Process – 13



State / Tribe / Territory - Incident Description	Туре	IA	PA	НМ	Requested
TX – Severe Storms, Straight-line Winds, and Tornadoes	DR		Х	Х	Jan 13
AR – Severe Storms, Straight-line Winds, and Tornadoes (Appeal)	DR		Х	Х	Feb 20
OR – Severe Storms, Flooding, Landslides, and Mudslides	DR	Х	Х	Х	Mar 9
MS – Severe Storms, Flooding, Landslides, and Mudslides	DR		Х	Х	Mar 17
KY – Severe Storms, Flooding, Landslides, and Mudslides	DR	X	X	X	Mar 26
WA – Severe Winter Storms, Straight-line Winds, Flooding, Landslides, and Mudslides	DR	X	X	X	Mar 25
CNMI - COVID-19 Pandemic	DR	Χ	Х	Х	Mar 23
PA - COVID-19 Pandemic Approved (Mar 30)	DR	X	X	X	Mar 28
RI - COVID-19 Pandemic Approved (Mar 30)	DR	X	X	X	Mar 28
OH - COVID-19 Pandemic	DR	Χ	Х		Mar 28
MT - COVID-19 Pandemic	DR	Χ	Х	Х	Mar 27
ND - COVID-19 Pandemic	DR	Χ	Х	Х	Mar 27
TN - COVID-19 Pandemic Approved (Mar 30)	DR	X	Х	X	Mar 29
USVI – COVID-19 Pandemic Approved (Mar 30)	DR	Χ	Χ	Χ	Mar 27
HI - COVID-19 Pandemic	DR	Χ	Х	Х	Mar 30
WV - COVID-19 Pandemic	DR	Χ	Χ	X	Mar 30
NH - COVID-19 Pandemic	DR	X	X	X	Mar 30

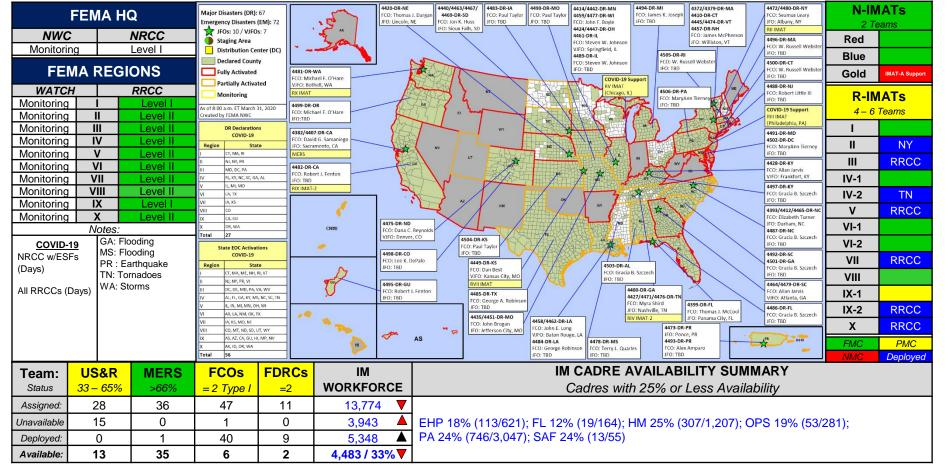
Declaration Amendments



Declaration	Number	Issued	Action
FEMA-4479-DR-TN	1	March 30	Adds 2 counties for PA

FEMA Common Operating Picture

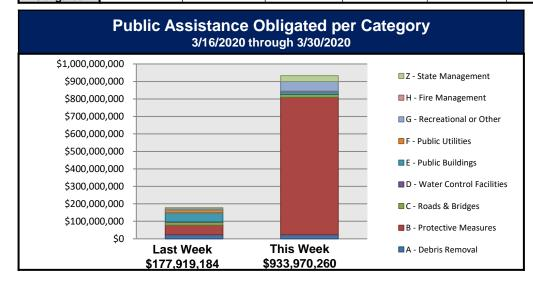




Public Assistance Grant Program



		PA Project Worksheets Obligated in past week, as of 3/30/20 at 1500 EDT								
	Emerger	ncy Work			Permanent '	Work				
PA Category	A - Debris Removal	B - Protective Measures	C - Roads & Bridges	D - Water Control Facilities	E - Public Buildings	F - Public Utilities	G - Recreational or Other	_	Z - State Management	Total
Number Of PWs Obligated	73	106	240	13	57	32	58	0	83	662
Federal Share Obligated	\$23,874,981	\$785,164,265	\$16,517,335	\$572,276	\$14,876,905	\$3,530,560	\$55,530,479	\$0	\$33,903,459	\$933,970,260

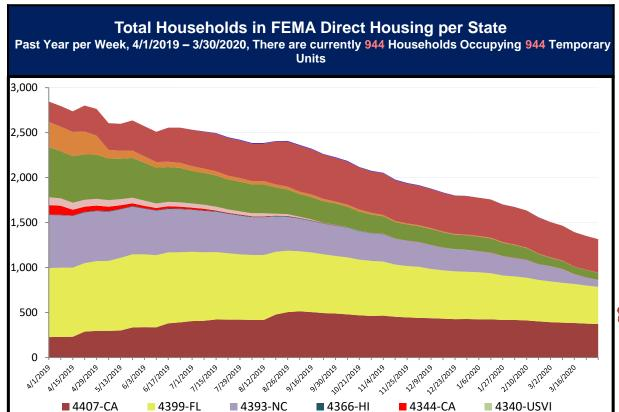


This weeks PA Highlights

- In 4482 CA
 - \$501 Million obligated for Category B –
 Protective Measures
- In 4485 TX
 - \$237 Million obligated for Category B –
 Protective Measures
- In 4339 PR
 - \$53 Million obligated for Category G –
 Recreational or Other

Direct Housing





	AND SEC						
DR	IA Declaration Date	Program End Date	Current # of Households in Direct Housing				
			(Weekly Change)				
4421-IA	3/23/2019	9/23/2020	1 (0)				
4407-CA	11/12/2018	5/12/2020	372 (-4)				
4399-FL	10/11/2018	4/11/2020	413 (-10)				
4393-NC	9/14/2018	3/14/2020	73 (-17)				
4344-CA	10/10/2017	7/10/2019	1 (0)				
4339-PR	9/20/2017	9/20/2019	1 (0)				
4332-TX	8/25/2017	8/25/2019	81 (0)				
4277-LA	8/14/2016	4/30/2019	2 (0)				

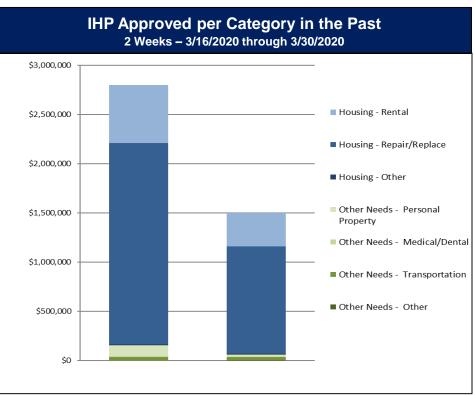


States with Currently Occupied Units

Individual Assistance Activity



	Individuals and Ho	useholds Prog	ram Activity As C	of: 3/30/20	_		
		In Pas	t 7 Days	Cumulative			
		Applicants Approved	Amount Approved	Applicants Approved	Amount Approved		
	4473-PR Declared	d 01-16-2020	End Of Reg Per	iod 04-15-2020)		
	Housing Assistance	303	\$1,155,030.41	9,126	\$27,571,608.02		
Open	Other Needs Assistance	13	\$7,810.93	3,505	\$1,610,268.62		
Registration Period	Total IHP	\$1,16	2,841.34	\$29,18	1,876.64		
renou	Average IHP			\$2,704			
				HA	ONA		
	Total Max Grants			133	0		
	4476-TN Declared	d 03-05-2020	End Of Reg Per	iod 05-04-2020)		
	Housing Assistance	23	\$67,686.42	396	\$968,159.24		
	Other Needs Assistance	17	\$41,778.73	139	\$345,513.20		
Open Registration	Total IHP	\$109	,465.15	\$1,313,672.44			
Period	Average IHP			\$3	,062		
				HA	ONA		
	Total Max Grants			3	0		
	11 Declarations IHP Program Registra		n - Closed				
Other IHP Active	Housing Assistance	62	\$218,669.28				
Active	Other Needs Assistance	12	\$11,643.15				
	Total IHP	\$230,312.43					
	Total IHP Approved in Past Week	\$1,50	2,618.92				





FEMA's mission is helping people before, during, and after disasters.