# FEMA National Watch Center Daily Operations Briefing Friday, February 16, 2024 8:30 a.m. ET

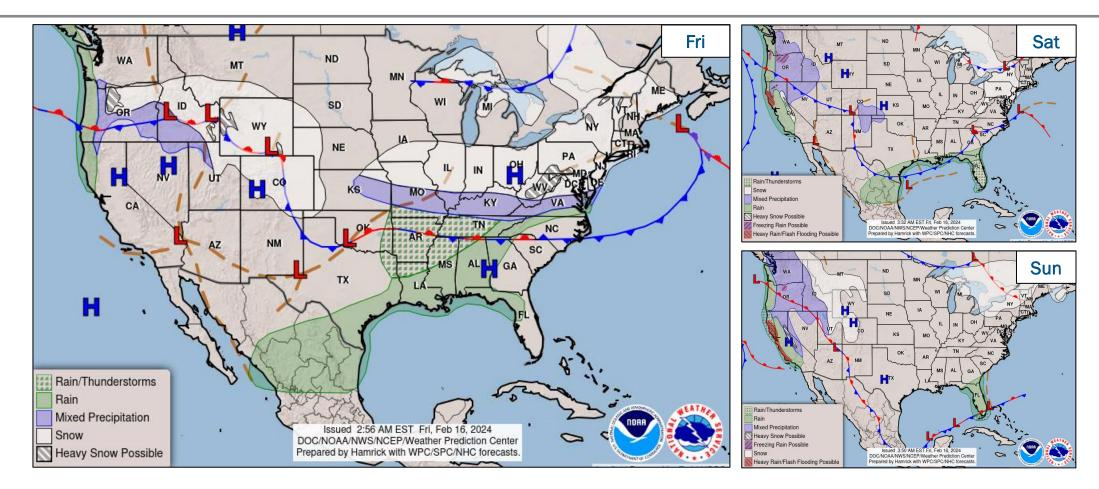


## **National Current Ops / Monitoring**

<ul> <li>New Significant Incidents / Ongoing Ops</li> <li>No new significant incidents / operations</li> </ul>	<ul> <li>Hazard Monitoring</li> <li>Heavy Snow – Portions of the Pacific Northwest, Northern Rockies to Central Plains, Great Lakes to Northeast, and Central Appalachians</li> </ul>
<ul> <li>Disaster Declaration Activity</li> <li>No new declaration activity</li> </ul>	<ul> <li>Event Monitoring</li> <li>No new significant events</li> </ul>

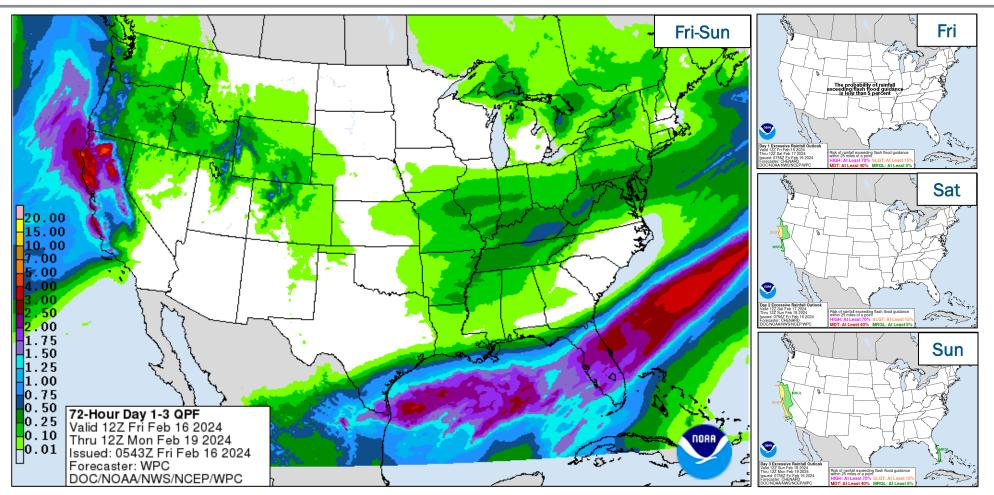


### **National Weather Forecast**





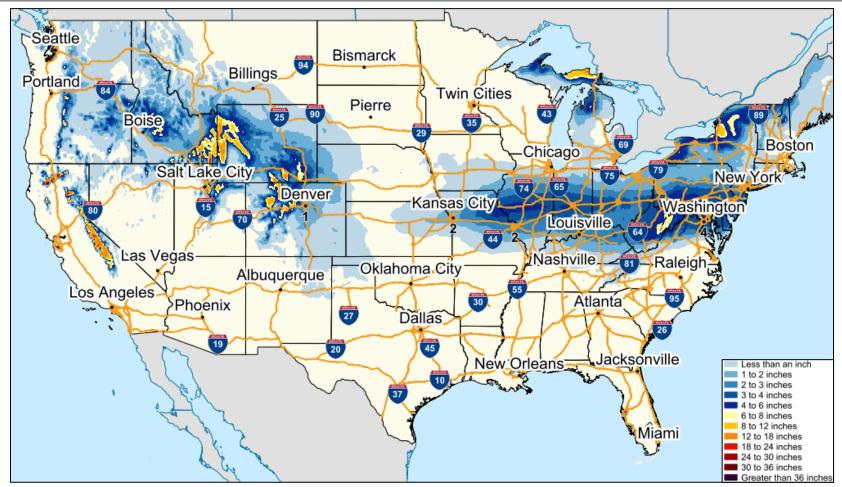
### **Precipitation & Excessive Rainfall**





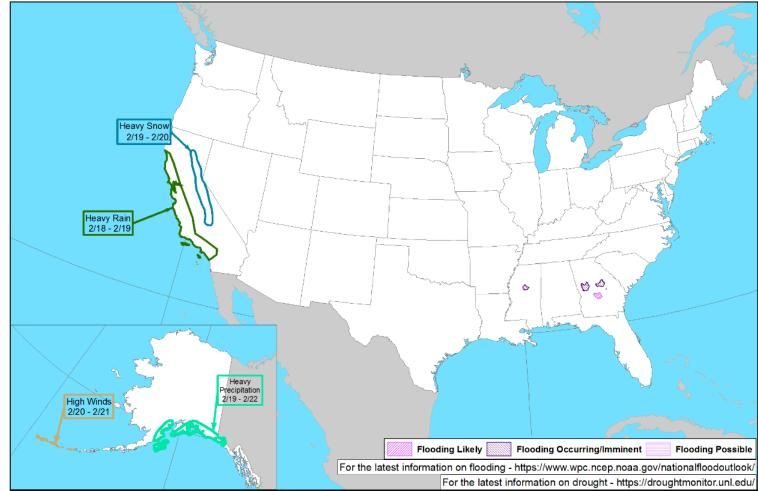


### **Snowfall Forecast**





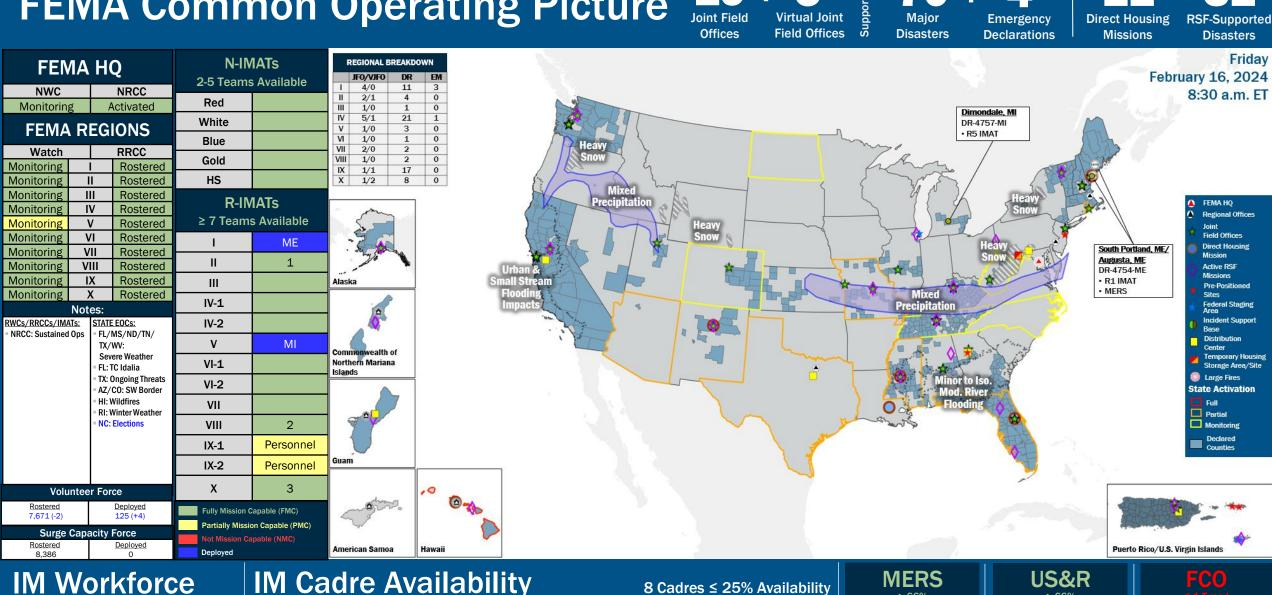
### Hazards Outlook – Feb 18-22





**National Watch Center** 

### **FEMA Common Operating Picture**



#### 13,815 (+5) Assigned 4,183 (+9) Unavailable 5,371 (+6) Deployed

31% / 4,261 (-10) Available

### (33/136)

8 Cadres ≤ 25% Availability

36 A

0 Un

1 (-1

35

19

Joint Field

Virtual Joint

Major

Emergency

Environmental Planning and Historic Preservation: 18% (145/807); Field Leadership: 18% (27/146); Hazard Mitigation: 24% (301/1,231); Operations: 19% (64/332); Public Assistance: 17% (374/2,193); Planning: 15% (70/465); Safety: 15% (13/84); Security: 24%

MERS	US&R	FCO
> 66%	> 66%	≤ 1 Type I
ssigned	28 Assigned	50 Assigned
available	1 Unavailable	6 (+1) Unavailable
) Deployed	0 Deployed	38 (22 (-1) FCOR) Deployed
(+1) Available	27 Available	6 (-1) Available

**Direct Housing** 

**RSF-Supported** 

### **Joint Preliminary Damage Assessments**

Region	State / Location	Incident	IA	Number o	f Counties	Chart End	
			PA	Requested	Complete	Start – End	
	NH	Flooding	IA	10	0	TBD – TBD	
		Jan 9 and continuing	PA	10	0	2/27 – TBD	
		Flooding	IA	0	0	N/A	
	MA	Jan 10-13	PA	4	0	2/16 - TBD	
ME I VT		Flooding Jan 10-13	IA	8	7	1/29 - TBD	
	WIE		PA	8	0	1/23 - TBD	
	Winter Storm	IA	0	0	N/A		
	VI	Dec 18-19	PA	5	0	2/12 - TBD	
	RI Flooding Dec 17-19 Flooding Jan 9-13	Flooding	IA	3	0	2/15 - TBD	
		PA	2	0	1/29 - TBD		
		-	IA	3	0	2/15 – TBD	
			PA	2 (+2)	0	TBD - TBD	



### **Joint Preliminary Damage Assessments**

Bogion State /	State /	Incident	IA	Number o	Otout Find		
Region	Location	Incident	PA	Requested	Complete	Start – End	
VI		Severe Winter Weather	IA	0	0	N/A	
VI	VI CNO* Jan 12-16	Jan 12-16	PA	1	0	TBD – TBD	
	<u></u>	Atmospheric Rivers	IA	6	0	2/13 - TBD	
	IX CA Jan 31–Feb 7	PA	15	0	2/13 - TBD		
X OR Winter Storms Jan 12-20	IA	0	0	N/A			
	Jan 12-20	PA	11	0	2/12 - TBD		

\*Choctaw Nation of Oklahoma



### **Declaration Requests in Process – 11**

State / Tribe / Territory – Incident Description	Туре	IA	PA	НМ	Requested
OH – Train Derailment	DR	Х	Х	Х	Jul 3
WA – Wildfires	DR	Х	Х	Х	Oct 4
KY – Severe Storms, Tornadoes, Straight-Line Winds, and Flooding (Appeal)	DR	Х			Oct 23
AK – Severe Storms, Flooding, and Landslides	DR	Х	Х	Х	Jan 8
PA – Severe Storms and Flooding (Appeal)	DR		Х		Jan 20
AK – Permafrost Degradation	DR		Х	Х	Jan 24
ND – Severe Winter Storm and Straight-Line Winds	DR		Х	Х	Jan 26
SC – Severe Storm and Tornadoes	DR	Х			Feb 2
FL – Severe Storm, Straight-Line Winds, and Tornadoes	DR	Х	Х	Х	Feb 5
CA – Severe Storm and Flooding	DR	Х			Feb 7
IA – Severe Winter Storms and Snowstorm	DR		Х	Х	Feb 13





### Helping people before, during, and after disasters.



Scan to subscribe to this briefing.