# FEMA National Watch Center Daily Operations Briefing Saturday, February 3, 2024 8:30 a.m. ET

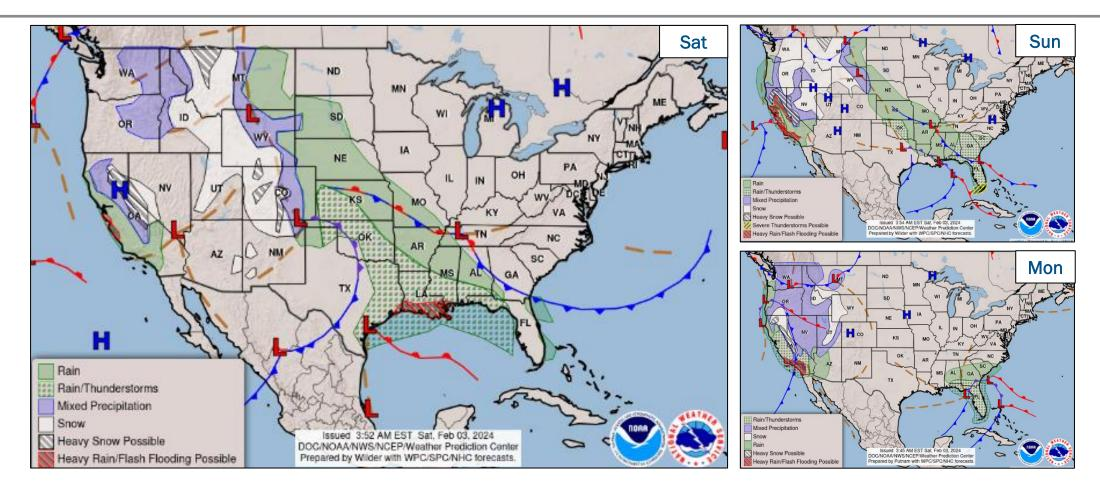


# **National Current Ops / Monitoring**

<ul> <li>New Significant Incidents / Ongoing Ops</li> <li>No new significant incidents / operations</li> </ul>	<ul> <li>Hazard Monitoring</li> <li>Heavy Rain/Flash Flooding – California, Southern Plains to Southeast</li> <li>Heavy Snow – California to Central Great Basin, Central Rockies/Plains</li> </ul>
<ul> <li>Disaster Declaration Activity</li> <li>Request: Major Disaster Declaration – South Carolina</li> </ul>	<ul> <li>Event Monitoring</li> <li>No new significant events</li> </ul>

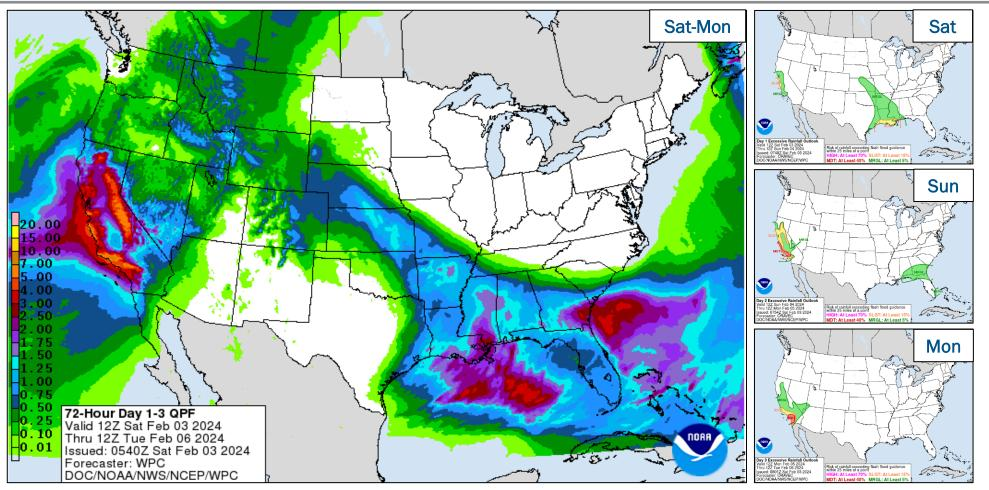


#### **National Weather Forecast**



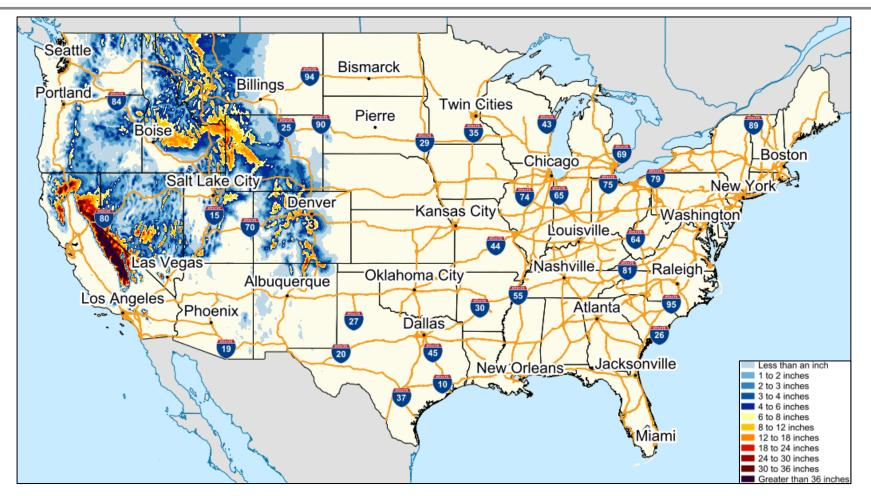


### **Precipitation & Excessive Rainfall**



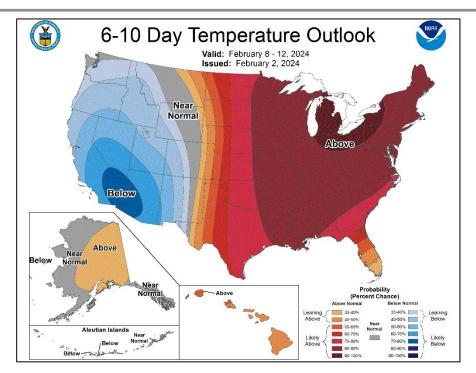


# **Snowfall Forecast**

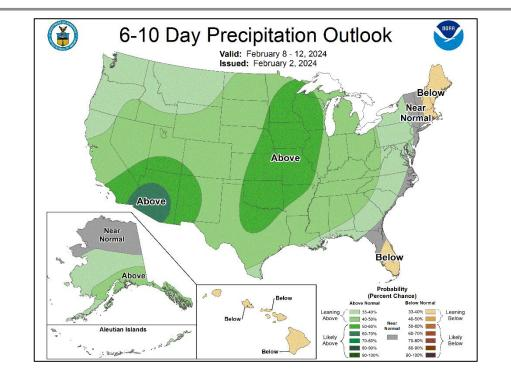




### Long Range Outlooks – Feb 8-12



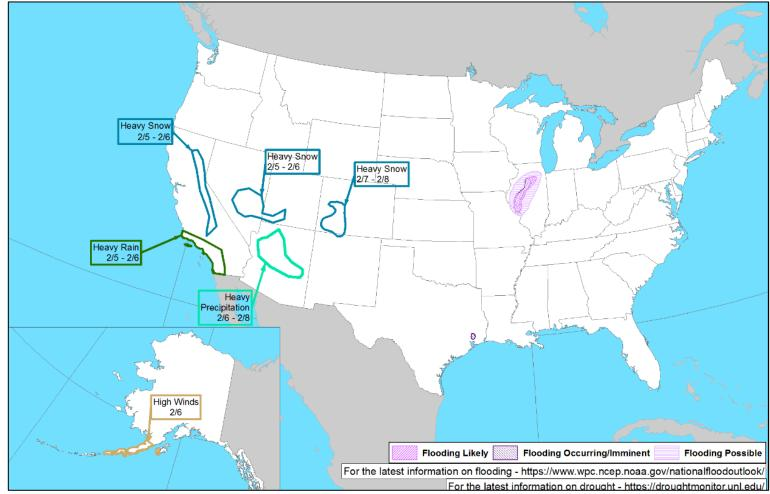
6-10 Day Temperature Probability



6-10 Day Precipitation Probability



#### Hazards Outlook – Feb 5-9



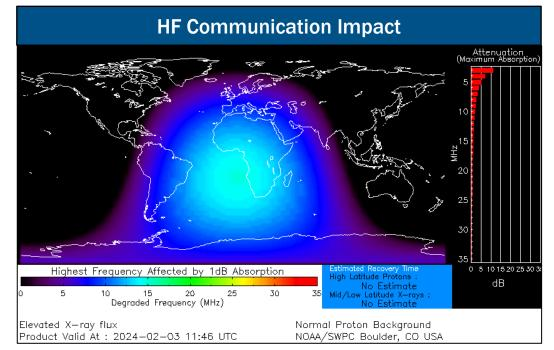



**National Watch Center** 

# **Space Weather Outlook**

Minor	Space Weather Activity	Geomagnetic Storms	Solar Radiation	Radio Blackouts		
Past 24 Hours	None	None	None	None		
Next 24 Hours	None	None	None	None		
For further information on NOAA Space Weather Scales refer to: http://www.swpc.noaa.gov/noaa-scales-explanation						

For further information on Sunspot Activity refer to: <u>https://www.swpc.noaa.gov/phenomena/sunspotssolar-cycle</u>

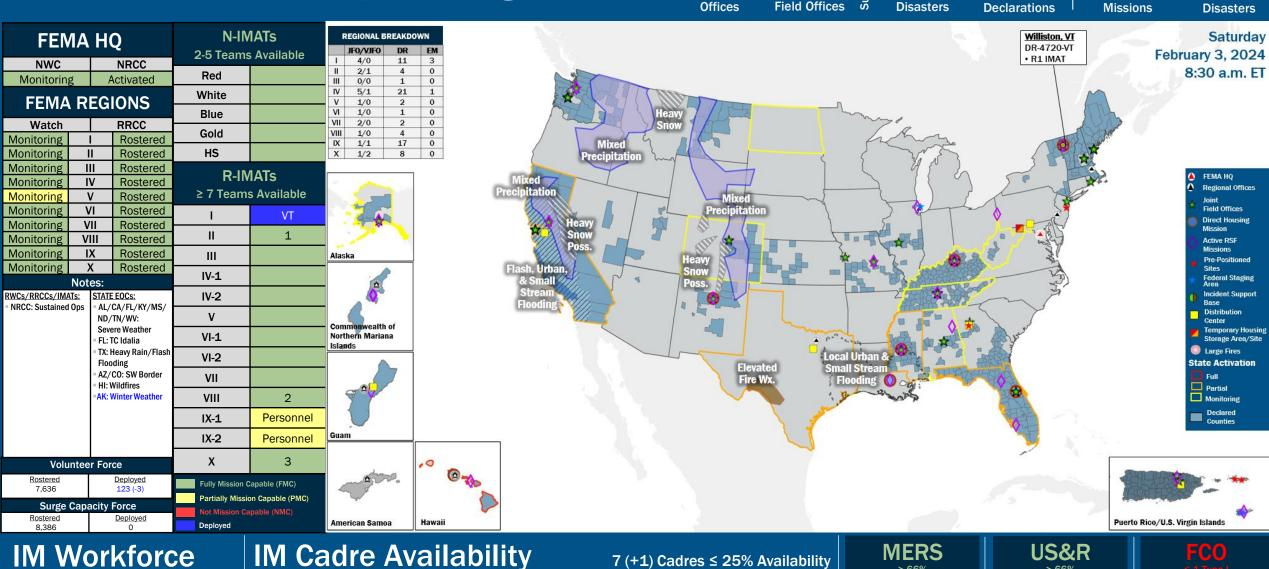








### **FEMA Common Operating Picture**



18+

Joint Field

Supporting

36

0

0

36

Major

Emergency

Virtual Joint

**Field Offices** 

#### 13,733 (+30) Assigned 3,937 (+27) Unavailable

5,345 (+128) Deployed

Environmental Planning and Historic Preservation: 20% (160/807);

MERS	US&R	FCO
> 66%	> 66%	≤ 1 Type I
Assigned Jnavailable	28 Assigned 1 Unavailable	49 Assigned 5 Unavailable
Deployed	0 Deployed	37 (23 FCOR) Deployed
6 Available	27 Available	7 Available

**Direct Housing** 

**RSF-Supported** 

# **Joint Preliminary Damage Assessments**

Region	State /	Incident	IA	Number o		
	Location		PA	Requested	Complete	Start – End
	NH Flooding Dec 17 and continuing	Flooding	IA	0	0	N/A
		PA	10	0	1/2 - TBD	
		Flooding	IA	8	3	1/23 – TBD
ME	Jan 10-13	PA	8	0	1/29 – TBD	
1	VT	Flooding	IA	0	0	N/A
VT	Dec 17-19	PA	11	4	1/2 - TBD	
		RI Flooding Dec 17	IA	0	0	N/A
	RI RI		PA	2	1	1/29 – TBD



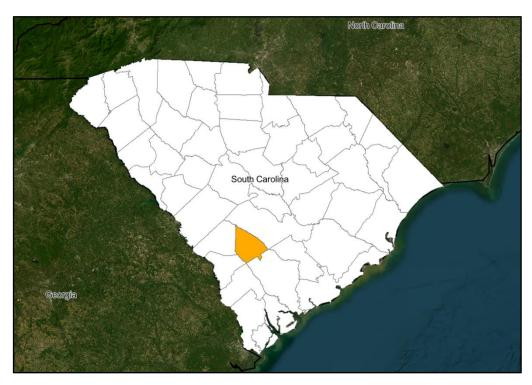
# **Declaration Request – South Carolina**

Declaration Type: Major Disaster Declaration – SC Requested: Feb 2

Incident: Severe storm and tornadoes Incident Period: January 9-10, 2024

**Requested:** 

IA: 1 county





**National Watch Center** 

# **Declaration Requests in Process – 10**

State / Tribe / Territory – Incident Description	Туре	IA	PA	HM	Requested
OH – Train Derailment	DR	Х	Х	Х	Jul 3
WA – Wildfires	DR	Х	Х	Х	Oct 4
MI – Severe Storms, Tornadoes, and Flooding	DR	Х	Х	Х	Oct 18
KY – Severe Storms, Tornadoes, Straight-Line Winds, and Flooding – APPEAL	DR	Х			Oct 23
MA – Severe Storms and Flooding	DR	Х	Х	Х	Dec 11
AK – Severe Storms, Flooding, and Landslides	DR	Х	Х	Х	Jan 8
PA – Severe Storms and Flooding – APPEAL	DR		Х		Jan 20
AK – Permafrost Degradation	DR		Х	Х	Jan 25
ND – Severe Winter Storm and Straight-Line Winds	DR		Х	Х	Jan 26
SC – Severe Storm and Tornadoes	DR	Х			Feb 2





#### Helping people before, during, and after disasters.



Scan to subscribe to this briefing.