

FEMADaily Operations Briefing

Friday, December 20, 2013 8:30 a.m. EST

Disaster Requests & Declarations



Declaration Requests in Process	Requests APPROVED (since last report)	Requests DENIED (since last report)	
1	Date Requested	0	0
TX – DR Severe Storms and Flooding	December 12, 2013		

Disaster Amendments



Amendment	Effective Date	Action Appoints John Long as FCO	
Amendment No. 2 FEMA-4111-DR-NY	December 17, 2013	Appoints John Long as FCO	

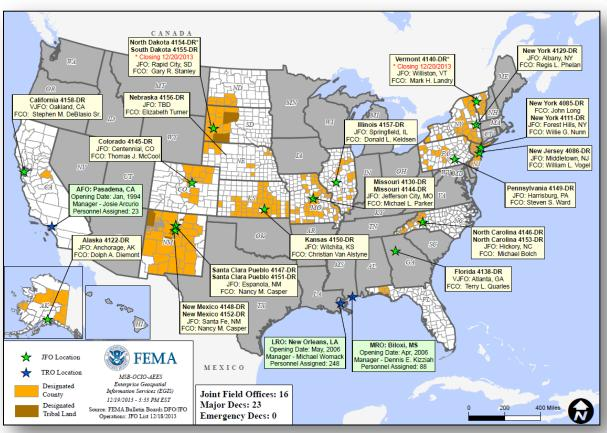
Joint Preliminary Damage Assessments



Region	State /	Event	IA/PA	Number of	Start – End	
Region	Gion Location Event		IA/FA	Requested	Complete	Start - Enu
VI	AR	Winter Weather Dec 5, 2013 and continuing	PA	15	15 (+1)	12/12-12/18
VI	ОК	Winter Weather Dec 5, 2013	PA	4	0	12/19-TBD
X	AK	Severe Storms Nov 5–14, 2013	PA	4	4 (+4)	12/12-12/18

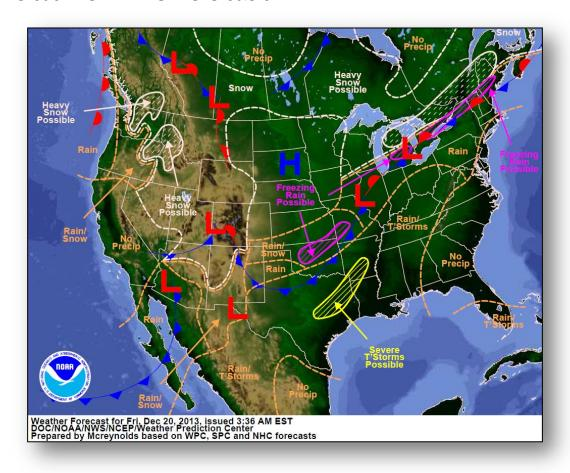
Open Field Offices as of December 20, 2013





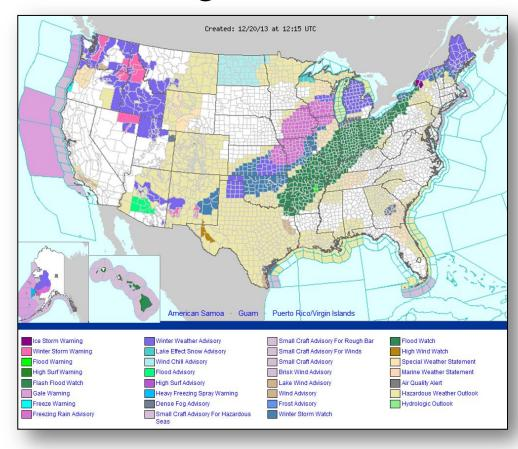
National Weather Forecast





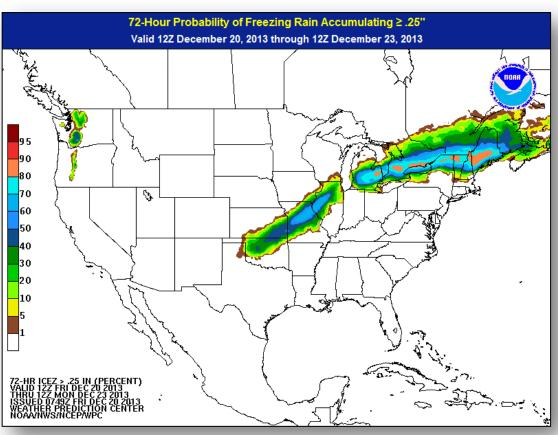
Active Watches/Warnings





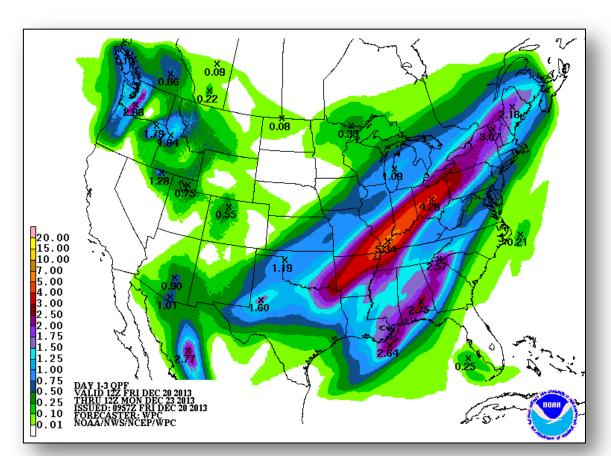
Ice Probabilities (72-hour)

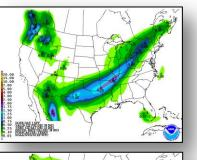




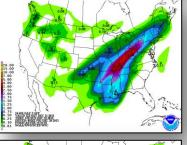
Precipitation Forecast – 3 Day



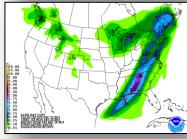




Day 1



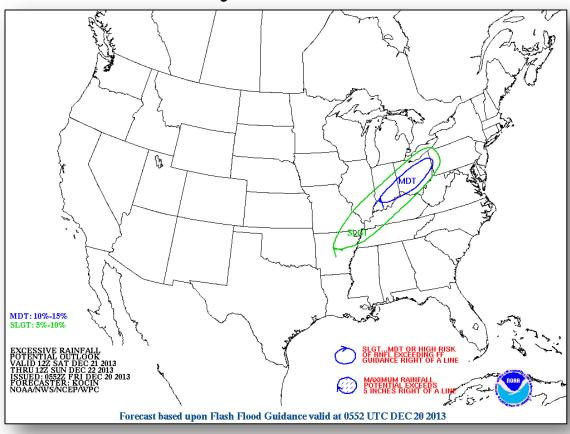
Day 2



Day 3

Excessive Rainfall – Day 2





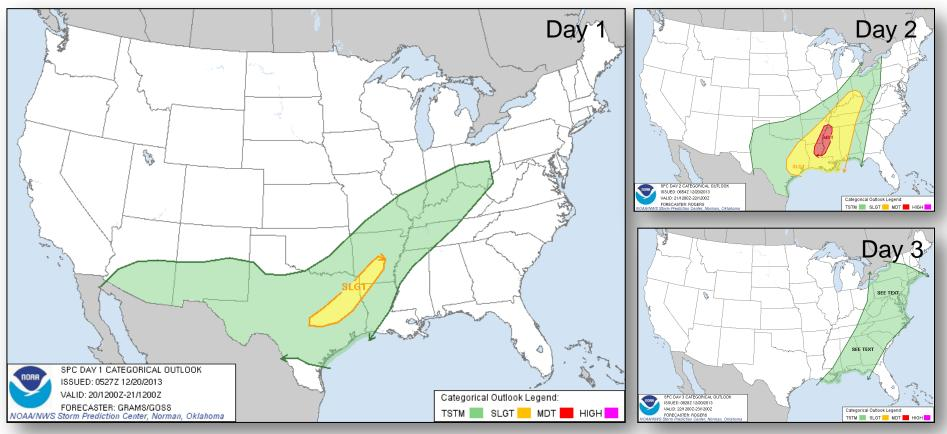
River Forecast – 7 Day





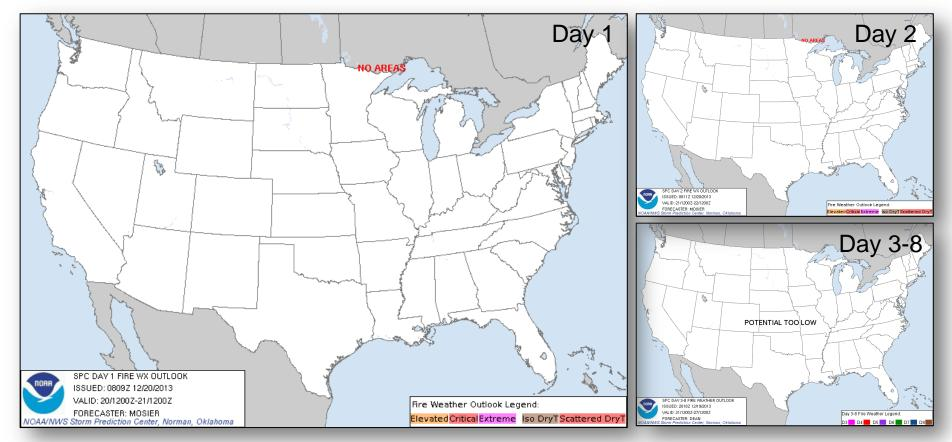
Convective Outlooks Days 1 - 3





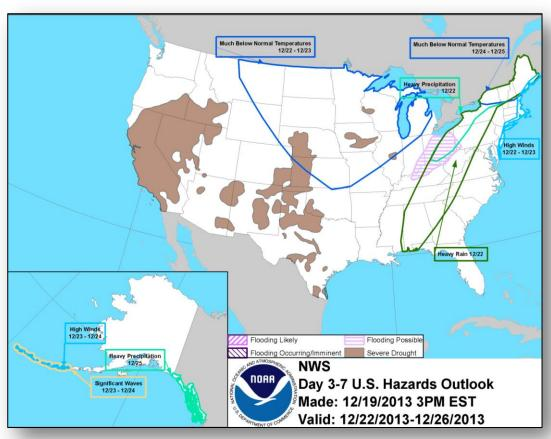
Critical Fire Weather Areas Days 1 - 8





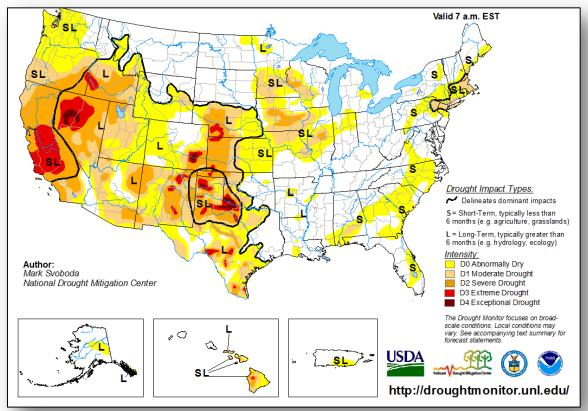
Hazard Outlook: Dec 22 - 26





U.S. Drought Monitor – as of December 17

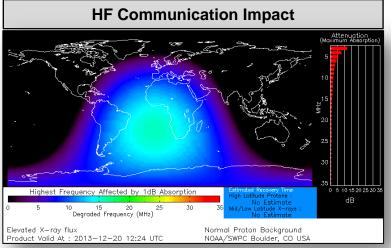





Space Weather



NOAA Scales Activity (Range: 1/minor to 5/extreme)	Past 24 Hours	Current	Next 24 Hours
Space Weather Activity:	Minor	None	None
Geomagnetic Storms	None	None	None
Solar Radiation Storms	None	None	None
Radio Blackouts	R1	None	None





FEMA Readiness – Deployable Teams/Assets



Deployable Teams/Assets															
Resource	Status	Total	Available		Available		Available		Available		Partially Available	Not Available	Deployed/ Activated	Comments	Rating Criterion
FCO		40	12	30%	N/A	2	26	Red due to insufficient Type 1 FCO	OFDC Readiness: FCO Green Yellow Red Type 1 3+ 2 1 1 Type 2 4+ 3 2 2						
FDRC		9	3	33%	0	0	6		Type 3 4 3 2 <u>FDRC</u> 3 2 1						
US&R		28	26	92%	2	0	0	NV-TF1 (Yellow/Conditional) NM-TF1 (Yellow/Conditional)	Green = Available/FMC Yellow = Available/PMC Red = Out-of-Service Blue = Assigned/Deployed						
National IMAT		3	3	100%	0	0	0		Green: 3 avail Yellow: 1 avail Red: 0 avail Individual N-IMAT red if 50% of Section Chiefs and/or Team Leader is unavailable for deployment.						
Regional IMAT		13	6	46%	0	1	6	Deployed team locations: PA, NC, NM, SD, CO and CA Region VII (KS) reconstituting	Green: > 6 avail Yellow: 4 - 6 teams available Red: > 8 teams deployed/unavailable R-IMAT also red if TL Ops/Log Chief is unavailable and has no qualified replacement.						
MCOV		55	51	90%	0	2	2	• 2 in CO	Green = Available/FMC Yellow = Available/PMC Red = Out-of-Service Blue = Assigned/Deployed						

FEMA Readiness – National/Regional Teams



	National/Regional Teams								
Resource	Status	Total	Available		Partially Available	Not Available	Deployed/ Activated	Comments	Rating Criterion
NWC		5	5	100%	0	0	Steady State		
NRCC		0	379	96%	0	0	Not Activated	NRCC# represents FEMA personnel on Roster	Green = FMC Yellow = PMC
HLT		1	1	100%	0	0	Not Activated		• Red = NMC
DEST							Not Activated		
RRCCs		10	10	100%	0	0	Not Activated		
RWCs/MOCs		10	10	100%	0	0	24/7	Region VII RWC at Enhanced Watch	



FEMA's mission is to support our citizens and first responders to ensure that as a nation we work together to build, sustain, and improve our capability to prepare for, protect against, respond to, recover from, and mitigate all hazards.