

FEMADaily Operations Briefing

Sunday, December 15, 2013 8:30 a.m. EST

Disaster Requests & Declarations



| Declaration Requests in Process | Requests APPROVED (since last report) | Requests DENIED (since last report) | |
|--|---------------------------------------|-------------------------------------|-----------------------------|
| 1 | Date Requested | 1 | 1 |
| Rosebud Sioux Tribe – DR (Appeal) Severe Storms, Straight-line Winds, and Flooding | October 29, 2013 | | Denied December 13, 2013 |
| CA – DR (Appeal) Rim Fire | December 2, 2013 | Declared December 13, 2013 | |
| TX – DR Severe Storms and Flooding | December 12, 2013 | | |

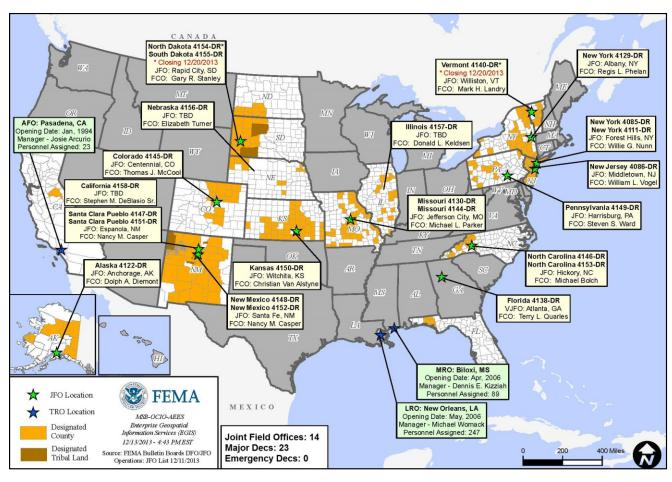
Disaster Amendments



| Amendment | Effective Date | Action | | | |
|-------------------------------------|-------------------|---------------------------------|--|--|--|
| Amendment No. 5 to FEMA-3354-EM-NJ | December 13, 2013 | Changes FCO to William L. Vogel | | | |
| Amendment No. 10 to FEMA-4086-DR-NJ | December 13, 2013 | Changes FCO to William L. Vogel | | | |

Open Field Offices as of December 15, 2013





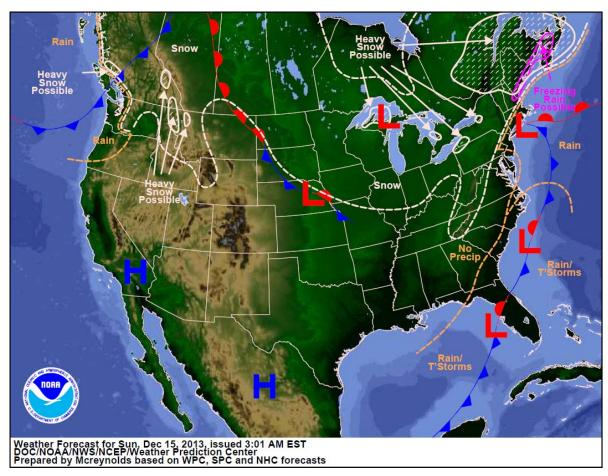
Joint Preliminary Damage Assessments



| Region | State / | Event | IA/PA | Number of | Start – End | |
|----------|---------|--|-------|-----------|-------------|-------------|
| Location | | Event | IAIFA | Requested | Complete | Start – Enu |
| V | IN | Severe Storm / Tornadoes Nov 17–18, 2013 | IA | 6 | 0 | 12/16 -TBD |
| VI | AR | Winter Weather Dec 5, 2013 and continuing | PA | 13 | 6 | 12/12-TBD |
| VI | NM | Winter Storm Dec 5, 2013 and continuing | PA | 12 | 5 | 12/12-TBD |
| Х | AK | Severe Storms Nov 5–14, 2013 | PA | 4 | 0 | 12/12-12/18 |

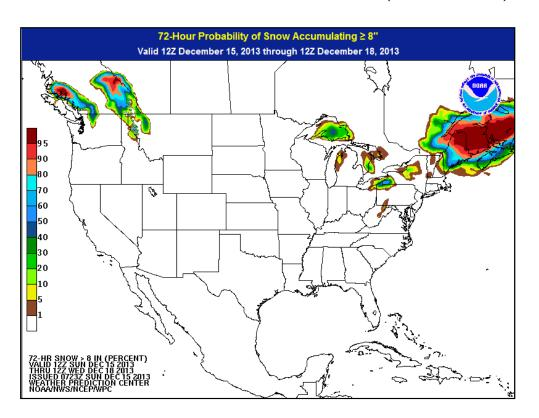
National Weather Forecast

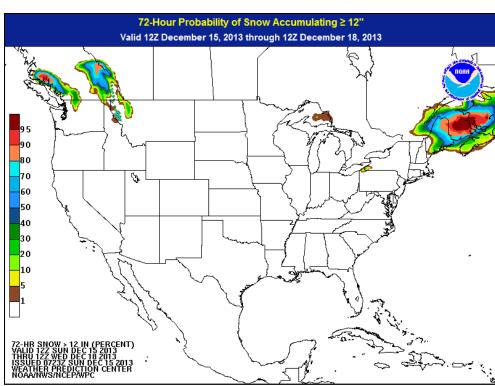




Snow Probabilities (72-hour)

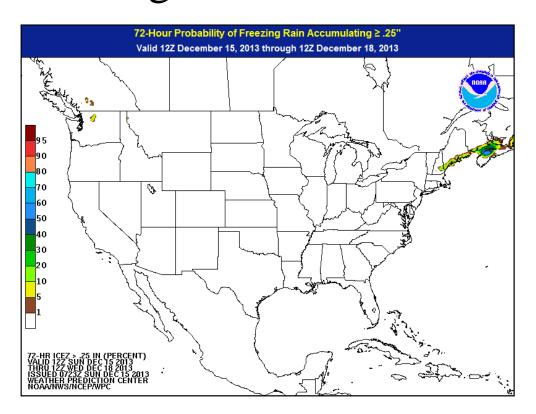


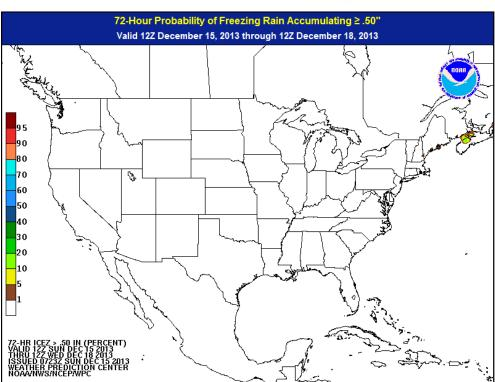




Freezing Rain Probabilities (72-hour)

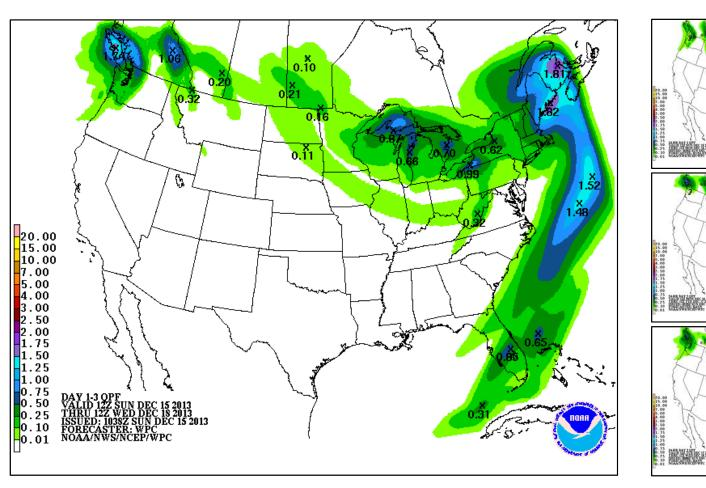


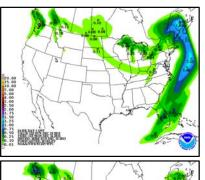




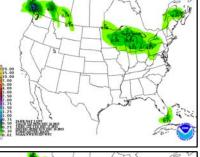
Precipitation Forecast – 3 Day







Day 1



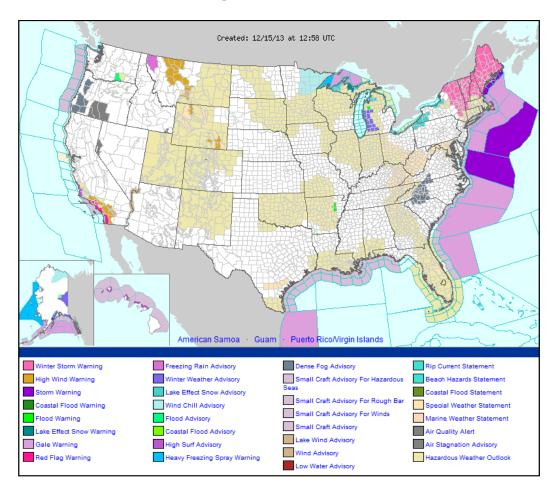
Day 2



Day 3

Active Watches/Warnings





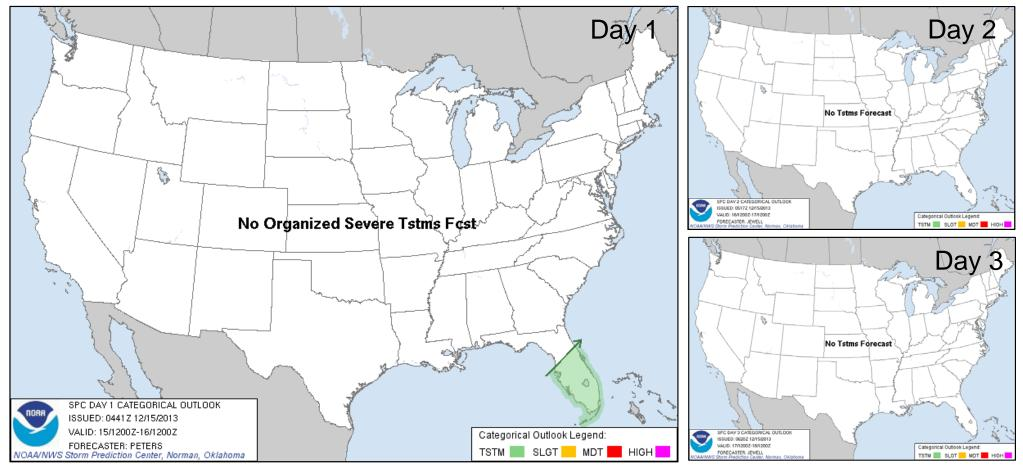
River Forecast – 7 Day





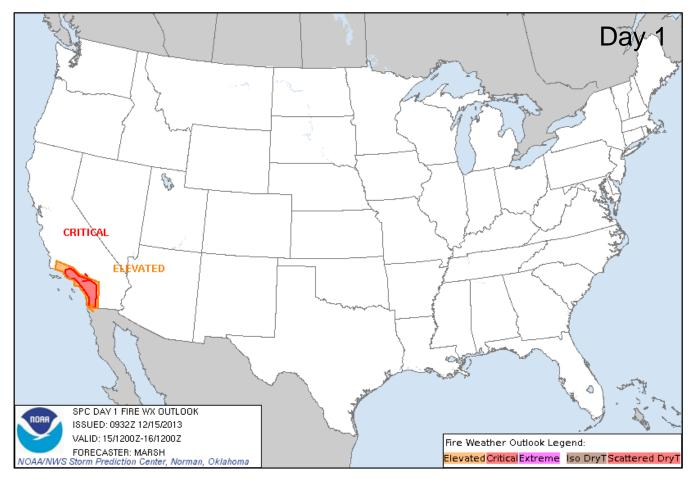
Convective Outlooks Days 1 – 3

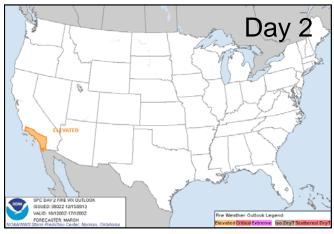


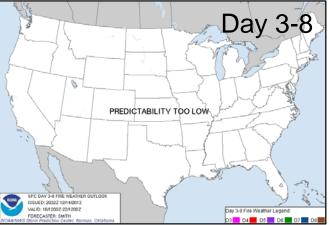


Critical Fire Weather Areas Days 1 – 8



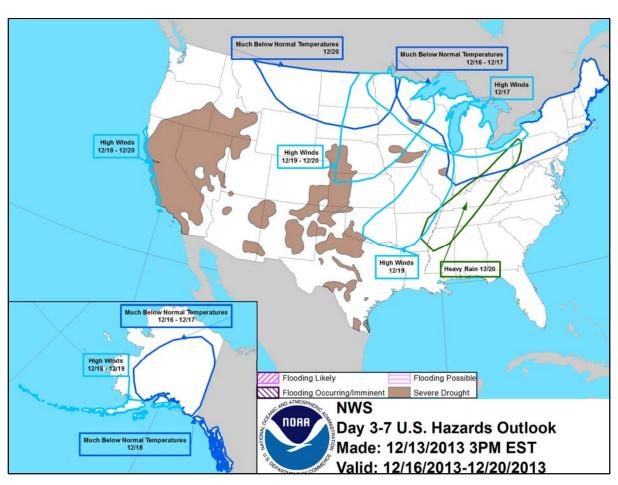






Hazard Outlook: Dec 16 - 20




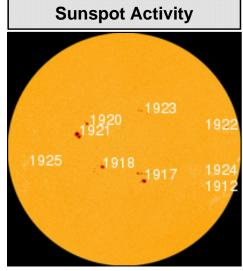


Space Weather



| NOAA Scales Activity (Range: 1/minor to 5/extreme) | Past 24 Hours | Current | Next 24 Hours |
|--|------------------|---------|------------------|
| Space Weather Activity: | None | None | None |
| Geomagnetic Storms | None | None | None |
| Solar Radiation Storms | None | None | None |
| Radio Blackouts | None | None | None |





FEMA Readiness – Teams/Assets (1 of 2)



| Deployable Teams/Assets | | | | | | | | | | | | | | | | | | | |
|-------------------------|--------|-------|-----------|------|-----------|---|-----------|---|--|--|-----------|--|-----------|--|------------------------|------------------|------------------------|----------|------------------|
| Resource | Status | Total | Available | | Available | | Available | | Available | | Available | | Available | | Partially Available | Not Available | Deployed/ Activated | Comments | Rating Criterion |
| FCO | | 40 | 10 | 25% | N/A | 2 | 28 | Red due to insufficient Type 1 FCO | OFDC Readiness: <u>FCO Green Yellow Red</u> Type 1 3+ 2 1 Type 2 4+ 3 2 Type 3 4 3 2 | | | | | | | | | | |
| FDRC | | 9 | 3 | 33% | 0 | 0 | 6 | | Type 3 4 3 2 <u>FDRC</u> 3 2 1 | | | | | | | | | | |
| US&R | | 28 | 26 | 92% | 2 | 0 | 0 | NV-TF1 (Yellow/Conditional) NM-TF1 (Yellow/Conditional) | Green = Available/FMC Yellow = Available/PMC Red = Out-of-Service Blue = Assigned/Deployed | | | | | | | | | | |
| National IMAT | | 3 | 3 | 100% | 0 | 0 | 0 | | Green: 3 avail Yellow: 1 avail Red: 0 avail Individual N-IMAT red if 50% of Section Chiefs and/or Team Leader is unavailable for deployment. | | | | | | | | | | |
| Regional IMAT | | 13 | 5 | 38% | 0 | 1 | 7 | Deployed team locations: PA, NC, IL, NM, KS, SD, CO | Green: > 6 avail Yellow: 4 -6 teams available Red: > 8 teams deployed/unavailable R-IMAT also red if TL Ops/Log Chief is unavailable and has no qualified replacement. | | | | | | | | | | |
| MCOV | | 55 | 50 | 90% | 0 | 2 | 3 | • 2 in CO; 1 in OK | Green = Available/FMC Yellow = Available/PMC Red = Out-of-Service Blue = Assigned/Deployed | | | | | | | | | | |

FEMA Readiness – Teams/Assets (2of 2)



| National/Regional Teams | | | | | | | | | |
|-------------------------|--------|-------|-----------|------|------------------------|------------------|------------------------|---|--|
| Resource | Status | Total | Available | | Partially Available | Not Available | Deployed/ Activated | Comments | Rating Criterion |
| NWC | | 5 | 5 | 100% | 0 | 0 | Steady State | | |
| NRCC | | 0 | 136 | 100% | 0 | 0 | Not Activated | NRCC# represents FEMA personnel on Roster | Green = FMCYellow = PMC |
| HLT | | 1 | 1 | 100% | 0 | 0 | Not Activated | | • Red = NMC |
| DEST | | | | | | | Not Activated | | |
| RRCCs | | 10 | 10 | 100% | 0 | 0 | Not Activated | | |
| RWCs/MOCs | | 10 | 10 | 100% | 0 | 0 | 24/7 | | |



FEMA's mission is to support our citizens and first responders to ensure that as a nation we work together to build, sustain, and improve our capability to prepare for, protect against, respond to, recover from, and mitigate all hazards.